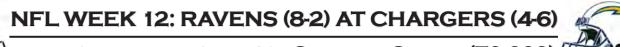


BALTIMORE RAVENS PRESS RELEASE

UNDER ARMOUR PERFORMANCE CENTER | 1 WINNING DRIVE | OWINGS MILLS, MD 21117 | PH: 410-701-4000



Nov. 25, 2012 • 4:05 p.m. ET • QUALCOMM STADIUM (70,000)

JUST THE FACTS

• Life on the road continues for the Baltimore Ravens when they play at the San Diego Chargers this Sunday, Nov. 25. Game time at Qualcomm Stadium is 4:05 p.m. ET. This will be the Ravens' second straight on the road and fourth in their last five away from home (fifth in the last seven). The Ravens, winners of three in a row, are 8-2, while the Chargers are 4-6 and have lost five of their last six.

• For the third year in a row, the Ravens beat the Steelers at Heinz Field, winning 13-10 last Sunday night. The Steelers jumped to a 7-0 lead 43 seconds into the game when QB Byron Leftwich scrambled 31 yards for his team's only touchdown. But, Baltimore bounced right back to take a 10-3 first-guarter lead on K Justin Tucker's 26-yard field goal and WR/RS Jacoby Jones' spectacular 63-yard punt return. Tucker extended the lead to 13-7 in the third quarter with his 39-yard FG into the open end of Heinz. Four minutes later, still in the third, Steelers K Shaun Suisham scored the game's final points with a 22yard FG. Earlier in the day, San Diego lost, 30-23, at Denver.

• Baltimore, which has won 12-consecutive games in the AFC North, is in first place in the divisional race, two games ahead of the 6-4 Steelers. The Bengals are in third at 5-5, while the Browns are 2-8.

• After the cross-country Thanksgiving weekend trip to California, the Ravens come home on Dec. 2 to play the Steelers for the second time in three weeks. On Dec. 9, Baltimore will take buses to play at the Redskins before playing back-to-back games at M&T Bank Stadium against the Broncos (12/16) and Giants (12/23).

MEDIA/PRACTICE SCHEDULE

Wed.	Nov. 21 1:45 p.m. Coach Harbaugh/Key Players at Podium
	1:45 p.m. Open Locker Room
	3 p.m. Practice/Media Viewing
Thurs.	Nov. 22 10:55 a.m. Practice/Media Viewing
	12:35 p.m. Coordinators if Needed/Open Locker Room
Fri.	Nov. 23 2 p.m. Practice/Media Viewing
	3:10 p.m. Coach Harbaugh/Open Locker Room
	(Travel to San Diego Late Afternoon)

WEDNESDAY CONFERENCE CALLS

Ravens: John Harbaugh at 2 p.m.; LB Terrell Suggs at 2:30 p.m. Chargers: LB Jarret Johnson at 2:45 p.m.; Norv Turner at 3 p.m.

GAME'S BROADCAST CREWS

Local Radio: WBAL Radio (1090 Al - Gerry Sandusky (play-by-play) - Stan White (analyst)	M) / 98 Rock (97.9 FM) - Qadry Ismail (analyst)
National Radio: Dial Global Sports - Kevin Kugler (play-by-play)	s - Mark Malone (analyst)
TV: CBS / WJZ (Ch. 13) - Ian Eagle (play-by-play) - Bob Mansbach (producer)	- Dan Fouts (analyst) - Suzanne Smith (director)


HARBS SAYS

"We're a work in progress, and we think we can improve each week. That's what we do, and we keep that focus. What can we do today to make the Ravens better than the day before? What can each player and every coach do to make that happen? We're driven that way. ... Yes, our defense is in transition, even more so than we thought at the beginning of the season because of the injuries. We're adjusting. Dean [Pees] is pushing different buttons. Our front is playing better. The linebackers are improving. Our corners get better with all the playing time they are now getting. It's all a work in progress."

INJURY REPORT

Three starters did not play in Pittsburgh Sunday night: DE Pernell McPhee (thigh), CB Jimmy Smith (groin) and G Bobbie Williams (ankle). NT Terrence Cody (arm) also missed the game. TE Dennis Pitta (concussion) and CB Chris Johnson (hamstring) left the contest and did not return. Starting defenders ILB Ray Lewis (triceps) and CB Lardarius Webb (knee) are on Injured Reserve. Lewis is designated for return. Others on the IR list are: RB Damien Berry (neck/shoulder), LB Ricky Brown (head), S Emanuel Cook (leg), OLB Michael McAdoo (Achilles), DT Ryan McBean (ankle), RB Bobby Rainey (knee), WR Tommy Streeter (foot) and S Christian Thompson (knee). WR/RS David Reed (knee) is on the PUP list.

NOTE THE QUOTE



TERRELL SUGGS ON COMING BACK "I wanted to be back for the championship rounds. Those are the months of November and December. You have to win those rounds, these months, to get to the playoffs. I feel like I'm getting better every week and so is our defense. It's funny, we're 8-2, and we're angry because we know we can play better. We're going into games p---ed off."

WHAT'S GOING ON?

RON JAWORSKI SAYS FLACCO THROWS BEST DEEP BALL On ESPN's "Countdown to Kickoff" show last Sunday, former Eagles QB Ron Jaworski did a feature on QB Joe Flacco's deep-throwing ability. "Jaws" said, "Joe is the best deep-ball thrower in the NFL." High compliment. The Ravens are consistently hitting on "explosive" deep balls this year. Here are the NFL's most successful downfield passing teams entering Week 12 of the season:

MOST PASS COMPLETIONS OF 25+ YARDS (2012 Season)

<u>Rk.</u> 1.	Team Baltimore Ravens	<u>25+ Comp.</u> 27
	Denver Broncos	27
3.	New Orleans Saints	25
	Oakland Raiders	25

Kevin Byrne - Senior V.P. Public/Community Relations 🔳 Chad Steele - Director of Media Relations 🔳 Patrick Gleason - Public/Media Relations Manager Tom Valente - PR Coordinator 🔳 Karen McGee - Media Services Coordinator 🔳 Marisol Renner - Publications/PR Specialist 🔳 Billy Jones - PR Intern 🔳 Allie LeClair - PR Intern

2012 TEAM INFORMATION

SCHEDULE/RESULTS

Date		Opponent		Tim	e/Result
Mon.	Sept. 10	Cincinnati Ben	gals	W	44-13
Sun.	Sept. 16	at Philadelphia	Eagles	L	23-24
Sun.	Sept. 23	New England P	atriots	W	31-30
Thurs.	Sept. 27	Cleveland Brow	vns	W	23-16
Sun.	Oct. 7	at Kansas City	Chiefs	W	9-6
Sun.	Oct. 14	Dallas Cowboy	S	W	31-29
Sun.	Oct. 21	at Houston Tex	ans	L	13-43
Sun.	Nov. 4	at Cleveland B	rowns	W	25-15
Sun.	Nov. 11	Oakland Raide	rs	W	55-20
Sun.	Nov. 18	at Pittsburgh S	teelers	W	13-10
Sun.	Nov. 25	at San Diego C	hargers	4:05	5 p.m.
Sun.	Dec. 2	Pittsburgh Stee	elers	4:25	5 p.m.
Sun.	Dec. 9*	at Washington	Redskins	1:00) p.m.
Sun.	Dec. 16*	Denver Bronco	S	1:00) p.m.
Sun.	Dec. 23*	New York Gian	ts	1:00) p.m.
Sun.	Dec. 30*	at Cincinnati B	engals	1:00) p.m.
	All	Times Eastern	*Flexible Schee	duling	

SPOTLIGHT: JACOBY JONES



Pos: WR/RS Ht: 6-2 Wt: 220 Exp. (NFL/Ravens): 6/1 College: Lane Hometown: New Orleans, LA

What does it mean to you to be the only player in NFL history to return two kickoffs for 105-or-more yards? "I really haven't thought about it. I have so many great returners in front of me that have 15 or so returns

for touchdowns. I'm just trying to catch up to them. I'm not really worried about the yards. That's just a great compliment to the unit the guys and coaches on special teams."

Why did you transfer from running track in college to playing football at Lane? "I actually got tired of just running for no reason at all. All you do is just run. I wanted to run for something. I always loved playing football when I was young, but I never got the opportunity to play, because I was always smaller than everybody. I graduated high school 5-7, 160 pounds. I was small."

What is your mindset when you take the field instead of a track? "I still have the track mentality when I walk out on the field. I always think, 'Catch me if you can.' When I'm getting ready to return a kick, I sometimes try to fake the kicker by swaying back and forth. I don't want them to know where I am lining up. I love hearing the crowd chant. When we are away, all I can hear are the boos; that gets you pumped up. But still, I like the home crowd better."

What quality do you possess that makes you a great returner? "My speed and my ability to stay patient. I have Anthony Allen in front blocking for me. He's like my eyes out there. Once he makes the first couple of blocks for me, I just take off as fast as I can - fast feet."

Describe this Ravens team: "Work hard, be hungry and be humble."

If you were to get another tattoo, what would it be? "My next tattoo will be my son's footprint on my leg. I saved a spot for it. I think I have the most tattoos on the team. The most talked about tattoo that I have is on my back. I have the city of New Orleans, which I put on my back, because that's where I was born and raised. A lot of people lost everything in Hurricane Katrina, and being a guy that is blessed but is still trying to make it and achieve my goals, I said, 'I'll put the city on my back, literally.' I have a lot of belief in my city that they can come back from Katrina.'

NOTE OF THE WEEK I

WR/RS Jacoby Jones has been electrifying this season. Jones leads the NFL with a 37.4 KOR average and has posted three combined kick return TDs (2 KOR and 1 PR), all of which have come in the last five games. Not only is Jones the first Raven to ever tally 3 kick return TDs in a season, but he's just one of four NFL players since 2008 to score a PR, KOR and receiving TD in a single season.

KICKOFF RETURN AVG. (2012 Season)						
1. Jacoby Jones 37.4						
2. Percy Harvin						
3. Joe McKnight	29.9					
4. Marcus Thigpen	29.4					

COMBINED KICK RETURN TDS (2012 Season)

1. Jacoby Jones.... 3 (2 KOR, 1 PR) 2. Trindon Holliday . . 2 (1 KOR, 1 PR) Leodis McKelvin 2 (both PR)

Marcus Thigpen . . 2 (1 KOR, 1 PR)

PLAYERS W/ KOR, PR & REC. TOUCHDOWNS IN A SEASON (Since 2008)

		/		
<u>Player</u>	<u>Season</u>	<u>KR-TD</u>	PR-TD	Rec. TD
Jacoby Jones (Bal.)	2012	2	1	1
Randall Cobb (GB)	2011	1	1	1
Devin Hester (Chi.)	2011	1	2	1
Josh Cribbs (Cle.)	2009	3	1	1

NOTE OF THE WEEK II

Much of the Ravens' success can be attributed to the performance of their special teams unit, with Baltimore's return blocking and coverage teams having excelled. The Ravens rank fourth in the NFL in opponent average starting position after a KO (20.3-yard line) and are third in average starting position after a KO (25.5-yard line).

AVG. START AFTER KICKOFF (2012 Season)

()	
1. Chicago Bears	26.2
2. Minnesota Vikings	25.6
3. Baltimore Ravens	25.5
4. Miami Dolphins	24.5

OPP. AVG. START AFTER KICKOFF (2012 Season) 10 0

4. Baltimore Ravens	.20.3
3. New Orleans Saints	20.0
2. Cleveland Browns	19.9
1. Chicago Bears	19.0

NUMBERS TO RAVE ABOUT

0

Red zone TDs allowed by the Ravens in their last three games, keeping opponents from scoring a TD on nine-consecutive red zone drives.

+12

The Ravens' turnover ratio (21 take-aways & 9 give-aways), the NFL's second-best mark (tied with Chi.). Baltimore's 9 give-aways tie (GB, SF & Was.) for the NFL's second fewest (NE is first with 7).

35.1

Red zone TD percentage by Ravens opponents, giving Baltimore the NFL's top red zone defense.

76.2

Passer rating by Ravens opponents this season, ranking as the NFL's fifth-best defensive mark. Baltimore has yielded a league-low 8 passing TDs.

2012 AFC NORTH STANDINGS

<u>Teams</u> Baltimore										
Pittsburgh	6	4	0	4-1	2-3	1-1	3-4	217	190	Lost 1
Cincinnati	5	5	0	2-3	3-2	1-3	3-5	248	237	Won 2
Cleveland	2	8	0	2-3	0-5	1-3	2-5	189	234	Lost 2

QUOTH THE RAVENS BALTIMORE ROOTBALL

"Coach brought a winning mentality here. He built a physical team, and him being a tough coach makes us a tough team. That's one thing that's great about him, because he's got his beliefs and his ways, but we all believe in him. He's our head coach, and if you believe in your head coach, you believe in his vision and chase what he sees. It eventually becomes the whole team's vision. Now we've just got to turn this team's vision into a reality."

- RB Ray Rice on John Harbaugh's vision and toughness

SI.com's Peter King, naming assistant head coach/special teams coordinator Jerry Rosburg his Coach of the Week:

"A special teams coach has to invent a new core every year, and Rosburg showed his value again Sunday night in Pittsburgh. The punt return [unit] he coaches produced the only Ravens' touchdown of the game – a 63-yard cannonshot by the quick and fast Jacoby Jones – and it's the third return touchdown by Jones of the season. Rosburg has also had to wean the Ravens from a veteran kicker to rookie (Billy Cundiff to Justin Tucker), while improving the overall play of the kicking game, which last year was a sore spot."

CBSSports.com's Clark Judge on the Ravens signing free agent WR/RS Jacoby Jones in the offseason:

"Talk about one of the year's most underrated moves. Getting Jones gave the Baltimore Ravens another weapon, with Jones producing his third touchdown off a return Sunday night. At some point, people are just going to stop kicking to the guy."

Head coach John Harbaugh on WR Torrey Smith:

"We talk a lot about the cauldron of competition and the fire that refines us, that forges us. We talk about whether you're the type of person that will sharpen the next guy or dull the next guy, because that's how teams are made. To me, no championship team will ever be divided. And to me, Torrey is the perfect example of how the right kind of person is made of the right kind of stuff."

NBC analyst and former Steelers WR Hines Ward on the Ravens' offensive balance and explosiveness:

"Flacco and Ray Rice, that's what it's all about. Those guys are explosive players. If you can't go out there and win it on defense, then you have to turn it over to your offense. For Baltimore, that's kind of what they've done. It comes full circle, the evolution of the game, the players that you have and no longer have. They've just evolved into more of an offensive team, and they've become balanced on offense."

RB Ray Rice on the Ravens' 8-2 record:

"We don't play for stats here. We're playing to win games. The world gets caught up in fantasy stats. For us, the fantasy stat is 8-2."

OLB Terrell Suggs on the Ravens' defensive rankings and their 8-2 record to start the year:

"I'm starting to believe that the numbers really don't matter for the simple fact that we've been in the Top 10 in defense for years, and yet, have no Super Bowl rings to account for them. Last year, in the AFC Championship, we lost to the 31st-ranked defense [of New England]. I guess the numbers are all good for [critics] to pile on, but I guess the only thing that matters is wins or losses."

Raiders QB Carson Palmer on playing against OLB Terrell Suggs, who tore his Achilles in April:

"It's amazing that he's playing. He's an extremely hard worker. Just when you doubt him, he proves people wrong. I've played against him for 15 years now [dating back to college]. He's a phenomenal football player, phenomenal against the pass and phenomenal against the run. There aren't many guys that are great at both like he is. I don't know if there is another one that's as good as he is at playing both."

Head coach John Harbaugh on the Ravens' goals and outlook for the remainder of the season:

"The rankings don't mean one thing to us. Everybody talks about that all they want. The prognosticators make their prognostications, and that's good; that's what should be done when you base it on stats and all that other stuff. The game gets played. We need to become better. We still need to become a better football team. We can play a lot better than we played [against the Steelers]. We're going to have to play a lot better than what we played in all three phases. That will be our task going forward, to become a better football team."

NOTES / OPPONENT INFO

2012 NFL RANKINGS

		OFFENSE		
	Rav	/ens	Charg	ers
<u>Category</u>	<u>Stats</u>	<u>Rank</u>	<u>Stats</u>	<u>Rank</u>
Total Offense	338.7	21	328.8	23
Rush Offense	99.1	25	100.3	22
Pass Offense	239.6	16	228.5	17
Points Per Game	26.7	7t	23.2	16
3rd-Down Off. %	34.4	23	41.2	10
4th-Down Off. %	37.5	22t	33.3	26t
Red Zone Off. (TD%)	61.3	7	52.9	16

		DEFENSE		
	Rav	/ens	Cha	rgers
<u>Category</u>	<u>Stats</u>	<u>Rank</u>	<u>Stats</u>	Rank_
Total Defense	382.3	25	323.9	8
Rush Defense	132.2	27	87.9	3
Pass Defense	250.1	23	236.0	19
Points Per Game	20.6	9	22.1	13t
3rd-Down Def. %	39.6	20	39.8	21
4th-Down Def. %	45.5	10t	40.0	6t
Red Zone Def. (TD%)	35.1	1	68.2	31

	TEAM					
	Rav	ens	Char	gers		
<u>Category</u>	<u>Stats</u>	<u>Rank</u>	<u>Stats</u>	Rank		
Turnover Ratio	+12	2t	-3	18t		
Penalties	74	29	62	11t		
Penalty Yards	686	31	470	4		

SERIES HISTORY

- Regular season series is tied, 4-4.
- In San Diego: Ravens are 2-4.
- In Baltimore: Ravens are 2-0.

RAVENS-CHARGERS ALL-TIME SERIES HISTORY

<u>Date</u>	Location	<u>Result</u>	Attendance
9/28/97	San Diego	Chargers, 21-17	54,094
11/15/98	San Diego	Chargers, 14-13	54,388
12/10/00	Baltimore	Ravens, 24-3	68,805
09/21/03	San Diego	Ravens, 24-10	52,028
10/01/06	Baltimore	Ravens, 16-13	70,743
11/25/07	San Diego	Chargers, 32-14	63,337
09/20/09	San Diego	Ravens, 31-26	66,882
12/18/11	San Diego	Chargers, 34-14	67,242

2012 TALE OF THE TAPE

Category Record	Ravens	Chargers
Current Streak		
Points Scored	267	232
TDs Scored		26
Rushing TDs Scored	12	4
Passing TDs Scored	13	17
TDs on Returns	5	5
Points Against	206	221
TDs Allowed		
Rushing TDs Allowed	10	4
Passing TDs Allowed		
TDs Allowed by Return		
Time of Possession Avg		
KOR Avg. For		
KOR Avg. Against	22.6	21.8
PR Avg. For		
PR Avg. Against		
Sacks		
Sacks Allowed		
Interceptions		
Interceptions Thrown	/	14

CHARGERS SNAPSHOT

Overview: At 4-6, San Diego is second in the AFC West, three games behind the Broncos. The Chargers have dropped two straight contests after falling at Denver last week, 30-23. San Diego, which is 2-2 at home this season, has lost five of its last six games after beginning the season 3-1.

Norv Turner: Turner is in his sixth season as head coach of the Chargers, producing a 53-37 regular season record. Under Turner, the Chargers have earned three division titles, three playoff berths and one AFC championship appearance. Turner, who has been an NFL coach since the 1985 season, has also held head coaching posts with Washington (1994-2000) and Oakland (2004-05).

Offense: San Diego's unit is ranked 23rd overall (328.8 ypg), with **QB Philip Rivers** completing 228 of 340 passes for 2,461 yards, 17 TDs and an NFL-high 14 INTs. San Diego's 22 turnovers rank as the league's third-most. **WR Malcom Floyd** has 43 receptions for 639 yards and 3 TDs, while **RB Ryan Mathews** has a team-high 127 carries for 522 yards and 1 score.

Defense: The Chargers are ranked eighth overall (323.9 ypg), including third against the run (87.9 ypg). San Diego has returned 4 INTs for TDs, the NFL's second most, led by **S Eric Weddle**'s 3 picks (1 TD). **LB Shaun Phillips** has posted a team-high 6 of the unit's 17 sacks.

LAST WEEK: BAL. 13, PIT. 10

In a battle typical of the games played between Baltimore and Pittsburgh, the Ravens beat the Steelers, 13-10, last Sunday at Heinz Field. It was the sixth time in the last seven regular season games played between the Ravens and Steelers that was decided by three points. It was Baltimore's third-straight regular season victory at Heinz and 12th-consecutive win in the AFC North. (That streak ties Indianapolis for the most division wins in a row since realignment in 2002.) While the Ravens held the Steelers without a touchdown in the final 59 minutes and 17 seconds of the game, Pittsburgh's lone TD was scored in the first minute of the contest. QB Byron Leftwich, playing for the injured QB Ben Roethlisberger, raced 31 yards for a TD just 43 seconds into the game. Baltimore bounced back to take a 10-7, first-quarter lead on **K Justin Tucker**'s 26-yard field goal and **WR/RS Jacoby Jones**' spectacular 63-yard punt return. The Ravens bumped the lead to 13-7 in the third quarter on Tucker's 39-yard FG into the open end of Heinz Field. Later in the period, Steelers K Shaun Suisham provided the final points of the game with a 22-yard FG. Both teams struggled on third down, with Baltimore converting just 3 of 14, while Pittsburgh was 5-for-17. The Steelers outgained the Ravens 311 to 200 yards. **QB Joe Flacco** completed 20 of 32 passes for 164 yards, including 8 for 79 to **WR Anquan Boldin**. Leftwich was 18-of-39 for 201 yards and was intercepted once by **CB Corey Graham**. The Ravens did not turn the ball over, while taking it away from the Steelers three times, scoring both of their FGs after take-aways.

NOTES / OPPONENT INFO

STANDOUTS VS. CHARGERS

WR ANQUAN BOLDIN								
<u>G</u>	Rec.	<u>Yds</u>	Avg.	<u>LG</u>	<u>TDs</u>	<u>1st</u>	<u>25+</u>	
2	6	163	27.2	64	0	5	3	

• Boldin pulled in 4 catches for 112 yards while playing with the Cardinals against San Diego on 12/21/06.

QB JOE FLACCO								
<u>Record</u>	<u>Att.</u>	<u>Cmp.</u>	<u>Pct.</u>	<u>Yds</u>	<u>TDs</u>	INT	<u>Rate</u>	
1-1	60	45	66.7	416	4	3	87.9	

• Flacco was 23-of-34 for 226 yards, 2 TDs and 2 INTs in the Ravens' loss at San Diego last season (12/18).

• Flacco completed 17 of 26 passes for 190 yards, 2 TDs and 1 INT in the Ravens' 31-26 win at San Diego in 2009 (9/20).

				S ED	REED				
G	TT	<u>Solo</u>	<u>AS</u>	INT	<u>TD</u>	<u>FF</u>	<u>FR</u>	<u>Sk-Yds</u>	PD
5	26	19	7	1-35	0	0	0	0-0	5

• Reed posted 4 PD and 1 INT in the Ravens' 24-10 victory at San Diego on 9/21/03.

			RB RAY	' RICE			
<u>G</u>	<u>Att.</u>	<u>Yds</u>	<u>Avg.</u>	LG	<u>TDs</u>	<u>1st</u>	<u>10+</u>
2	18	93	5.2	22	0	3	2

• Rice has also added 14 catches for 101 yards (7.2 average) against the Chargers, earning 4 first downs.

WR TORREY SMITH									
G	<u>Rec.</u>	<u>Yds</u>	Avg.	LG	<u>TDs</u>	<u>1st</u>	<u>25+</u>		
1	6	77	12.8	36t	1	4	1		

• Smith hauled in 1 of QB Joe Flacco's 2 TD passes in the Ravens' loss at San Diego last season (12/18).

	OLB TERRELL SUGGS								
<u>G</u>	<u>TT</u>	<u>Solo</u>	<u>AS</u>	<u>INT</u>	<u>TD</u>	<u>FF</u>	<u>FR</u>	<u>Sk-Yds</u>	<u>PD</u>
5	14	11	3	1-11	0	0	0	2.5-23	1

• Suggs recorded his first-career INT (returned 11 yards) on 9/21/03 in the Ravens' 24-10 win at San Diego. Suggs also posted 1 sack (-13 yards) that day.

RAVENS BY RECORD



The Ravens' record vs. AFC teams this season.

8-2

The Ravens' record this season, their best start during the **John Harbaugh** Era. It marks just the second time in team history (2006) that Baltimore has started 8-2.

9-1

The Ravens' overall record (including playoffs) vs. the AFC West under coach Harbaugh. Baltimore's only defeat came at San Diego (34-14) on Dec. 18 last season.

16-5

The Ravens' record under coach Harbaugh (since 2008) during the month of November, ranking as the NFL's second best mark (New Orleans is first at 16-2).

KEY CONNECTIONS

Pro Connections

• Ravens offensive coordinator **Cam Cameron** served in the same role for the Chargers from 2002-06. Under his lead, San Diego's offense flourished, leading the NFL in scoring with 492 points in 2006. Cameron was instrumental in the development of former Chargers RB LaDainian Tomlinson (who in 2003 became the first player in NFL history to rush for more than 1,000 yards and catch 100 passes), **QB Philip Rivers** and Saints QB Drew Brees. Cameron was named NFL Offensive Assistant Coach of the Year in 2004.

• Chargers **FB Le'Ron McClain** spent his first four seasons as a member of the Ravens after being selected by Baltimore in the fourth round of the 2007 NFL Draft. As a Raven, McClain rushed 314 times for 1,185 yards, including a career-high of 902 yards in 2008.

• Chargers **OLB Jarret Johnson** was drafted by the Ravens in the fourth round of the 2003 NFL Draft and played his first nine seasons in Baltimore. One of the team's leaders and defensive stalwarts, Johnson established two franchise records with the Ravens: 80-consecutive starts and 129-consecutive games played.

• Chargers **DT Aubrayo Franklin** was selected by the Ravens in the fifth round (146th overall) of the 2003 NFL Draft. Playing four years with the team, Franklin posted 40 tackles and 1 sack.

• Chargers **DB Chris Carr** played three seasons (2009-11) with the Ravens, seeing action in 41 games (21 starts) and posting 125 tackles (103 solo), 20 PD and 4 INTs.

• Chargers **T Jared Gaither** played his first four seasons (2007-10) as a member of the Ravens, after being selected in the fifth round of the NFL Supplemental Draft. In his four seasons, Gaither played in 33 games and made 28 starts for Baltimore.

• Chargers **OLB Antwan Barnes** played for the Ravens for three seasons (2007-09) after being selected in the fourth round (134th overall) of the 2007 NFL Draft. Barnes totaled 37 tackles (all solo) in 38 games in Baltimore.

• Ravens director of player development **Harry Swayne** spent six years (1991-96) with the Chargers. Swayne, an offensive lineman, helped San Diego win the AFC Championship in 1994 along with Ravens West area scout **Lonnie Young**, who played DB for the team.

College Connections

• Chargers **T Jared Gaither** played at the University of Maryland from 2005-06, becoming a consensus All-ACC choice as a sophomore in 2006. Gaither hails from Greenbelt, MD, and attended Eleanor Roosevelt HS for one year.

• Chargers **K Nick Novak** played at the University of Maryland from 2000-04, becoming the ACC's all-time leader in points (393). He was named to the All-ACC first team in 2002 and 2003.

• Ravens assistant offensive line coach **Todd Washington** coached at the University of San Diego from 2007-09. Washington served as the team's offensive line coach in '07 and '08 and was promoted to offensive coordinator in '09.

Hometown/High School Connections

• Ravens **S Ed Reed** and Chargers **P Mike Scifres** were teammates and graduated together from Destrehan (LA) HS in 1997.

• Ravens **CB Jimmy Smith** and Chargers **CB Shareece Wright** were teammates at Colton (CA) HS.

• Six Ravens hail from the state of California: LB Brendon Ayanbadejo (Santa Cruz), TE Ed Dickson (Bellflower), CB/RS Asa Jackson (Sacramento), TE Dennis Pitta (Moorpark), CB Jimmy Smith (Colton), senior offensive assistant Craig Ver Steeg (Redondo Beach).

2012 HONOR ROLL

QB JOE FLACCO

AFC Offensive Player of the Week (Week 1)

• Flacco completed 21 of 29 passes (72.4 percent) for 299 yards, 2 touchdowns and 0 interceptions posting a 128.4 rating in Week 1's 44-13 win over the Cincinnati Bengals on Monday Night Football.

• Flacco led a Ravens' offense that posted an AFC-best in total yards (430) and average yards per play (7.4) in Week 1. Flacco's 299 passing yards ranked second in the AFC in Week 1.

• This marked Flacco's second-career Offensive Player of the Week Award. He previously won the award in 2008 (Week 9).

FedEx Air NFL Player of the Week (Week 3)

• Flacco completed 28 of 39 passes for 382 yards and 3 touchdowns in the Ravens' 31-30 victory over New England. The 382 yards marked the third-highest output of his career and the fourth-best mark in team history.

• Flacco marched the Ravens on a 7-play, 70-yard drive to set up **K Justin Tucker**'s 27-yard game-winning FG as time expired. It marked Flacco's 11th-career game-winning drive in the fourth quarter or overtime (12th including postseason).

FedEx Air NFL Player of the Week (Week 10)

• Flacco completed 21 of 33 passes for 341 yards and 3 touchdowns in the Ravens' 55-20 victory over Oakland. Flacco added a rushing TD, helping produce the most points in team history.

WR/RS JACOBY JONES

AFC Special Teams Player of the Week (Week 6)

• In Week 6's victory vs. Dallas, Jones posted an NFL-record 108yard KOR-TD, tying Ellis Hobbs and Randall Cobb for the longest in NFL history. Jones' score marks his 5th-career return TD (3 PR and 2 KOR).

• Jones had 3 KORs for 159 yards (53.0 avg.), earning his fourth-career Special Teams Player of the Week honor.

WR TORREY SMITH

GMC Never Say Never Moment of the Week (Week 3)

• Smith played through the pain of losing his younger brother, Tevin Jones, less than 24 hours before game time, catching 6 passes for 127 yards and 2 TDs in the Ravens' 31-30 come-from-behind win over New England.

• Sunday morning started with the devastating news that his brother had died in a motorcycle accident. But Smith, despite permission to sit out Sunday night's game, wanted to play.

G MARSHAL YANDA

Pro Football Weekly Mid-Season All-Pro Team Sports Illustrated (Peter King) Mid-Season All-Pro Team

• Yanda, who earned his first Pro Bowl honors in 2011, has helped the Ravens average 28.2 points per game this season, good for the NFL's fourth-best mark entering Week 11.

CONSISTENT WINNERS

69

Consecutive games played by the Ravens without having a losing record, the NFL's longest such active streak. Baltimore has not been below .500 since starting 2-3 in 2008. Houston & San Francisco own the next best active streak at 26 games of being at .500 or above.

8-2 FOR SECOND TIME

Baltimore is off to an 8-2 start for just the second time in team history (2006's 13-3 campaign) and for the first time under head coach **John Harbaugh**. Here are the Ravens' all-time best starts after 10 games and their final corresponding record:

RAVENS BEST RECORDS AFTER 10 GAMES (Franchise History)

<u>Year</u> 2012	<u>First 10 Games</u> 8-2	<u>Final Record</u> n/a	<u>Playoff Result</u> n/a
2006	8-2	13-3	Lost Div.
2011	7-3	12-4	Lost AFC Champ.
2010	7-3	12-4	Lost Div.
2004	7-3	9-7	Missed Playoffs

CONFERENCE STANDOUTS

The Ravens have won nine of their last 10 games against AFC foes (and 13 of their last 15). Under head coach **John Harbaugh**, Baltimore is 40-16 in conference play, ranking as the AFC's second-best such mark since 2008.

BEST RECORDS IN CONFERENCE PLAY (Since 2008)

<u>Rk. Team</u>	Record	Pct.	
1. New England Patriots (AFC)	40-15	.727	
2. Baltimore Ravens (AFC)	40-16	.714	
3. Green Bay Packers (NFC)	39-16	.709	
4. Pittsburgh Steelers (AFC)	37-18	.673	
5. Atlanta Falcons (NFC)	36-18	.667	

RECORD VS. SUB-.500 TEAMS

28-5

The Ravens' record during the **John Harbaugh** Era (since 2008) vs. teams with sub-.500 records.

RAVENS ARE RESILIENT

Baltimore has a strong history of bouncing back after a defeat. Under head coach **John Harbaugh** (since 2008), the Ravens have posted an 18-4 record in games that immediately follow a loss. Baltimore has won 15-straight games that come the week after a loss.

RECORDS IN GAMES IMMEDIATELY FOLLOWING A LOSS (John Harbaugh Era / Since 2008)

<u>Rk.</u>	<u>Team</u>	<u>Record</u>	Pct.
1.	Atlanta Falcons	19-3	.864
2.	New England Patriots	16-3	.842
2	Delition and Device a	40.4	040

3. Baltimore Ravens 18-4 .818

CONSECUTIVE WINS FOLLOWING A LOSS (Longest Active NFL Streaks)

<u>Rk.</u>	<u>Team</u>	<u>Wins</u>
1.	Baltimore Ravens	15
2.	Pittsburgh Steelers	12
3.	Atlanta Falcons	11

LITTLE GIVE, PLENTY TAKE

Since head coach **John Harbaugh** took over the Ravens in 2008, Baltimore has compiled a +44 turnover margin, ranking as the NFL's third-best mark. (The Ravens are +12 in 2012.)

NFL'S TOP TURNOVER MARGIN

(Since 2008)

		\	/	
<u>Rk.</u>	<u>Team</u>	Turnover Di	ff. <u>Take-Aways</u>	Give-Aways
1.	Green Bay	+72	154	82
	New England	+72	149	77
3.	Baltimore	+44	140	96
MOST TAKE-AWAYS			FEWEST GIVE	E-AWAYS
(Since 2008)			(Since 2	008)
1. Chicago 156			1. New England.	
2. Green Bay 154			2. Green Bay	
3. New England 149			3. Baltimore	
4. NY Giants		4. Atlanta		
5. Bal./NYJ 140			5. San Francisco	

TURN	OVER TA	BLE SINC	E 2000	
Year	<u>TA/TO</u>	<u>Plus/Minus</u>	<u>Record</u>	
2012	21/9	+12	8-2	
2011	25/23	+2	12-4	
2010	27/20	+7	12-4	
2009	32/22	+10	9-7	
2008	34/21	+13	11-5	
2007	23/40	-17	5-11	
2006	40/23	+17	13-3	
2005	26/36	-10	6-10	
2004	34/23	+11	9-7	
2003	41/38	+3	10-6	
2002	31/32	-1	7-9	
2001	28/36	-8	10-6	
2000	49/26	+23	12-4	
Total	411/345	+66	124-78	
Since 2000, here are the Ravens' records in a game:				

When turnover ratio is +2 or better	62-2
When turnover ratio is +1 or better	88-5
When turnover ratio is even	18-16
When turnover ratio is negative	17-57

62-2

Since 2000, the Ravens own a 62-2 record when posting at least a +2 turnover margin in a game, with the only losses coming in 2010 in a 23-20 OT thriller at New England (10/17) and in Week 2 this season in a 24-23 dramatic game at Philadelphia (9/16).

2012 TURNOVER DIFFERENTIAL

The Ravens' +12 TO diff. ties for second in the NFL entering Week 12.

TURNOVER DIFFERENTIAL (2012 Season)

		1		
<u>Rk.</u>	<u>. Team</u>	<u>Take-Aways</u>	Give-Aways	Turnover Diff.
1.	New England	27	7	+20
2.	Baltimore	21	9	+12
	Chicago	30	18	+12
4.	New York Giant	s 27	16	+11
5.	Washington	19	9	+10
6.	Tampa Bay	20	11	+9
7.	Houston	19	11	+8

HEATING UP IN THE COLD

Since the **John Harbaugh** Era began in 2008, Baltimore has compiled a stellar record in the combined months of November, December and January, going 30-10 overall (.750). Here are the top records down the stretch over the past few seasons:

BEST RECORDS IN NOVEMBER/DECEMBER/JANUARY (Since 2008)

(Since 2008)					
<u>Rk.</u>	<u>Team</u>	<u>Nov.</u>	<u>Dec./Jan</u>	<u>Overall</u>	Pct.
1.	New England	12-7	17-2	29-9	.763
2.	New Orleans	16-2	12-7	28-9	.757
3.	Baltimore	16-5	14-5	30-10	.750

TREMENDOUS AFTER 10

The Ravens have started at 8-2 for just the second time in team history (2006's 13-3 campaign) and for the first time under head coach **John Harbaugh**. In 2006, Baltimore kicked off the year by producing a 9-2 mark to finish 13-3.

RECORDS AFTER FIRST 10 GAMES SINCE 2010 (Season-By-Season & Total)

<u>Rk.</u>	Team	<u>2010</u>	<u>2011</u>	<u>2012</u>	<u>Total</u>
1.	Green Bay Packers	7-3	10-0	7-3	24-6
2.	Atlanta Falcons	8-2	6-4	9-1	23-7
3.	Baltimore Ravens	7-3	7-3	8-2	22-8
	New England Patriots	8-2	7-3	7-3	22-8
5.	Chicago Bears	7-3	7-3	7-3	21-9
5.	Chicago Bears	7-3	7-3	7-3	

DOMINANT VS. THE DIVISION

Since **John Harbaugh** started coaching the Ravens in 2008, Baltimore has produced a 21-7 record in AFC North play. That ranks as the NFL's third-best mark by a team vs. its division over the past four-plus seasons. Impressively, the Ravens have won 12-straight division games, ranking as the NFL's longest such active streak.

NFL'S BEST RECORDS VS. OWN DIVISION (Since 2008)

<u>Rk.</u>	<u>Team</u>	<u>Record</u>	Pct.
1.	New England Patriots	21-6	.778
2.	Green Bay Packers	20-6	.769
3.	Baltimore Ravens	21-7	.750

CONSECUTIVE WINS VS. OWN DIVISION (Longest Active NFL Streaks)

<u>Rk.</u> <u>Team (Division)</u>	<u>Wins</u>
1. Baltimore (AFC North)	12
2. Green Bay (NFC North)	9

		-
3.	New England (AFC East)	7

LONGEST DIVISIONAL WIN STREAKS SINCE DIVISION REALIGNMENT IN 2002

	Division	
<u>Team</u>	<u>Win Streak</u>	<u>Years</u>
Baltimore Ravens	12	2010-present
Indianapolis Colts	12	2004-06
Seattle Seahawks	10	2004-06
Philadelphia Eagles	10	2003-04

RAVENS WINNING WAYS

2012 ESPN FRANCHISE RANKINGS

ESPN The Magazine's Ultimate Standings ranked the Baltimore Ravens as America's 11th-best U.S. professional sports franchise (and third-best NFL franchise). Using a four-part process to rank MLB, NBA, NFL and NHL franchises, ESPN conducted a fan survey that covered 25 topics, from "has players who act professionally on and off the field" to "makes it easy to buy tickets through the team website." Through ESPN.com and NetReflector (a Seattle opinion research company), fans of the four major leagues were then asked to rate their favorite clubs in each of these 25 areas. Receiving more than 56,000 responses, every franchise was rated on seven categories: title track, ownership, coaching, players, fan relations, affordability and stadium experience. Lastly, ESPN determined how efficiently teams convert dollars from fans into on-field performance, including postseason victories. These calculations were the basis for an eighth category: bang for the buck.

TOP U.S. SPORTS FRANCHISES (ESPN Franchise Rankings)

<u>**Rk.**</u> Franchise

- 1. Oklahoma City Thunder
- 2. Green Bay Packers
- San Antonio Spurs 3.
- 4. Indiana Pacers
- 5. Memphis Grizzlies
- 6. Phoenix Coyotes
- 7 Tampa Bay Lightning
- 8. New Orleans Saints
- 9. Texas Rangers
- 10. Arizona Diamondbacks
- 11. Baltimore Ravens
- 12. Pittsburgh Steelers
- 13. New Jersey Devils
- 14. Nashville Predators
- 15. Los Angeles Angels

TOP NFL FRANCHISES (ESPN Franchise Rankings) <u>**Rk.**</u> Franchise

1. Green Bay Packers

- 2. New Orleans Saints
- 3. Baltimore Ravens
- 4. Pittsburgh Steelers
- 5. Houston Texans
- 6. New England Patriots
- 7. San Francisco 49ers
- 8. Denver Broncos
- 9. Carolina Panthers
- 10. Atlanta Falcons
- 11. Arizona Cardinals
- 12. Seattle Seahawks
- 13. New York Giants
- 14. Detroit Lions

15. Indianapolis Colts

JOHN F	ARBAU	GH ERA ((SINCE 2008)
501111			

PLAYOFF BERTHS	TOTAL WINS
1. Baltimore Ravens 4	1. Baltimore Ravens 57
2. Atlanta, Green Bay3	New England Patriots57
Indianapolis, New England3	3. Pittsburgh Steelers 56
New Orleans, Philadelphia3	4. New Orleans Saints 54
Pittsburgh 3	5. Green Bay Packers 53
PLAYOFF WINS	PLAYOFF GAMES
1. Baltimore Ravens 5	1. Baltimore Ravens 9
Pittsburgh Steelers5	2. Pittsburgh Steelers 7
3. Arizona, Green Bay 4	3. Arizona, Green Bay 6
New Orleans, NYG, NYJ 4	New Orleans, NY Jets6

CONF. IIILE GAMES		
1	. Baltimore Ravens	2
	New York Jets	2
	Pittsburgh Steelers	2
л	Indiananolis Colts	1

4. Indianapolis Colts 1	
New England Patriots 1	

REG. SEASON WI	N %
1. New England Patriots.	.743
2 Baltimore Bayens	703

L. Durthillore havens	
Atlanta Falcons	.703
4. Pittsburgh Steelers	.689
5. New Orleans Saints	.676

PLAYOFF ROAD WINS		
ŀ		
ŀ		
3		
2		
2		

REG. SEASON WINS
1. New England Patriots 55
2. Baltimore Ravens 52
Atlanta Falcons52
4. Pittsburgh Steelers 51
5. New Orleans Saints 50

WINNINGEST FRANCHISES SINCE 2000

WINNING SEASONS

1. New England Patriots . . 11 2. Indianapolis Colts. 10 3. Baltimore Ravens 9 Green Bay, Philadelphia. . 9 Pittsburgh 9

REG. SEASON WIN %
1. New England Patriots723
2. Pittsburgh Steelers661
3. Indianapolis Colts658

- 4. Green Bay Packers 629
- 5. Philadelphia Eagles . . .616
- 6. Baltimore Ravens 614

PLAYOFF BERTH	IS
1. Indianapolis Colts	10
2 No. Evelved Deridere	0

2. New England Patriots ... 9 Philadelphia Eagles9 3. Baltimore Ravens 8

Green Bay, Pittsbu	ırgh 8	

REG. SEASON WINS
1. New England Patriots 146
2. Indianapolis Colts 133
Pittsburgh Steelers133
4. Green Bay Packers 127
5. Baltimore Ravens 124
Philadelphia Eagles 124

PLAYOFF GAMES
1. New England Patriots 22
2. Philadelphia Eagles 19
3. Indianapolis Colts 18
Pittsburgh Steelers18
5. Baltimore Ravens 17

PLAYOFF WINS
1. New England Patriots 16
2. Pittsburgh Steelers 12
3. Baltimore Ravens 10
New York Giants10
Philadelphia Eagles 10

SUPER BOWL WINS
1. New England Patriots 3
2. New York Giants2
Pittsburgh Steelers2
4. Baltimore Ravens 1
Green Bay, Indianapolis 1
New Orleans, Tampa Bay 1

	GAMES

1. New England Patriots ... 6 2. Philadelphia Eagles 5 Pittsburgh Steelers.....5 4. Baltimore Ravens 3 Indianapolis Colts. 3

					-
New	/ York	Gia	nts.	 	 3

RAVENS RANK IN TOP 3

The Ravens own a .558 all-time regular season winning percentage, posting a 148-117-1 record since their 1996 inception. That mark ranks third among pro football franchises since 1950, with only the Cowboys' .573 (453-337-6) and Dolphins' .569 (404-306-4) ranking better.

COACH HARBAUGH NOTES

COACH HARBS



In his fifth year as head coach, John Harbaugh has led Baltimore to a playoff berth in each of his first four seasons (marking a franchise first with fourconsecutive postseason berths). "Harbs" is the only head coach in NFL history to win a playoff game in each of his first four seasons. He has led the Ravens

to 52 regular season wins during this span, tying for second in the NFL, and he has guided the Ravens to two AFC Championship games (2008 & 2011). Harbs owns a 5-4 playoff record.

• Reg. Season Record52-22
• at Home

In his 2008 rookie campaign, the Ravens advanced to the AFC Championship game after winning at Miami (27-9) and at top-seeded Tennessee, 13-10. Pittsburgh, the eventual Super Bowl champion, stopped the Ravens, 23-14, in the AFC title matchup. In 2009, Baltimore dominated at New England, 33-14, in the Wild Card game before dropping a 20-3 contest at Super

Bowl-bound Indianapolis in the Divisional Round. After earning a 12-4 mark in 2010, the Ravens topped Kansas City (30-7) in the Wild Card playoff, becoming the only team to win at least one playoff game in each of the last three seasons. The Ravens then dropped a 31-24 Divisional Round contest at Pittsburgh, which advanced to the Super Bowl.

During the Harbaugh Era (since 2008)...

• Baltimore is the only NFL team to advance to the playoffs each of the last four years and the only team to have won at least one playoff game in each of those postseasons.

• The Ravens own a 52-22 regular season record. Including playoffs (5-4), they are 57-26 in the Harbaugh Era, tying (NE) for the NFL's most total wins since his Baltimore arrival.

NFL WINS / INCLUDING PLAYOFFS (Since Coach Harbaugh's Arrival in 2008)				
Rk. Team Total Wins				
1.	Baltimore Ravens	57		
	New England Patriots	57		
3.	Pittsburgh Steelers	56		
4.	New Orleans Saints	54		

NABBING FOUR STRAIGHT

In 2011, the Ravens clinched their fourth-consecutive postseason berth. In doing so, head coach **John Harbaugh** became just the fourth coach in NFL history (since 1970 merger) to guide his team to the playoffs in each of his first four seasons.

COACHES TO MAKE PLAYOFFS IN EACH OF FIRST FOUR SEASONS (Since 1970 Merger)

<u>Coach (Team)</u> John Harbaugh (Bal.)	<u>Seasons</u> 2008-11	Combined Reg. <u>Season Record</u> 44-20	Combined <u>Playoff Rec.</u> 5-4
Bill Cowher (Pit.)	1992-95	43-21	3-4
John Robinson (LAR)	1983-86	40-24	2-4
Chuck Knox (LAR)	1973-76	44-11	3-4

MAKING HIS MARK

John Harbaugh and Mike Smith are tied for the best winning percentage among head coaches who began their career since 1970 (min. 70 games), going 52-22 (.703). Since 1960, the career winning percentages of Harbaugh and Smith rank third.

HEAD COACH CAREER WINNING PERCENTAGE (Since 1970 Merger)

		-			
<u>Rk.</u>	<u>Coach</u>	<u>Team</u>	<u>Years</u>	Record	<u>Pct.</u>
1.	John Harbaugh	Baltimore	2008-12	52-22	.703
	Mike Smith	Atlanta	2008-12	52-22	.703
3.	Mike Tomlin	Pittsburgh	2007-12	61-29	.678
4.	Tony Dungy	TB/Ind.	1996-2008	139-69	.668
5.	Mike McCarthy	Green Bay	2006-12	70-36	.660

HEAD COACH CAREER WINNING PERCENTAGE (Since 1960)

<u>Record</u> <u>Pct.</u>
3-32-7 .759
6-47-5 .712
52-22 .703
52-22 .703
-156-6 .678
61-29 .678
) L

PLAYOFF MILESTONES

John Harbaugh is tied for the second-most playoff victories by a head coach in his first four seasons (since the 1970 merger).

MOST PLAYOFF WINS BY A HEAD COACH / FIRST FOUR SEASONS (Since 1970 Merger)

<u>Coach (Team)</u>	Playoff Wins	<u>Seasons</u>
Joe Gibbs (Was.)	6	1981-84
John Harbaugh (Bal.) 5	2008-11
Brian Billick (Bal.)	5	1999-2002
Tom Flores (Oak.)	5	1979-82
John Fox (Car.)	5	2002-05
Bill Parcells (NYG)	5	1983-86
George Seifert (SF)	5	1989-92
Barry Switzer (Dal.)	5	1994-97
Mike Tomlin (Pit.)	5	2007-10

COACHING RECORDS

John Harbaugh is the third head coach in Ravens history, producing a 52-22 record (5-4 playoffs) in four-plus seasons.

Coach	Seasons	Regular Season Record	Playoffs Record
John Harbaugh	2008-12	52-22	5-4
Brian Billick	1999-2007	80-64	5-3
Ted Marchibroda	1996-98	16-31-1	n/a

JOHN HARBAUGH SEASON-BY-SEASON

<u>Year</u>	<u>Record</u>	<u>Playoffs (Final Result)</u>
2012	8-2	n/a
2011	12-4	1-1 (lost in AFC Champ.)
2010	12-4	1-1 (lost in Divisional)
2009	9-7	1-1 (lost in Divisional)
2008	11-5	2-1 (lost in AFC Champ.)

COORDINATORS NOTES

CAM'S ATTACK



Now in his fifth season as the Ravens' offensive coordinator, **Cam Cameron**'s impact has been significant. In 2011, **QB Joe Flacco** produced his third-straight 3,500-yard/20-touchdown passing season, while **RB Ray Rice** led the NFL with 2,068 yards from scrimmage. In 2009, the Ravens were the NFL's ninth best

in scoring (24.4 ppg), up from 24th in 2007, while setting team records for most total TDs (47) and most rushing TDs (22). In his first season in Baltimore (2008), Cameron built a creative offense that ranked fourth in the NFL in rushing (148.5 ypg), first in time of possession (33:10) and 11th in points per game (24.1 ppg).

Cameron brought his unique offensive mind to Baltimore after one year as the Miami Dolphins' head coach. His successful stints with the NFL's Chargers and Redskins and the NCAA's Indiana Hoosiers and Michigan Wolverines have been celebrated.

Under Cameron's guidance in four-plus seasons (2008-12)...

• The Ravens have rushed for 126.9 yards per game, fifth most in the NFL. Baltimore also has 80 rushing TDs, ranking third most.

• Baltimore has committed only 96 turnovers during this span, the NFL's third fewest. (Ravens set a team record with just 20 give-aways in 2010 and are +12 in 2012.)

• The Ravens' 24.0 points per game during this span rank ninth.

PRODUCTION UNDER CAM

Over the past four full seasons, Baltimore has ranked in the top half of the NFL in scoring each year, while in 2009, the Ravens posted the second-most yards in team history.

RAVENS OFFENSIVE RANKINGS UNDER CAMERON

<u>Year</u> 2012	<u>YPG</u> 338.7	<u>Rk.</u> 21	<u>PPG</u> 26.7	<u>Rk.</u> 7t
2011	338.7	15	23.6	12
2010	322.9	22	22.3	16
2009	351.2	13	24.4	9
2008	324.0	18	24.1	11

CAM QUICK HITS

• Two of the Ravens' Top 3 single-game scoring outputs have occured under **Cam Cameron**: 55 vs. Oak. (11/11/12) and 48 (12/13/09 vs. Det.). (Baltimore also scored 48 on 12/19/05 vs. GB, prior to Cameron's arrival.)

• Baltimore's "O" posted a franchise-record 553 yards in 2011's Week 3 win at STL (9/25). The Ravens' Top 5 all-time single-game outputs have come during the **John Harbaugh/Cam Cameron** Era.

• During his time as coordinator, Baltimore has posted at least 30 points on 26 different occasions (including a team-record 55 in Week 10 vs. Oakland) and owns a 25-1 record in those games.

• Under Cameron, the Ravens have totaled at least 400 yards in a game 17 times, producing a 16-1 mark in those contests.

• The Ravens have piled up at least 375 total net yards 21 times since 2008, producing a 20-1 record in those games.

• The Ravens have rushed for at least 190 yards 11 times under Cameron (11-0 record). Baltimore is 29-2 when rushing for 125+ yards.

• In each of the past three full seasons (2009-11), **QB Joe Flacco** and Green Bay's Aaron Rodgers are the only NFL QBs to throw for at least 3,600 yards and 20 TDs while posting 12 INTs or less.





Ρ

Dean Pees, a nine-year NFL-coaching veteran, was promoted to defensive coordinator on Jan. 27 after guiding the Ravens' LBs for two seasons. He is the sixth "D" coordinator in franchise history. Pees, who was New England's "D" coordinator from 2006-09, now leads the Baltimore unit, which has finished as

the NFL's third-best scoring defense four-consecutive years (16.6 ppg in 2011). The four-straight years tie an NFL record for consecutive seasons of being in the Top 3 for points allowed.

Pees leads a unit that during the John Harbaugh Era (2008-12)...

• Has allowed the NFL's second-fewest points (16.9) and the third-fewest net yards (304.5) per game during this span.

COINTS PER GAME ALLOWED (Since 2008) 1. Pittsburgh 16.2 2. Baltimore 16.9 3. San Francisco 18.5	COUCHDOWNS ALLOWED Since 2008) 1. Pittsburgh 123 123 2. Baltimore 125 125 3. San Francisco 140 140
COTAL NET YARDS ALLOWED (Since 2008) 1. Pittsburgh 270.9 2. NY Jets 302.5 3. Baltimore 304.5	RUSHING TDS ALLOWED (Since 2008) 1. Pittsburgh
OPPONENT PASSER RATING (Since 2008) 1. Baltimore70.6 2. Green Bay73.1 3. Pittsburgh73.6	PASSING TDs ALLOWED (Since 2008) 1. Baltimore 75 Pittsburgh 75 3. NY Jets 84
INTERCEPTIONS (Since 2008) 1. Green Bay 119 2. Chicago 95 3. Bal./NE 93	INTERCEPTION TDS (Since 2008) 1. Green Bay 17 2. Chi./TB 14 4. Baltimore 13

2012 DEFENSIVE FACTS

The Ravens' "D" has allowed the NFL's fewest passing TDs (tied with Chi. & SF) this season. Baltimore also ranks No. 1 in red zone defense (TD% allowed) and has posted 9 take-aways on third down.

FEWEST PASS TDS	RED ZONE DEF. (TD%)	TURNOVERS FORCED
(2012 Season)	(2012 Season)	ON 3RD DOWN
1. Baltimore8 2. San Francisco 9 Seattle9	1. Baltimore	

"D" COORD. BREAKDOWN

Four "D" coordinators in Ravens history have gone on to become NFL head coaches: Marvin Lewis (1996-2001), Mike Nolan (2002-04), Rex Ryan (2005-08) and Chuck Pagano (2011). Former Jaguars head coach Jack Del Rio was the Ravens' LBs coach from 1999-2001, while Atlanta's Mike Smith also coached on the "D" from 1999-2002.

RAVENS DEFENSIVE COORDINATOR BREAKDOWN

D Coord. (Years)	G	Avg. <u>PPG</u>	Net <u>YPG</u>	Rush <u>YPG</u>	Pass <u>YPG</u>
Dean Pees (2012)	10	20.6	382.3	132.2	250.1
Chuck Pagano (2011)	16	16.6	288.9	92.6	196.3
Greg Mattison (2009-10)	32	16.6	309.7	93.6	216.1
Rex Ryan (2005-08)	64	17.6	277.8	84.0	193.8
Mike Nolan (2002-04)	48	18.8	302.0	103.7	198.3
Marvin Lewis (1996-2001)	96	19.0	304.0	93.0	211.0

OZZIE NEWSOME / PERSONNEL NOTES

WIZARD OF OZ



Ozzie Newsome's legacy is unlike any the game has seen. Known throughout all of sports as a premier leader, Newsome is a Hall of Fame player, the architect of Baltimore's Super Bowl XXXV championship team and an elite personnel evaluator who became the NFL's first African American general manager.

"Ozzie's credibility is what stands out the most," head coach John Harbaugh states. "And it's not just about what he has accomplished. To me, it's his commitment and focus while striving to do more."

OZZIE NEWSOME CAREER SNAPSHOT

- NFL's first African American General Manager (promoted in 2002)
- Architect of Ravens 2000 Super Bowl XXXV Championship Team
- NFL Executive of the Year (2000)
- Pro Football Hall of Fame (class of 1999)
- State of Alabama Hall of Fame (class of 1995)
- National Football Foundation College Hall of Fame and NCAA Hall of Fame (class of 1994)
- 13-Year NFL Tight End with Cleveland Browns (1978-90)
- Three-Time Pro Bowler (1981, 1984-85)
- Four-Time Cleveland Touchdown Club Offensive Player of the Year
- Current Member of Three Major NFL Policy-Making Committees: Competition, Diversity and Player Care Foundation Committees

FIRST-ROUND FINDS

Since moving to Baltimore in 1996, the Ravens, led by GM **Ozzie Newsome**, have had 17 drafts and selected 17 players in the first round. These picks have earned an amazing 51 combined Pro Bowls and several All-Rookie honors:

RAVENS FIRST-ROUND DRAFT PICKS

<u>Year</u>	<u>Name</u>	<u>Pick</u>	Pro Bowls
1996	T Jonathan Ogden*	4	11
1996	LB Ray Lewis*++	26	13
1997	LB Peter Boulware*	4	4
1998	CB Duane Starks*	10	
1999	CB Chris McAlister*	10	3
2000	RB Jamal Lewis*	5	1
2000	WR Travis Taylor	10	
2001	TE Todd Heap*	31	2
2002	S Ed Reed*+	24	8
2003	OLB Terrell Suggs*+	10	5
2003	QB Kyle Boller	19	
2005	WR Mark Clayton*	22	
2006	DT Haloti Ngata*	12	3
2007	G Ben Grubbs*	29	1
2008	QB Joe Flacco [^]	18	
2009	T Michael Oher*	23	
2011	CB Jimmy Smith	27	

* All-Rookie Team performer ^ Diet Pepsi Rookie of the Year (NFL.com Fan Vote) + NFL Defensive Player of the Year Awards

Top 10 Quick Hit:

• Of the seven players chosen in the Top 10 by Baltimore, five have earned Pro Bowl status. Two of those players – Peter Boulware and Terrell Suggs – also earned Defensive Rookie of the Year honors.

Late-Round Success Quick Hit:

• The Ravens have found gems late in the first round, including LB Ray Lewis (26th), TE Todd Heap (31st), S Ed Reed (24th), G Ben Grubbs (29th) and T Michael Oher (23rd).

NEWSOME'S NFL TREE

GM **Ozzie Newsome** also fosters a working environment that breeds standout coaches. By bringing in individuals who embrace the "Raven way," Newsome aims to create a synergy that manufactures success among scouts, coaches and players. As a result, Baltimore has had many assistants move on to become head coaches on the collegiate and NFL levels.

CURRENT HEAD COACHES ROOTED IN RAVENS ORGANIZATION

Head Coach (Team)

Kirk Ferentz (lowa)Asst. Head Coach/OfferMarvin Lewis (Bengals)Def. Coordinator (199Chuck Pagano (Colts)Def. Coordinator (200Rex Ryan (Jets)Asst. Head Coach/Def. CoJim Schwartz (Lions)Quality Control/DefeDavid Shaw (Stanford)Wide Receivers (2002Mike Smith (Falcons)Linebackers (1999-20Ken Whisenhunt (Cardinals)Tight Ends (1997-98)

Last Position Held w/ Ravens (Years) Asst. Head Coach/Offense (1996-98) Def. Coordinator (1996-2001) Def. Coordinator (2008-11) Asst. Head Coach/Def. Coord. (1999-2008) Quality Control/Defense (1996-98) Wide Receivers (2002-05) Linebackers (1999-2002) Tight Ends (1997-98)

Coaches Quick Hit:

• Other former Ravens assistants who became head coaches include Jack Del Rio (Jacksonville), Pat Hill (Fresno State), Hue Jackson (Oakland), Eric Mangini (NY Jets and Cleveland), Mike Nolan and Mike Singletary (San Francisco) and Rick Neuheisel (UCLA).

HOMEGROWN

The Ravens have had 29 different players earn Pro Bowl honors since the team's inception in 1996. Of those, 16 are homegrown players - 15 drafted and one signed as a rookie free agent:

RAVENS HOMEGROWN PRO BOWLERS

Year Drafted (Rd).	<u>Name</u>	<u>Pro Bowls</u>
1996 (1st)	LB Ray Lewis	13
1996 (1st)	T Jonathan Ogden	11
2002 (1st)	S Ed Reed	8
2003 (1st)	OLB Terrell Suggs	5
1997 (1st)	OLB Peter Boulware	4
1999 (1st)	CB Chris McAlister	3
2006 (1st)	DT Haloti Ngata	3
2001 (1st)	TE Todd Heap	2
1996 (5th)	WR/RS Jermaine Lewis	2
2007 (4th)	FB Le'Ron McClain	2
2008 (2nd)	RB Ray Rice	2
2000 (6th)	OLB Adalius Thomas	2
2007 (1st)	G Ben Grubbs	1
2000 (1st)	RB Jamal Lewis	1
2002 (RFA)	LB Bart Scott #	1
2007 (3rd)	G Marshal Yanda	1

Undrafted rookie free agent

Bold indicates 2011 Pro Bowler



PERSONNEL / TEAM NOTES

2011 PRO BOWL HIGHS

The Ravens had eight players named to the Pro Bowl for their performances during the 2011 season, tying for second most in the NFL and most in the AFC (New England).

MOST PRO BOWL HONOREES (2011 Season)

	1	,
<u>Rk.</u>	<u>Team</u>	Pro Bowlers
1.	San Francisco	9
2.	Baltimore	8
	New England	8
4.	Green Bay	7
5.	Chicago	6
	Denver	6
	Pittsburgh	6

12 PRO BOWLERS

The Ravens have 12 Pro Bowlers on their 2012 roster, including eight who were awarded All-Star honors in 2011: LB Ray Lewis (13th), S Ed Reed (eighth), OLB Terrell Suggs (fifth), DT Haloti Ngata (third), FB Vonta Leach (second), RB Ray Rice (second), ST Corey Graham (first - Chi.) and G Marshal Yanda (first).

PRO BOWLERS ON 2012 ROSTER (12)

ST Brendon Ayanbadejo (3) C Matt Birk (6) WR Anquan Boldin (3) ST Corey Graham (1)* FB Vonta Leach (2) LB Ray Lewis (13) T Bryant McKinnie (1) DT Haloti Ngata (3) S Ed Reed (8) RB Ray Rice (2) LB Terrell Suggs (5) G Marshal Yanda (1)

Bold: 2011 Pro Bowler * With Chicago in 2011

NFL'S TOP 100

It can be argued that the 100 best NFL players, as voted by the players in 2011, doesn't really represent the best. Maybe coaches or scouts have a different list. Certainly, there are reporters who compiled rankings of their own. Still, it's special for the Ravens to post seven players overall (tied with Phi. and SF for the NFL's most) – including five standouts in the Top 25.

THE NFL'S TOP 100 PLAYERS OF 2012 (NFL Players' Poll / NFL Network)

<u>NFL Rank</u>	<u>Player</u>	Position Ranking
9	DT Haloti Ngata	No. 1 defensive tackle
11	OLB Terrell Suggs	No. 2 linebacker
16	S Ed Reed	No. 1 safety
20	LB Ray Lewis	No. 3 linebacker
22	RB Ray Rice	No. 4 running back
45	FB Vonta Leach	No. 1 fullback
74	QB Joe Flacco	No. 11 quarterback

NOTE THE NEWSOME QUOTE

"Three guarantees in life: Death, taxes and the Ravens ruling the draft. General manager Ozzie Newsome, [assistant general manager] Eric DeCosta and a great scouting department comprise a front office that always seems to be three steps ahead."

- FoxSports.com's Adam Schein, 2010

WINNING WAYS

The Ravens are the only NFL team to win a playoff game in each of the past four full seasons – and the only NFL club to earn a postseason berth in each of those years (2008-11).



MOST NFL PLAYOFF BERTHS / PAST FOUR SEASONS Berths Team

Baltimore Ravens

Atlanta, Green Bay, Indianapolis, New England, New Orleans, Philadelphia, Pittsburgh

• The Ravens' five playoff wins over the past four seasons tie Pittsburgh for most in the NFL. Four of the Ravens' victories have come on the road, tying the Jets for the NFL's most.

• All four of the Ravens' playoffs losses over the past four seasons have come at the hands of the team that represented the AFC in the Super Bowl. One of those teams (2010 Steelers) captured the Super Bowl Championship.

• The Ravens have played an NFL-high 12 road playoff games since 2000. Baltimore's seven postseason road wins during this span are the most in the league.

20/20 CLUB

The Ravens' "20/20 Club" includes members of the team's personnel staff who started with the Ravens as young assistants and grew into evaluators with more input. The term "20/20" refers to hiring 20-year-olds for \$20,000. According to **Ozzie Newsome**: "The guys actually started when they were a little older than 20 and for more than \$20,000, but that's what we call them."

RAVENS "20/20 CLUB" GRADUATES (Current Personnel Staff)

<u>Name</u>	Joined Ravens	Current Title
George Kokinis (Cle.) 1991	Senior Personnel Asst.
Eric DeCosta	1996	Assistant General Manager
Joe Hortiz	1998	Director of College Scouting
Chad Alexander	1999	Asst. Dir. of Pro Personnel
Joe Douglas	2000	National Scout
Mark Azevedo	2005	Area Scout Southeast
David Blackburn	2007	Area Scout

ROOKIE FREE AGENT GEMS

The Ravens have a history of unearthing rookie free agent gems. On the current 53-man roster, Baltimore has 14 players who entered the NFL as rookie free agents. Of those 14, 10 were originally signed by the Ravens (listed below):

ORIGINAL RAVENS ROOKIE FREE AGENT SIGNINGS (On 2012 Active Roster)

2002: NT Ma'ake Kemoeatu*	2
2008: LB Jameel McClain*	2
2009: LB Dannell Ellerbe*	2
2010: LS Morgan Cox*	2
2010: LB Albert McClellan*	
2011: LB Josh Bynes	*

2011: DT Bryan Hall
2011: WR LaQuan Williams
2012: WR/RS Deonte Thompson
2012: K Justin Tucker*

* 2012 first-teamer/starter

BALTIMORE ⁄



RAVENS MILESTONES

CONSECUTIVE GAMES STARTED: CURRENT NFL STREAKS

CENTERS

QUARTERBACKS 1. Eli Manning (NYG) 129

4. Brad Meester (Jax.)68

5. Jonathan Goodwin (SF) . .64

- 2. Philip Rivers (SD)106 3. Joe Flacco (Bal.)74
- 5. Ryan (Atl.)/Sanchez (NYJ). .45

BALTIMORE'S IRONMEN

P Sam Koch currently owns the Ravens' active consecutive games played streak, seeing action in 106-straight contests, also having never missed a game in his career:

RAVENS CONSECUTIVE GAMES PLAYED / CURRENT STREAKS

<u>Rk.</u>	<u>Player</u>	<u>Games</u>
1.	Sam Koch	106
2.	Joe Flacco	74
	Jameel McClain	74

RAVENS CONSECUTIVE GAMES PLAYED / ALL-TIME STRFAKS

ONSECUTIVE GAINES PLAYED / ALL-TIME STREA				
<u>Rk.</u>	<u>Player</u>	<u>Games</u>	<u>Years</u>	
1.	Jarret Johnson	129	2003-11	
2.	Peter Boulware	111	1997-2003	
3.	Matt Stover	110	2002-08	
4.	Sam Koch	106	2006-present	
5.	Terrell Suggs	105	2003-09	

BIRK HITS 200

In Week 6's victory over Dallas (10/14), **C Matt Birk** played in his 200th-career game (now at 204). Birk has started 183 games in his career, including 106 consecutive. His 106-straight starts are the NFL's longest such active streak among centers.

Birk and **LB Ray Lewis** (228 games) are two of just 21 active players who have seen action in at least 200 career games.

JOE'S NEVER MISSED A GAME **74**

Consecutive starts by **QB Joe Flacco**, the second-most in team history. Former OLB Jarret Johnson (currently playing for San Diego) holds the all-time Ravens record with 80-straight starts.

MILESTONES IN REACH

WR ANQUAN BOLDIN

RUNNING BACKS

2. Steven Jackson (STL) . . .24

4. Michael Turner (Atl.) . . . 11

5. Three Players 10

• Boldin (755 catches for 9,871 yards) needs 129 receiving yards to reach the 10,000 milestone.

QB JOE FLACCO

• Flacco (93) is 7 TD passes shy of 100 in his career. Flacco (2,495 passing yards) needs 505 to reach 3,000 for the fourth-straight year.

• With 6 more starts, Flacco (74) will tie for the most consecutive starts in team history. (Former OLB Jarret Johnson is first with 80.)

LB RAY LEWIS

• Lewis, currently on IR - Designated to Return (arm), needs 28 INT return yards to pass Derrick Brooks (530) for the most all-time INT return yards by a LB. Lewis has 503 return yards on 31 INTs.

<u>S ED REED</u>

• Reed (60) needs 3 INTs to move past Dave Brown and Dick LeBeau for eighth most all time. Reed's 1,507 career INT return yards already stand as an NFL record, which he set in Week 1 vs. Cincy. (Reed has 3 thefts for 44 return yards this season.)

• Reed is tied with Everson Walls (3) for the most seasons leading the league in INTs and can become the first player in NFL history to lead the league in INTs four times.

<u>RB RAY RICE</u>

• Rice (7,646 career yards from scrimmage), needs 354 more yards to eclipse the 8,000 milestone.

• Rice (36 career TDs) needs 5 more to tie Todd Heap (41) for the second most in team history (Jamal Lewis is first with 47).

• Rice (31) needs 1 rushing TD to move past Willis McGahee (also 31) for second on the franchise's all-time list (Jamal Lewis - 45).

WR TORREY SMITH

• Smith (7 TD catches in 2012) needs 2 more to tie Derrick Alexander (1996 & 1997) for the second most in Ravens single-season history.

OLB TERRELL SUGGS

• Suggs (83.5) is 1.5 sacks shy of 85 for his career. He also needs 1 FF to hit the 30 milestone.

NFL'S TOP HOMEFIELD ADVANTAGE

This past October, *ESPN.com* named Baltimore's M&T Bank Stadium the "Toughest Stadium" in the NFL, ranking the Ravens as having the league's No. 1 homefield advantage.

NFL'S BEST HOMEFIELD ADVANTAGES (ESPN.com, 2012)

- 1. M&T Bank Stadium: Baltimore Ravens
- 2. Century Link Field: Seattle Seahawks
- 3. Lambeau Field: Green Bay Packers
- 4. Heinz Field: Pittsburgh Steelers
- 5. Sports Authority Field at Mile High: Denver Broncos







THAT M&T MAGIC

THE M&T ADVANTAGE

For the first time in team history, the Ravens went undefeated at home (8-0) in 2011, becoming just one of three NFL teams (GB and NO) to accomplish the feat last year. Under **John Harbaugh** (since 2008), the Ravens have won 23 of their last 24 regular season home games and are 32-5 in games played in Baltimore, including 5-0 this season.

NFL'S BEST REGULAR SEASON HOME RECORDS (John Harbaugh Era / Since 2008)

Rk. Team	<u>Record</u>	<u>Pct.</u>	
1. Baltimore Ravens	32-5	.865	
New England Patriots	32-5	.865	
3. Atlanta Falcons	31-6	.838	

HISTORY OF DOMINANCE

Simply put, the Ravens have been dominant at home since the day they arrived in Baltimore. Below are the Ravens' respective home records and corresponding NFL rankings during several periods.

RAVENS HOME RECORDS / NFL RANKINGS

<u>Time Period (Milestone)</u>	Record	NFL Rank
Since 2012 (This Season)	5-0	1t
Since 2010 (Past Two-Plus Years)	20-1	1
Since 2008 (John Harbaugh Arrival)	32-5	1t
Since 2000 (Super Bowl Season)	78-23	2
Since 1996 (Team's Inception)	93-39-1	4

M&T POINTS PRODUCTION

The Ravens have scored an average of 36.8 points per game at M&T Bank Stadium this season, ranking as the NFL's best mark among home teams. Baltimore has scored at least 31 points in four of five home games this season and at least 44 in two contests.

POINTS PER GAME AT HOME (2012 Season)

	(
<u>Rk.</u>	<u>Team</u>	<u>G</u>	<u>Points</u>	Points/Game
1.	Baltimore Ravens	5	184	36.8
2.	New England Patriots	5	174	34.8
3.	Houston Texans	6	199	33.2
4.	Denver Broncos	5	157	31.4
5.	NO/NYG	5	146	29.2

Ravens Post 55 in Week 10:

• The Ravens scored 55 points in Week 10's win over Oakland at M&T Bank Stadium, marking their highest scoring output in franchise history.

CHARM CITY RUSH

Since 2008, Baltimore has rushed for 134.8 yards per game at home (fifth most in NFL among home teams) and an NFL-high 51 TDs.

RUSHING YARDS PER GAME AT HOME (Since 2008)

	(Since 2008)				
<u>Rk.</u>	<u>Team</u>	<u>Att.</u>	<u>Yds.</u>	<u>TDs</u>	<u>YPG</u>
1.	Minnesota Vikings	1,152	5,428	39	142.8
2.	Carolina Panthers	1,134	5,326	41	140.2
3.	Kansas City Chiefs	1,102	5,117	23	138.3
4.	New England Patriots	1,132	5,028	49	135.9
5.	Baltimore Ravens	1,215	4,988	51	134.8

ΗΟΤ ΑΤ ΗΟΜΕ

The Ravens have been dominant at home during the **John Harbaugh** Era (2008-12), winning 15-straight contests and 23 of their last 24 at M&T Bank Stadium. Baltimore's 15-game home winning streak currently ranks as the NFL's longest. Additionally, it's the longest home mark in Ravens history.

NFL'S LONGEST HOME WINNING STREAKS (Active Streaks)

<u>Rk.</u>	<u>Team</u>	<u>Games</u>
1.	Baltimore Ravens	15
2.	Atlanta Falcons	9
3.	Seattle Seahawks	5
4.	GB/NE	4

AT HOME UNDER HARBS

14.4

Points per game Baltimore has permitted at home since 2008, the NFL's best defensive mark. (Pittsburgh is second at 14.5 ppg.)

53

Interceptions by the Ravens at home since 2008, ranking as the NFL's second most at home (GB is first with 63).

65.7

Passer rating the Ravens have forced for opposing QBs at M&T Bank Stadium since 2008, the NFL's top defensive mark.

285.6

Yards per game the Ravens' defense has permitted at home since 2008, ranking as the NFL's third-stingiest average during that span (Pit. is first at 265.0 ypg & NYJ second at 282.0 ypg).

1,001-534

Ratio the Ravens have outscored opponents at home since 2008, limiting foes to 14.4 points per game. In their 32 wins during this span, the margin of victory has been 14.6 ppg.

M&T BANK SECURITY

The Ravens' "D" has been stout at home for many seasons. Since the 2003 campaign, Baltimore ranks first in fewest points allowed per game among NFL home teams. The Ravens also have the most INTs (113) and have posted the second-most sacks (213).

BEST NFL DEFENSES AT HOME (Since 2003)

TOTAL DEFENSE (Fewest Yards Allowed) 1. Pittsburgh273.1	POINTS PER GAME (Fewest Allowed) 1. Baltimore15.3
2. Baltimore 282.9 3. NY Jets 300.7	2. Pittsburgh 16.0 3. New England 16.4
INTERCEPTIONS (Most in NFL)	SACKS (Most in NFL)

RAVENS DEFENSIVE NOTES

OVER A DECADE OF DOMINANCE

Dating back to their 2000 Super Bowl-winning season, the Ravens' stout "D" ranks in the Top 3 in most significant categories.

TOTAL DEFENSE (Yards Allowed Since 2000) 1. Pittsburgh	POINTS PER GAME (Fewest Allowed Since 2000) 1. Pittsburgh 17.0 2. Baltimore 17.1 3. New England 18.7
TAKE-AWAYS (Most Since 2000) 1. Baltimore	RUSHING YARDS/GAME (Fewest Allowed Since 2000) 1. Pittsburgh 2. Baltimore 3. San Diego
3RD-DOWN CONV. PCT. (Pct. Since 2000) 1. Philadelphia 34.5 2. Baltimore 34.6 3. Chicago 34.9	OPPONENT QB RATING (Lowest Since 2000) 1. Baltimore 71.1 2. Pittsburgh 74.2 3. Tampa Bay 75.6
INTERCEPTIONS (Most Since 2000) 1. Green Bay 265	INTERCEPTION TDs (Most Since 2000) 1. Green Bay

NFL-RECORD RUN "D"

The Ravens have held opponents to under 4.0 yards per rush in each year of their existence (an amazing 16-straight seasons), ranking as the longest streak in NFL history.

MOST CONSECUTIVE SEASONS ALLOWING LESS THAN 4 YARDS PER RUSH

<u>Team</u>	<u>Seasons</u>	<u>Years</u>
Baltimore Ravens	16	1996-2011
Buffalo Bills	15	1986-2000
Dallas Cowboys	15	1964-78

Longest Active in Top 5:

• The Ravens own the NFL's longest active streak of ranking in the Top 5 in run defense (yards allowed per game), doing so for six-straight seasons. This season, the Ravens have allowed 4.0 yards per carry.

LIMITING THE 100s

Dating back to the 1999 season, the Ravens have allowed the second-fewest 100-yard rushers (29) in the NFL. (Pittsburgh ranks first with 26.) The top teams stack up as follows:

100-YARD RUSHERS ALLOWED (Since 1999)

<u>Rk.</u>	<u>Team</u>	100-Yard Rushers
1.	Pittsburgh Steelers	26
2.	Baltimore Ravens	29
3.	San Diego Chargers	39

Rush "D" Quick Hits:

• Baltimore has allowed only 11 100-yard RBs in its last 93 games & 13 in the past 110 games (last was Cleveland's Trent Richardson, 105, on 11/4/12).

• From 12/17/06 to 10/4/09, the Ravens produced a 39-game streak without permitting a 100-yard rusher.

RECORD OF TOP THREE "3s

The Ravens' defense has allowed the third-fewest points in the NFL each of the last four full seasons - the best stretch in team history – also tying an NFL record. Since the 1970 merger, only four other teams have achieved an impressive streak such as this.

CONSECUTIVE SEASONS W/ TOP THREE SCORING DEFENSE (Since 1970 Merger)

<u>Team</u> Baltimore Ravens	Consec. <u>Seasons</u> 4	<u>Years</u> 2008-11
Dallas Cowboys	4	1993-96
Los Angeles Rams	4	1974-77
Minnesota Vikings	4	1973-76
San Francisco 49ers	4	1984-87

TOP 10 STREAK

Baltimore has finished in the Top 10 in total defense (yards allowed) nine-straight seasons. Since the 1970 merger, only six teams have produced at least eight-consecutive seasons with a Top 10 defense. Baltimore (9) and Pittsburgh (12) boast the NFL's longest active streaks of ranking in the Top 10.

CONSECUTIVE SEASONS W/ A TOP 10 DEFENSE (Since 1970 Merger)

<u>Team</u>	Consec. <u>Seasons</u>	<u>Years</u>
Pittsburgh Steelers	12	2000-11
Dallas Cowboys	10	1970-79
Baltimore Ravens	9	2003-11
Los Angeles Rams	9	1973-81
Tampa Bay Buccaneers	9	1997-2005
Pittsburgh Steelers	8	1972-79

AN OFFENSIVE DEFENSE

Since 1996, the Ravens have posted 52 defensive TDs, scoring at least one in each year of their existence (including 2 pick-6's this season). Baltimore is 41-7 all time when tallying a D-TD. Since 2003, the Ravens tie for the NFL's most D-TDs (GB - 39), earning a 30-5 mark.

NFL	DEFENSIVE TOUCH (Since 2003)	DOWNS	INTERCEPTION TDs (Since 2003)
<u>Rk.</u>	<u>Team</u>	D-TDs	1. Baltimore
1.	Baltimore Ravens	39	2. Green Bay 28
	Green Bay Packers	39	3. Chicago
3.	Chicago Bears	33	5. cilicago 20

SHUTOUT CITY

Since 2000, Baltimore's "D" has registered the NFL's most shutouts, blanking opponents nine times. The Ravens' last shutout came on Nov. 16, 2009 in a 16-0 win at Cleveland on Monday Night Football.

NFL SHUTOUT LEADERS (Since 2000)

	(51100 2000)				
<u>Rk.</u>	<u>Team</u>	<u>Shutouts</u>			
1.	Baltimore Ravens	9			
2.	Pittsburgh Steelers	8			
3.	New England Patriots	7			
	San Francisco	7			
	Seattle Seahawks	7			
	Tampa Bay Buccaneers	7			

BIG-PLAY OFFENSE

The Ravens have produced 45 plays of 20-or-more yards this season, tying for the NFL's fifth most entering Week 12. Baltimore also has 41 passing plays of at least 20 yards, tying for third in the league.

BIG-PLAY PRODUCTION: PLAYS OF 20+ YARDS (2012 Season)

	(2012 Season)						
<u>Rk.</u>]	Team	20+ <u>Plays</u>	20+ <u>TDs</u>	20+ <u>Passes</u>	20+ Pass <u>TDs</u>	20+ <u>Runs</u>	20+ Run <u>TDs</u>
1.	Denver	49	7	44	7	5	0
2.	Indianapolis	48	4	45	4	3	0
3.	New Orleans	47	13	39	10	8	3
(Oakland	47	7	41	6	6	1
5. I	Baltimore	45	6	41	6	4	0
(Carolina	45	4	36	3	9	1
`	Washington	45	9	33	7	12	2

AIRBORNE ASSAULT

The Ravens have racked up 41 plays of 20-or-more yards through the air this season. Here is the breakdown of those bombs, which have been distributed to eight different players:

RAVENS WITH CATCHES OF 20+ YARDS (2012 Season)

	•	,		
<u>Player</u>	Pos.	20+ Catches	<u>20+ TDs</u>	YPC Avg.
Anquan Boldin	WR	11	1	13.1
Torrey Smith	WR	10	3	17.3
Jacoby Jones	WR	6	1	15.1
Dennis Pitta	TE	5	1	10.0
Ray Rice	RB	4	0	8.4
Ed Dickson	TE	2	0	10.9
Tandon Doss	WR	2	0	21.5
Deonte Thompson	WR	1	0	25.0

RAVENS "O" FINISHES

8

Touchdowns the Ravens have scored on 29 drives that began inside their own 20-yard line, ranking as the NFL's third-most TDs. (NE is first with 11 & NO second with 9.)

21

Touchdown drives of 60-or-more yards by the Ravens this season, ranking as the NFL's fourth most.

92.3%

Goal-to-go touchdown success rate by the Ravens, ranking as the NFL's top average entering Week 12. The Ravens have scored 12 TDs on 13 goal-to-goal situations.

GROUND IT OUT

The Ravens have rushed for the NFL's fifth-most yards per game (126.9) since 2008, also adding the third-most rushing TDs (80).

NFL RUSHING BREAKDOWN (Since 2008 / John Harbaugh Era)

(onice zood / bonn handadgir zid)				
RUSHING YARDS PER GAME		MOST RUSHING	6 TDS	
<u>Rk. Team</u> Y	'PG	<u>Rk. Team</u>	<u>TDs</u>	
1. Carolina Panthers 13	38.8	 New England Pat 	triots93	
2. Minnesota Vikings 13	35.4	2. Carolina Panther	s91	
3. New York Jets 13	33.9	3. Baltimore Raver	ns 80	
4. Kansas City Chiefs 13	31.3	Houston Texans	79	
5. Baltimore Ravens 12	26.9	New York Giants	79	

A FRANCHISE RECORD

In Week 10's win vs. Oak., Baltimore's 55 points set a single-game franchise record and also rank as the second most by a team in the NFL this season. The Ravens' previous scoring record was 48 points, accomplished twice before: 12/13/09 vs. Det. and 12/19/05 vs. GB.

RAVENS SINGLE-GAME POINTS (Franchise History)			MOST SINGLE-G (2012 Se	
55 1 48 1 48 1	Game 11/11/12 vs. Oak. 12/13/09 vs. Det. 12/19/05 vs. GB Four times	W, 48-3	Rk. Team Pts. 1. New England 59 59 2. Baltimore 55 3. New England 52 51 4. Chicago 51	11/11 vs. Oak. 9/30 at Buf.

TOP 5 "O" OUTPUTS

In Week 3's win over New England, Baltimore's offense registered 503 yards of total offense (121 rushing and 382 passing), marking the third-highest output in team history. Impressively, the Ravens' Top 5 all-time single-game outputs have come during the **John Harbaugh/Cam Cameron** Era (since 2008).

RAVENS TOP TOTAL NET YARDS (Single-Game History)

<u>Yards</u>	Game/Date	<u>Results</u>
553	9/25/11 at STL	W, 37-7
548	12/13/09 vs. Det.	W, 48-3
503	9/23/12 vs. NE	W, 31-30
501	9/13/09 vs. KC	W, 38-24
479	9/27/09 vs. Cle.	W, 34-3

OFFENSE EXPLODES

From Weeks 3-4, the Ravens produced 941 total yards of offense (503 vs. NE and 438 vs. Cle.). The 941 mark the most total yards Baltimore has registered in consecutive games in franchise history. Against the Browns (9/27), it also marked just the second time in team history that the Ravens tallied 400-or-more yards in consecutive games:

BACK-TO-BACK GAMES W/ 400-PLUS YARDS OF OFFENSE (Ravens History)

<u>Year</u>	<u>First Game (Yards)</u>	Second Game (Yards)
2012	Sept. 23 vs. NE (503)	Sept. 27 vs. Cle. (438)
2000	Nov. 19 vs. Dal. (479)	Nov. 26 vs. Cle. (461)

300, 100 & 100

In Week 3's 31-30 victory vs. New England, the Ravens' offense produced a 300-yard passer, 100-yard rusher and 100-yard receiver for just the fifth time in franchise history.

300-YARD PASSER/100-YARD RUSHER/100-YARD RECEIVER (Ravens Single-Game History)

<u>Game</u>	300 Passer	<u>100 Rusher</u>	100 Receiver
09/23/12 vs. NE	J. Flacco-382	R. Rice-101	T. Smith-127
10/16/11 vs. Hou.	J. Flacco-305	R. Rice-101	A. Boldin-132
11/23/03 vs. Sea.	A. Wright-319	J. Lewis-117	M. Robinson-131
10/19/03 at Cin.	K. Boller-302	J. Lewis-101	T. Heap-129
			T. Taylor-138
12/5/99 vs. Ten.	T. Banks-332	P. Holmes-100	Q. Ismail-113

ALL-TIME WIN/LOSS

NFL

REGULAR SEASON RECORDS

	Overall Record	llomo	A
Overall	Overall Record	Home	Away
In M&T Bank Stadium (since 1998)			
Coached by Ted Marchibroda	16-31-1	11-12-1	5-19
Coached by Brian Billick	80-64		
Coached by John Harbaugh	52-22	32-5	
vs. AFC Teams			
vs. AFC North (AFC Central)			
vs. AFC East			
vs. AFC South			
vs. AFC West			
vs. NFC Teams			
vs. NFC North (NFC Central)			0-4 (0-4)
vs. NFC East			
vs. NFC South			
vs. NFC West			
On Monday Night Football - ABC/ESPN			
On NBC/ESPN - Sunday Night	13-12		
On NFL Network			
In Overtime			
Ravens Shutout Wins			
In Season Openers			
Indoors			
Note: Baltimore has played in Houston's Reliant			
Two of those games at Reliant Stadium (12/13/1	,	oof was closed, meaning those games were "i	indoors," while the other
games are considered "outdoors" due to open ro			
In August			
In September			
In October	29-35		
In November			
In December			
In January			

RAVENS TRENDS

<u>Team</u> <u>Since 2000</u> <u>Since 2008</u> <u>2012</u>	<u>Offense</u> <u>Since 2000</u> <u>Since 2008</u> <u>2012</u>
Team Since 2000 Since 2008 2012 Record	Scoring 20 or more points
vs. AFC North (since 2002) 39-25 21-7 4-0	Scoring 30 or more points
vs. AFC	Having 20 or more first downs 51-27 29-8 4-0
vs. NFC 1-1	
Home	Totaling 350 or more net yards 54-19 29-4 4-0
Away	At least 35 minutes time of poss 32-3 12-1 0-0
On grass	Rushing for 150 or more yards 42-9 17-1 0-0
Artificial turf	When not throwing an INT 70-11
Outdoors	With a 100-yard rusher 45-15 17-2 2-0
Indoors	Without a 100-yard rusher
September	With a 100-yard receiver. 26-12. 13-5 2-0
October	
November	Without a 100-yard receiver
January	With a 300-yard passer 13-6 10-1 3-0
Leading at halftime	Without a 300-yard passer 111-72 42-21 5-2
Trailing at halftime	Defense Since 2000 Since 2008 2012
Tied at halftime	When scoring a defensive TD
Tied after 3 quarters	
Leading After 3 quarters 106-9 48-7 7-0	When returning an INT for a TD 29-2 11-1 2-0
Trailing after 3 quarters 16-62 3-16 1-1	When returning a fumble for a TD 7-3 2-1 0-0
Decided by 7 points or less 49-39 18-15 5-1	Recording 3 or more sacks
Decided by 3 points or less 26-23 10-9 4-1	Holding opp. under 250 net yards 36-3 20-3 0-0
When scoring first 6-1	Holding opp. under 21 points
When not scoring first	Holding opp. under 15 points
Positive or even turnover ratio 107-22 43-9 7-1	Allowing a 100-yard rusher
Negative turnover ratio 17-57 9-13 1-1	Not allowing a 100-yard rusher 110-63 46-17 6-2
Winning penalty ratio	
Losing penalty ratio	Allowing a 100-yard receiver
Overtime	Not allowing a 100-yard receiver 99-54 43-15 7-1
When returning a KOR for a TD 4-1	Allowing a 300-yard passer
When returning a PR for a TD 6-2 2-0 1-0	Not allowing a 300-yard passer 105-67 41-19 5-1

DEFENSIVE PLAYER NOTES

THE ULTIMATE LB



Thirteen-time Pro Bowl **LB Ray Lewis** sustained a triceps injury in Week 6's win over Dallas and has been placed on Injured Reserve - Designated for Return. In six games, he totaled 57 tackles, adding 1 sack, 1 PD, 1 FR and 1 FF. Lewis, who has played in 228 career contests, is Baltimore's all-time tackle

king (2,643 stops). He also has the most FRs (20), second-most INTs (31) and second-most FFs (20) in team history, leading a Ravens' "D" that has ranked in the Top 10 (yards allowed) nine-straight seasons.

RAVENS CAREER DEFENSIVE RECORDS (All-Time History)

TACKLES-

1. Ray Lewis (1996-present)	2,643
2. Kelly Gregg (2001-2010)	. 721
3. Terrell Suggs (2003-present)	. 673
4. Ed Reed (2002-present)	. 643
5. Jamie Sharper (1997-2001)	. 522

INTERCEPTIONS —

1. Ed Reed (2002-present)	60
2. Ray Lewis (1996-present)	31
3. Chris McAlister (1999-2008)	26
4. Duane Starks (1998-2001)	20
Rod Woodson (1998-2001)	20

FUMBLES RECOVERED —

1.	Ray Lewis (1996-present)	20
2.	Terrell Suggs (2003-present)	11
3.	Ed Reed (2002-present)	9

TACKLE MACHINE

LB Ray Lewis (17th NFL season) is the league's active career tackles leader. Lewis, who has played in 228 games, is one of only two active players to hit the 2,000-tackle milestone. In 2011, Lewis led the Ravens in tackles (95) for the 14th time in his career. He has tallied at least 130 stops 13 times.

NFL CAREER TACKLE LEADERS (Active Players)

<u>Rk.</u>	Player (Year Entered NFL)	Tackles	<u>Games</u>
1.	Ray Lewis (1996)	2,643	228
2.	London Fletcher (1998)	2,306	234
3.	Keith Brooking (1998)	1,862	219
4.	Brian Urlacher (2000)	1,714	180
5.	Mike Peterson (1999)	1,610	192

AN ELITE NFL CLUB

In 2011's Week 6 win over Houston, **LB Ray Lewis** became the only player in NFL history to record 40 sacks and 30 INTs in a career.

NFL PLAYERS W/ 30+ SACKS & 25+ INTs (NFL History)

<u>Player</u>	<u>Games</u>	<u>Sacks</u>	<u>INTs</u>	
Ray Lewis (1996-present)	228	41.5	31	
Rodney Harrison (1994-2008)	186	30.5	34	
William Thomas (1991-2001)	172	37.0	27	

'BACKER THEFTS

LB Ray Lewis is the NFL's active INT leader among linebackers, posting 31 picks during his career. Lewis ranks sixth all time in INTs by a linebacker, passing Sam Huff (30) in Week 1 of the 2011 season. He is 1 INT shy of tying Nick Buoniconti, Jack Ham and Lee Roy Jordan for third all time by a linebacker.

LINEBACKER INTERCEPTION LEADERS (Active Players)

<u>Rk.</u>	<u> Player (Team)</u>	<u>INTs</u>	<u>Yards</u>	<u>TDs</u>
1.	Ray Lewis (Bal.)	31	503	3
2.	Brian Urlacher (Chi.)	22	324	2
3.	London Fletcher (Was.)	19	139	2
	Mike Peterson (Atl.)	19	272	1
	Takeo Spikes (SD)	19	276	3

TAKE IT AWAY

LB Ray Lewis (17 NFL seasons) currently stands as the NFL's longest-tenured defensive player still playing with his original team. Additionally, Lewis' 50 career take-aways rank second all time among linebackers, with only Hall of Famer Jack Ham (53: 32 INTs and 21 FRs) producing more.

MOST CAREER TAKE-AWAYS BY A LINEBACKER (Since 1970 Merger)

<u>Rk.</u>	<u>Player</u>	Take-Aways	<u>INTs</u>	<u>FRs</u>
1.	Jack Ham	53	32	21
2.	Ray Lewis	50	31	19*
3.	Stan White	48	34	14

*Has 20 career overall FRs, but 1 came after teammate Jamie Sharper fumbled an INT that Lewis would then recover; thus, Lewis has 19 *FR take-aways*.

TANGLED IN THE WEBB



Ravens **CB/RS Lardarius Webb**, currently on IR, will miss the rest of the season after tearing his ACL on 10/14 vs. Dallas. Webb produced a career year in 2011, becoming the NFL's only player last season to have an INT-TD & a PR-TD. Webb also tied to post the NFL's fourth-most pass breakups (20), finishing

with a career-best 68 tackles and a team-high 5 INTs.

NFL'S MOST PASSES DEFENSED / 2011 SEASON

<u>Rk.</u>	<u> Player (Team)</u>	PD	<u>INTs</u>
1.	Brandon Browner (Sea.)	23	6
2.	Tramon Williams (GB)	22	4
3.	Darrelle Revis (NYJ)	21	4
4.	Lardarius Webb (Bal.)	20	5
	Brandon Flowers (KC)	20	4

CARY LEADS AFC



Entering Week 12, Ravens **CB Cary Williams** is tied for the AFC lead in INTs (with three other players) and ties fourth overall in the NFL. The fifth-year veteran, who became a full-time starter for Baltimore in 2011, helps lead a defense that has permitted an NFL-low 8 passing TDs during the 2012 campaign.

AFC INTERCEPTION LEADERS / 2012 SEASON

1. Cary Williams (Bal.) - 4 Kareem Jackson (Hou.) - 4 Jairus Byrd (Buf.) - 4 Tavon Wilson (NE) - 4

DEFENSIVE PLAYER NOTES

A DANGEROUS REED



Eight-time Pro Bowl S Ed Reed has tallied 60 INTs during his career - the most in Ravens history and the NFL since he entered the league in 2002. Among active players, Reed's career INTs also rank first, while his 1,507 return yards are an NFL record, which he set in Week 1's win over Cincy.

NFL CAREER INTERCEPTION LEADERS (Active Players)

() (i		,				
<u>Rk. Player (Team)</u>	<u>G</u>	<u>INT</u>	<u>Yds</u>	<u>Avg.</u>	Lg	<u>TD</u>
1. Ed Reed (Bal.)	154	60	1,507	25.1	107t	7
2. Charles Woodson (GB)	206	55	896	16.3	62t	11
3. Champ Bailey (Den.)	204	51	446	8.7	70t	4
4. Asante Samuel (Atl.)	141	47	709	15.1	79t	6
5. Ronde Barber (TB)	235	46	895	19.5	78t	8

Reed Quick Hits: Of his 60 career INTs...

• 37 have come in the second half (most in the NFL since '02) and 23 in the fourth quarter (most in the NFL since '02).

• When Reed records an INT, the Ravens own a 37-11 record. When he makes 2 INTs in a game, Baltimore is 12-0 (13-0 including playoffs).

• 25 have come on third down, the NFL's most among active players on that particular down.

• Reed's 8-career playoff INTs rank as the most among active players. He had 1 theft in the 2011 Divisional win over Houston (1/15/12).

NFL RECORD-HOLDER

In Week 1 vs. Cincinnati, S Ed Reed became the NFL's all-time leader in INT return yards, passing Hall of Famer Rod Woodson for the most ever. Reed returned the 58th pick of his career for 34 yards, upping his all-time total to 1,497 yards. Reed has 3 thefts this season, equaling 44 return yards, which have increased his career total to 60 INTs for 1,507 return yards.

CAREER INTERCEPTION YARDS LEADERS (NFL History)

<u>Rk. Player</u> 1. Ed Reed	<u>G</u> 154	<u>INT</u> 60	<u>Yds</u> 1,507		_	<u>TD</u> 7
2. Rod Woodson	238	71	1,483	20.9	98t	12
3. Darren Sharper	205	63	1,412	22.4	99t	11
4. Deion Sanders	188	53	1,331	25.1	93t	9
5. Emlen Tunnell	167	79	1,282	16.2	55t	4

PREMIER PLAYMAKER

S Ed Reed's 60 career INTs rank first among active players since he entered the NFL in 2002. Additionally, his 1,507 return yards stand first, while he's tied (Deion Sanders) for the best return average ever.

NFL INTERCEPTIONS (Since 2002)			INT RETUR (NFL History)			-
<u>Rk. Name</u>	<u>INTs</u>	<u>Yards</u>	<u>Rk. Name</u>	Avg.	<u>INTs</u>	<u>Yards</u>
1. Ed Reed	60	1,507	1. Ed Reed	25.1	60	1,507
2. Asante Samuel	47	709	Deion Sanders	25.1	53	1,331
3. Charles Woodsor	n 44	663	3. Glen Edwards	24.6	39	961



REED'S TDS

S Ed Reed has scored 14 TDs in his career (including playoffs). Amazingly, Reed is the only player in NFL history to score return TDs off a punt return, blocked punt, INT and fumble recovery.

ED REED'S CAREER TOUCHDOWNS

Date/Game	<u>Result</u>	<u>Touchdown</u>
09/10/12 vs. Cin.	W	34-yard INT return
10/11/09 vs. Cin.	L	52-yard INT return
1/4/09 at Mia. (WC)	W	64-yard INT return
12/7/08 vs. Was.	W	22-yard FR return
11/23/08 vs. Phi.	W	107-yard INT return*
9/21/08 vs. Cle.	W	32-yard INT return
9/10/07 at Cin.	L	63-yard punt return
11/5/06 vs. Cin.	W	25-yard INT return
11/7/04 vs. Cle.	W	106-yard INT return
10/10/04 at Was.	W	22-yard FR return
11/23/03 vs. Sea.	W	16-yard punt block return
10/12/03 at Ari.	W	22-yard punt block return
9/14/03 vs. Cle.	W	54-yard INT return
11/24/02 vs. Ten.	W	11-yard punt block return
* NFL Record Italics	indicates (postseason

SCORING THEFTS

S Ed Reed has posted 9 regular season defensive touchdowns during his career. Reed's 9 "D-TDs" are the most in Ravens franchise history, while his 7 INT-TDs also rank first.

RAVENS REGULAR SEASON DEFENSIVE TOUCHDOWNS (Career Leaders)

(Career Leaders)					
<u>INTs</u>	<u>FRs</u>	<u>Total</u>			
7	2	9			
5	1	6			
5	0	5			
2	3	5			
	<u>INTs</u> 7 5 5	INTs FRs 7 2 5 1 5 0			

DUAL-INT GAMES

S Ed Reed registered the 12th dual-INT game (13th including playoffs) of his career in 2011's Week 1 win vs. Pittsburgh. Reed owns the most such games among players who began their careers in the Super Bowl Era (since 1966).

MOST GAMES WITH 2+ INTERCEPTIONS (Players Who Began Career in Super Bowl Era)

<u>Player</u>	2+ INT Games
Ed Reed	12
Ronnie Lott	11
Lem Barney	9
Dave Brown	9
Everson Walls	9

GOING THE DISTANCE

LONGEST INTERCEPTION RETURNS (NEL History)

<u>Rk.</u>	<u>Player</u>	<u>Yards</u>	Date/Game
1.	Ed Reed	107t	11/23/08 vs. Phi.
2.	Ed Reed	106t	11/7/04 vs. Cle.
3.	Vencie Glenn	103t	11/29/87 vs. Den.
	Louis Oliver	103t	10/4/92 at Buf.

DEFENSIVE PLAYER NOTES

DEFENSIVE PLAYER OF THE YEAR



OLB Terrell Suggs, the 2011 AP Defensive Player of the Year, returned for his first game of the season in Week 7 vs. Houston after tearing his Achilles this past April. He posted 4 tackles, 1 sack and 1 PD in his season debut, after finishing with a career-high 14 sacks in 2011. Suggs, who also forced an NFL-

Sacks

83.5

38.5

high 7 fumbles last year - setting a career high and a Ravens' single-season record – ranks third in Ravens single-season sacks history. His 14 sacks in 2011 also ranked first in the AFC and tied San Francisco's Aldon Smith for fifth in the NFL.

RAVENS ALL-TIME SACKS (Career Leaders)

Rk. Player (Years)

- 1. Terrell Suggs (2003-present)
- 2. Peter Boulware (1997-2005)
- 70.0 3. Michael McCrary (1997-2002) 51.0 41.5
- 4. Ray Lewis (1996-present)
- 5. Adalius Thomas (2000-06)

AFC SACKS LEADERS	RAVENS SACKS LEADERS
(2011 Season)	(Single-Season Records)
 Terrell Suggs (Bal.) 14 Tamba Hali (KC) 12 Connor Barwin (Hou.) 11.5 Von Miller (Den.) 11.5 	1. Peter Boulware (2001) 15 2. Michael McCrary (1998) 14.5 3. Terrell Suggs (2011) 14 4. Trevor Pryce (2006) 13

HOT OFF THE EDGE

Since entering the NFL in 2003, OLB Terrell Suggs' 83.5 sacks rank seventh among active players, while his 618 yards lost stand sixth. Suggs had a team-, career- and AFC-high 14 sacks in 2011 and has posted 1 in four games this season.

NFL ACTIVE SACKS LEADERS (Since 2003)

<u>Rk.</u>	Player	Sacks	<u>Yards</u>
1.	Jared Allen (Min.)	112	710.5
2.	DeMarcus Ware (Dal.)	109.5	703
3.	Julius Peppers (Car.)	94	569
4.	John Abraham (Atl.)	93.5	630
5.	Dwight Freeney (Ind.)	91.5	671
6.	Robert Mathis (Ind.)	89.5	645
7.	Terrell Suggs (Bal.)	83.5	618
8.	Osi Umenyiora (NYG)	73	505.5
9.	Trent Cole (Phi.)	69.5	518.5

Suggs Quick Hits:

• Suggs' 13.5 career sacks (regular season) vs. the Steelers are the most he has against any opponent and the most any active NFL player has compiled vs. Pittsburgh.

• The Ravens are 50-18 all time when Suggs records a sack.

• Baltimore is 13-1 when he tallies 2 or more sacks during his career.

RAVENS FORCED FUMBLES (Career Leaders)	RAVENS FUMBLE RECOVERIES (Career Leaders)
1. Terrell Suggs 29	1. Ray Lewis 20
2. Ray Lewis 20	2. Terrell Suggs 11
3. Adalius Thomas 15	3. Ed Reed 9

THE DOMINANT DT



One of the NFL's most disruptive forces, DT Haloti Ngata was named to his third Pro Bowl (as a starter) in 2011. Perhaps the NFL's most athletic DT, Ngata stops the run (430 career tackles), rushes the passer (21 career sacks) and even drops into coverage (3 career INTs). In Week 11's win at Pittsburgh, he had 5

tackles and 1 sack (-10 yards), helping hold the Steelers to 10 points.

Baltimore has a history of strong run defense, and with Ngata's help the past several seasons, has upheld its stout legacy on the ground.

RAVENS RUSHING DEFENSE RANKINGS (Past Six Full Seasons/Since Ngata Entered NFL)

Yards Per Ga	me Allowed	Avg. Per Pla	ay Allowed
<u>Total</u>	<u>Rank</u>	<u>Total</u>	<u>Rank</u>
92.6	2nd	3.5	2nd
93.9	5th	3.9	8th
93.3	5th	3.4	1st
81.4	3rd	3.6	5th
79.3	2nd	2.8	1st
75.9	2nd	3.3	2nd
	<u>Total</u> 92.6 93.9 93.3 81.4 79.3	TotalRank92.62nd93.95th93.35th81.43rd79.32nd	TotalRankTotal92.62nd3.593.95th3.993.35th3.481.43rd3.679.32nd2.8

"NGATA" ON US

Dating back to 2006, when DT Haloti Ngata entered the NFL, the Ravens have allowed the NFL's second-fewest rushing TDs (50) and the NFL's third-fewest rushing yards per game (90.0 ypg).

RUSHING TOUCHDOWN (Fewest Allowed Since 200	-
1. Pittsburgh4	ł/
2. Baltimore 5	51
3. Minnesota5	58

RUSHING YARDS PER GA (Fewest Allowed Since 20	
1. Pittsburgh 8	35.6
2. Minnesota8	37.3
3. Baltimore9	0.4

NGATA SCORES

In the 2011 Week 3 win at St. Louis, DT Haloti Ngata scooped up a Sam Bradford fumble and returned it 28 yards for his firstcareer TD. Ngata's scamper is the third-longest FR-TD in Ravens history, shy of OLB Adalius Thomas' 57- and 35-yarders.

D-TACKLE DOMINANCE

In the Ravens' season-opening win vs. Cincy, DT Haloti Ngata notched 1.5 QB drops, tying a career high. He has 9 sacks dating back to 2011, has racked up 101 tackles (second among NFL DTs) and has 6 PD, third most among NFL DTs during this span.

MOST TACKLES BY NFL DTs (Since 2011)
1. Ahtyba Rubin 110
2. Justin Smith 105
3. Haloti Ngata 101
4. Domata Peko 100

Domata Peko	100	L
	07	L

5. Brandon Mebane..... 97

1. Geno Atkins 15.5 2. Henry Melton. 12 3. Haloti Ngata 9 Richard Seymour 9 Randy Starks 9

SACKS BY NFL DTs

(Since 2011)

NGATA'S STREAK SNAPPED

DT Haloti Ngata (shoulder) was active in Week 10 vs. Oakland, but did not see game action following a coach's decision to rest him. Ngata had started 35-straight games entering the Raiders contest.

OFFENSIVE PLAYER NOTES

THE FRANCHISE QB



QB Joe Flacco, the Ravens' all-time leading passer, reached the 16,000-yard milestone for his career with a 341-yard performace in Week 10's win vs. Oakland. Flacco has racked up 2,495 yards in 10 games this season, the NFL's 14th most. In Weeks 1-4, he had 1,269 yards, the best four-game output of his career.

RAVENS ALL-TIME PASSING LEADERS (Franchise History)

			(1101	cinise i		,,			
<u>Rk.</u>	<u>Player</u>	<u>G</u>	<u>Att</u>	<u>Cmp</u>	<u>Pct</u>	<u>Yards</u>	<u>TD</u>	<u>INT</u>	<u>Rate</u>
1.	Joe Flacco	74	2,299	1,396	60.7	16,311	93	53	86.1
2.	Kyle Boller	53	1,311	746	56.9	7,846	45	44	71.9
3.	V. Testaverde	29	1,019	596	58.5	7,148	51	34	82.8

	PASSING YARDS (2012 Season)
	1. Matt Ryan 3,072
	2. Drew Brees 3,066
	3. Carson Palmer 3,035
	4. Matt Stafford 2,988
	5. Tom Brady 2,976
	6. Peyton Manning 2,975
	7. Andrew Luck 2,965
	8. Tony Romo 2,916
E 2000 0	9. Eli Manning 2,641
	10. Aaron Rodgers 2,619
	11. Andy Dalton 2,559
	12. Matt Schaub 2,540
	13. Josh Freeman 2,505
	14. Joe Flacco 2,495

AIR IT OUT PASSING YARDS

25+ YARD PASSES (2012 Season)
1. Peyton Manning 27
2. Joe Flacco
3. Drew Brees 25

Carson Palmer ... 25

YARDS/PER COMP.

(2012 Season)
1. Cam Newton 14.1
2. Josh Freeman 13.9
3. Andrew Luck 12.6
4. Drew Brees12.3
5. Mark Sanchez 12.3
6. Joe Flacco 12.1

FLACCO IS THE FIRST

QB Joe Flacco is the first starting QB in NFL history (since 1970 merger) to lead his team to the playoffs in each of his first four seasons. Flacco has helped the Ravens earn five playoff wins since '08, tied (Ben Roethlisberger and Kurt Warner) for the second-most victories by a QB over the first four years of a career (Tom Brady - 6).

RAVENS RECORDS

QB Joe Flacco owns a franchise-record 28 100-plus single-game passer ratings, including four in 2012. Flacco has also posted three of the Top 4 passing games in team history.

RAVENS SINGLE-GAME PASSING YARDS

<u>Yards</u>	<u>Player</u>	Opp./Date
429	Vinny Testaverde	vs. STL, 10/27/96
389	Joe Flacco	at STL, 9/25/11
385	Joe Flacco	at Min., 10/18/09
382	Joe Flacco	vs. NE, 9/23/12

12 GAME-WINNING DRIVES

Week 9 Comeback at Cleveland -- Final Score: 25-15

In Week 9, the Ravens won 25-15 after falling behind 15-14 early in the fourth quarter. QB Joe Flacco threw a 19-yard TD pass to WR Torrey Smith with 4:26 remaining, providing the game's deciding score (K Justin Tucker later added a 43-yard FG).

It marked Flacco's 12th-career game-winning drive in the fourth quarter or overtime (13th including postseason) and his second such drive this season (see below for that info).

Week 3 Comeback vs. New England -- Final Score: 31-30 In Week 3, Flacco marched the Ravens on a 7-play, 70-yard drive to set up Tucker's 27-yard game-winning FG as time expired.

FLACCO FAST FACTS

MOST WINS BY STARTING QBs (Including Playoffs/ Since 2008)

	(/
<u>Rk.</u>	<u>Player</u>	Record
1.	Joe Flacco	. 57-26
2.	Drew Brees.	54-25
3.	Aaron Rodgers	52-26
	Ben Roethlisberger	52-22
	Matt Rvan	. 52-23

MOST CONSECUTIVE

STARTS BY QUARTERBACKS

(Active Streaks / Regular Season)

3. Joe Flacco.....74

4. Tom Brady58

<u>Rk.</u> Player

son wins (tied with Matt Ryan for the most by a starting QB since 2008), Flacco is 943-of-1,511 (62.4%) for 11,743 yards, 69 TDs and 20 INTs (96.2 rating).

• In Flacco's 52 regular sea-

• Baltimore is 32-3 when Flacco produces at least a 95 rating (and 17-1 when he's at 110.0 or better).

• Flacco owns 32 career regular season wins at home, good for the most among NFL starting quarterbacks since 2008. Flacco is 32-5 at M&T Bank Stadium.

WINNINGEST AFTER FOUR

Starts

QB Joe Flacco's 44 regular season wins in his first four years are the most ever by a QB in the first four seasons (2008-11) of a career. Now in his fifth season, he has 52 wins (57 including playoffs).

MOST WINS BY STARTING QB / FIRST FOUR SEASONS (Since 1970 Merger)

(Since 1970 Merger)							
<u>Rk</u>	<u>Quarterback (Years)</u>	<u>Record</u>	Playoff Record				
1.	Joe Flacco (2008-11)	44-20	5-4				
2.	Matt Ryan (2008-11)	43-41	0-3				
3.	Dan Marino (1983-86)	41-16	3-3				

Flacco Playoffs Quick Hit:

• In the 2011 Divisional vs. Hou. (1/15/12), Flacco became the only QB in NFL history (since 1970 merger) to start a playoff game in each of his first four seasons. He owns a 5-4 postseason record (four wins on the road).

JOE SETS BALTIMORE RECORDS

In 2011, QB Joe Flacco surpassed the 3,500-yard passing milestone for the third-consecutive season, becoming the first QB in Baltimore football history (Colts and Ravens) to accomplish the feat. Flacco also threw for 20 TDs in 2011, posting his thirdstraight 3,500-yard/20-touchdown campaign.

SINGLE-SEASON PASSING YARDS (Ravens History)

<u>Rk. Player (Year)</u>	<u>Cmp-Att</u>	<u>Pct.</u>	<u>Yards</u>	<u>TD</u>	<u>INT</u>	<u>Rate</u>
1. V. Testaverde ('96)	325-549	59.2	4,177	33	19	88.7
2. Joe Flacco ('10)	306-489	62.6	3,622	25	10	93.6
3. Joe Flacco ('09)	315-499	63.1	3,613	21	12	88.9
4. Joe Flacco ('11)	312-542	57.6	3,610	20	12	80.9

LEADER OF THE 300s

QB Joe Flacco has passed for a Ravens' record 11 300-yard games, including three this season (382 vs. NE, 356 vs. Cle. & 341 vs. Oak.).

300-YARD PASSING GAMES (Ravens Single Seasons)

- 1. V. Testaverde (1996) . . 5 2. Joe Flacco (2011) 4
- 3. Joe Flacco (2012) 3

300-YARD PASSING GAMES (Ravens History)

- 1. Joe Flacco (2008-12)... 11 2. V. Testaverde (1996-97). . 8
- 3. Three other players 2
- Joe Flacco (2009) 3

OFFENSIVE PLAYER NOTES

RICE RANKS No. 1



Two-time Pro Bowl **RB Ray Rice** posted a careerbest and an NFL-high 2,068 yards from scrimmage in 2011, also adding a Ravens' record 15 total TDs. This season, he ranks seventh in the NFL in yards from scrimmage per game (103.4). Dating back to 2009, Rice owns the most yards from scrimmage (6,919).

NFL NET YARDS FROM SCRIMMAGE PER GAME

(2012 Season)						
	Scrim.	Rusł		Pass		
<u>Player</u>	<u>YPG</u>	<u>Att-Yds</u>	<u>TD</u>	<u>Rec-Yds</u>	<u>TD</u>	
Doug Martin	131.9	173-1,000	7	27-319	1	
Adrian Peterson	128.3	195-1,128	7	29-155	0	
Marshawn Lynch	114.2	212-1,005	5	14-137	0	
Calvin Johnson	111.7	0-0	0	65-1,117	3	
C.J. Spiller	105.9	109-723	4	31-336	1	
Arian Foster	105.6	249-949	10	20-107	2	
Ray Rice	103.4	164-697	7	40-337	0	
	Player Doug Martin Adrian Peterson Marshawn Lynch Calvin Johnson C.J. Spiller Arian Foster Ray Rice	PlayerScrim. YPGDoug Martin131.9Adrian Peterson128.3Marshawn Lynch114.2Calvin Johnson111.7C.J. Spiller105.9Arian Foster105.6	Player Scrim. YPG Rush Att-Yds Doug Martin 131.9 173-1,000 Adrian Peterson 128.3 195-1,128 Marshawn Lynch 114.2 212-1,005 Calvin Johnson 111.7 0-0 C.J. Spiller 105.9 109-723 Arian Foster 105.6 249-949	Player Strim. Rush Doug Martin 131.9 173-1,000 7 Adrian Peterson 128.3 195-1,128 7 Marshawn Lynch 114.2 212-1,005 5 Calvin Johnson 111.7 0-0 0 C.J. Spiller 105.9 109-723 4 Arian Foster 105.6 249-949 10	PlayerScrimRushPassDoug Martin131.9173-1,000727-319Adrian Peterson128.3195-1,128729-155Marshawn Lynch114.2212-1,005514-137Calvin Johnson111.70-0065-1,117C.J. Spiller105.9109-723431-336Arian Foster105.6249-9491020-107	

NFL NET YARDS FROM SCRIMMAGE (Since 2009)

	(01100 2005)							
	Scrim.	Rush	Pass					
<u>Rk. Player</u>	<u>Yards</u>	<u>Att-Yds</u>	<u>TD</u>	<u>Rec-Yds</u> <u>TD</u>				
1. Ray Rice	6,919	1,016-4,620	31	257-2,299 5				
2. Chris Johnson	6,591	1,106-5,279	33	175-1,312 3				
3. M. Jones-Drew	5,886	1,040-4,735	29	144-1,151 7				

RICE & FAULK: NFL ELITE

In 2011, Pro Bowl **RB Ray Rice** became just the second player in NFL history to post multiple 1,000-yard rushing/700-yard receiving seasons (also in 2009), joining Hall of Famer Marshall Faulk, who did it an impressive four times (1998-2001).

RB RECEIVING RECORDS

RB Ray Rice is the Ravens' all-time receiving leader by a RB (290 for 2,572) and has 6 of the top 10 receiving days by a RB in team history. In 2012, Rice has 40 catches for 337 yards.

RECEIVING YARDS BY A RUNNING BACK (Ravens Single-Game History)

•	•				
<u>Rk. Player</u>	Game/Date	<u>Yards</u>	Rec.	<u>Avg.</u>	
1. Ray Rice	10/18/09 at Min.	117	10	11.7	
Jamal Lewis	12/08/02 vs. NO	108	4	27.0	
3. Priest Holmes	10/11/98 vs. Ten.	98	13	7.5	
4. Ray Rice	11/7/10 vs. Mia.	97	7	13.9	
5. Earnest Byner	10/27/96 vs. STL	96	6	16.0	
6. Ray Rice	11/8/09 at Cin.	87	8	10.9	
7. Ray Rice	9/25/11 at STL	83	5	16.6	
8. Ray Rice	12/19/10 vs. NO	80	5	16.0	
9. Ray Rice	10/11/09 vs. Cin.	74	7	10.6	
10. Bam Morris	11/10/96 at Jax.	73	3	24.3	

RAVENS ALL-TIME RUSHING

<i>r</i>					
<u>Rk.</u> <u>Player</u>	<u>Att.</u>	<u>Yards</u>	<u>Avg.</u>	<u>LG</u>	<u>TDs</u>
1. Jamal Lewis	1,822	7,801	4.3	82t	45
2. Ray Rice	1,123	5,074	4.5	70t	31
3. Willis McGahee	673	2,802	4.2	77t	31

HUNDREDS ALL AROUND

RB Ray Rice has compiled 38 games with at least 100 total yards from scrimmage during his career, including 36 since he became a full-time starter and earned his first Pro Bowl honors in 2009. Rice's 36 games dating back to the '09 campaign rank as the NFL's most.

GAMES W/ 100+ TOTAL YARDS FROM SCRIMMAGE

(Since 2009)						
<u>Rk.</u>	<u> Player (Team)</u>	100-Yard Games				
1.	Ray Rice (Bal.)	36				
2.	Chris Johnson (Ten.)	33				
3.	Adrian Peterson (Min.)	32				
4.	Maurice Jones-Drew (Jax.)	30				

RAY RICE'S TOP THREE YARDS FROM SCRIMMAGE (Since Career Began in 2008)

	Total	Rush		Pass-	
<u>Rk.</u> Date/Opp.	<u>Yards</u>	<u>Att-Yds</u>	<u>TD</u>	<u>Rec-Yds</u>	<u>TD</u>
1. 12/19/10 vs. NO	233	31-153	1	5-80	1
2. 12/13/09 vs. Det.	219	13-166	1	4-53	0
3. 12/4/11 at Cle.	214	29-204	1	2-10	0

TOP RB TARGET

RB Ray Rice leads the NFL in receptions and receiving yards by a running back since he entered the league in 2008, amassing 290 catches for 2,572 yards. Additionally, Rice owns an NFL-best (by a RB) 88 catches and 836 yards on third down during this time, earning 38 first downs (also an NFL high by a RB).

NFL RECEPTIONS BY A RB (Since 2008)	NFL RECEIVING YARDS BY A RB (Since 2008)
1. Ray Rice (Bal.) 290	1. Ray Rice (Bal.) 2,572
2. Darren Sproles (NO) 258	2. Darren Sproles (NO)2,392
3. Matt Forte (Chi.) 248	3. Matt Forte (Chi.)2,165

RICE TRENDS

Since **RB Ray Rice** entered the NFL in 2008, here are Baltimore's records when he hits a certain milestone during a game:

	0 0
With 100+ rushing yards 13-2	With 100+ scrimmage yards 27-11
With 15+ rushing attempts 35-5	With 150+ scrimmage yards 11-4
With at least 1 rushing TD 21-2	With 175+ scrimmage yards 6-1

1,000/700 CLUB

RB Ray Rice and Marshall Faulk are the only players in NFL history to post multiple 1,000-yard rushing/700-yard receiving seasons.

PLAYERS WITH 1,000 RUSHING & 700 RECEIVING YARDS (Single-Season NFL History)

<u> Player (Year)</u>	Rushing Yards	Receiving Yards
Marcus Allen (1984)	1,168	758
William Andrews (1981)	1,301	735
Roger Craig (1985)	1,050	1,016
Marshall Faulk (2001)	1,382	765
Marshall Faulk (2000)	1,359	830
Marshall Faulk (1999)	1,381	1,048
Marshall Faulk (1998)	1,319	908
Steven Jackson (2006)	1,528	806
Ray Rice (2011)	1,364	704
Ray Rice (2009)	1,339	702
LaDainian Tomlinson (2003) 1,645	725
Brian Westbrook (2007)	1,333	771

OFFENSIVE PLAYER NOTES

DEEP THREAT

Entering Week 12, second-year **WR Torrey Smith** ranks fifth in the NFL with a 17.3 yards-per-catch average, posting 555 yards on 32 receptions. Smith has also registered a team-high 7 receiving TDs this season, and in just 26 career games, has 14 scores.

NFL AVERAGE YARDS PER CATCH LEADERS (2012 Season)

(
Rec.	<u>Yards</u>	<u>Avg.</u>	<u>LG</u>	<u>TD</u>
42	863	20.5	95	7
32	642	20.1	80t	5
24	470	19.6	71t	4
34	597	17.6	65	5
32	555	17.3	52	7
	Rec. 42 32 24 34	42 863 32 642 24 470 34 597	Rec.YardsAvg.4286320.53264220.12447019.63459717.6	Rec.YardsAvg.LG4286320.5953264220.180t2447019.671t3459717.665

Smith Quick Hit:

• Of his 555 yards this year, 417 have come at the spot Smith makes the catch.

TORREY'S COURAGEOUS NIGHT

WR Torrey Smith played in Week 3's Sunday night victory over New England after his brother, 19-year-old Tevin Jones, passed away in a motorcycle accident earlier that morning. Smith posted 6 catches for 127 yards and 2 TDs in the come-from-behind win, producing the third 100-yard game of his young career. Additionally, he eclipsed the 1,000-yard receiving milestone for his career.

2011 ROOKIE SENSATION

In 2011's Week 11 game vs. Cincinnati, **WR Torrey Smith** set a Ravens' single-season and single-game record for receiving yards by a rookie, totaling a career-high 165 yards on 6 catches (27.5 avg.). In 2011, he had 50 catches for 841 yards and a Ravens' rookie-record 7 TDs. Impressively, the '11 second-round pick owns two of the Top 5 receiving days in team history.

Smith Quick Hits:

• During the '11 campaign, Smith ranked 13th in the NFL with a stout 16.8 yards-per-catch avg.

• Smith's 26-yard TD catch with 8 seconds remaining in Week 9 at Pit. capped a 92-yard drive and sealed the Ravens' 23-20 win.

MOST RECEIVING YARDS (Ravens Single-Game History)

- Yds. Player/Game (Catches)
- 258 Qadry Ismail @ Pit., 12/12/99 (6 rec.)
- 198 Derrick Alexander vs. Pit., 12/1/96 (7 rec.)
- 165 Torrey Smith vs. Cin., 11/20/11 (6 rec.)
- 164 Mark Clayton @ Cin., 11/30/08 (5 rec.)
 152 Torrey Smith at STL, 9/25/11 (5 rec.)

• Impressively, 5 of his 7 TD receptions in 2011 covered at least 25 yards (74, 41, 38, 36, 26, 18 and 8 yards), and he averaged a sensational 34.4 yards-per-TD catch.

• Never before has a Ravens' wideout registered dual 150-yard receiving games in a season (165 vs. Cin. and 152 at STL). Smith also posted the Top 2 receiving yards performances by a rookie in the NFL in 2011.

• In Week 11, Smith joined Ken Burrow (2 in 1971) and Randy Moss (3 in 1998) as the only rookies in NFL history to have multiple games with at least 150 receiving yards and a TD catch.

• Smith set the Ravens' rookie record for TDs in a season (7).

NFL 25+ YARD RECEPTIONS (2012 SEASON)									
<u>Rk.</u>	Rk. Player 25+ Yard Catches								
1.	Calvin Johnson	14							
	Demaryius Thomas	5 14							
3.	Julio Jones	11							
4.	A.J. Green	10							
	Vincent Jackson	10							
6.	Torrey Smith	9							
	Denarius Moore	9							
	Roddy White	9							

BOASTIN' ABOUT BOLDIN

Three-time Pro Bowl **WR Anquan Boldin** has 755 career catches for 9,871 yards and 55 TDs, producing 73.1 receiving yards per game, which ranks third best among active players. With 887 yards in 14 games in 2011 (on 57 catches), he averaged a career-best 15.6 yards per catch and registered the

eighth 800-yard campaign of his career. This season, Boldin owns team highs in catches (48) and receiving yards (627).

NFL'S MOST RECEIVING YARDS PER GAME (Active Players / Min. 100 Games)

<u>Rk. Player</u>	<u>GP</u>	Rec.	<u>Yards</u>	<u>TD</u>	<u>YPG</u>
1. Andre Johnson	132	766	10,526	55	79.7
2. Larry Fitzgerald	134	745	10,211	77	76.2
3. Anquan Boldin	135	755	9,871	55	73.1
Randy Moss	212	970	15,124	155	71.3
5. Brandon Marshall	101	563	7,172	42	71.0

Boldin Quick Hits:

Kellen Winslow Sr. 72

• With 131 yards on 9 catches in Week 4's win vs. Cleveland, Boldin now owns 33 career 100-yard receiving games.

• Boldin's six 100-yard games as a Raven rank third in team history: Mark Clayton (9), Derrick Mason and Derrick Alexander (7 each).

• Boldin is one of six active players to post 750 career receptions, hitting the milestone in Week 11 at Pit. Here are the others: Tony Gonzalez - 1,213, Randy Moss - 970, Reggie Wayne - 938, Jason Witten - 769 & Andre Johnson - 766.

FASTEST TO 400, 500 & 600

WR Anquan Boldin is the fastest player in NFL history to reach 400, 500 and 600 catches. In 2011's Week 13 at Cleveland, he (123 games) hit the 700 milestone, becoming the third fastest (Marvin Harrison - 114 and Andre Johnson - 120) to hit the coveted mark.

FASTEST TO REACH 600 RECEPTIONS / NFL HISTORY

		<i>y</i> , _	
<u>Player</u>	<u>Team With</u>	No. of Games	
Anguan Boldin	Baltimore	98	
Marvin Harrison	Indianapolis	102	
Andre Johnson	Houston	104	
Larry Fitzgerald	Arizona	106	
FASTEST TO 400	FASTEST TO 500	FASTEST TO 60	0
<u>Player</u> <u>Gm</u> Anguan Boldin 67	<u>Player Gm</u> Anguan Boldin 80	<u>Player</u> Anguan Boldin	<u>Gm</u> 98

BOLDIN'S FINE NINE

87

Marvin Harrison 102

Larry Fitzgerald

WR Anquan Boldin is one of just four players in NFL history to start a career with nine-straight seasons of at least 50 receptions. With 2 more catches (Boldin has 48 grabs for 627 yards in 2012), he can reach the 50 mark for the 10th-consecutive season.

CONSECUTIVE 50-PLUS CATCH SEASONS TO BEGIN A CAREER (NFL History/Since 1970 Merger)

Consec. <u>Seasons</u>	<u>Years</u>
11	1996-2006
11	1999-2009
10	1985-94
9	2003-present
9	2004-present
8	2001-08
	Seasons 11 11 10 9 9

SPECIAL TEAMS PLAYER NOTES



Rk. Player

SOARING WITH SAM

P Sam Koch, a 2010 Pro Bowl alternate, owns a 44.4 career gross average and 38.6 career net average, both marks that rank first in Ravens history. In 2011, Koch posted a career-high and Ravens franchise-record 46.5 gross average, breaking his previous mark of 45.0 (2008 season).

CAREER GROSS PUNTING AVG. (Ravens History)

CA	REER NET PUNTING AV	G.
•	(Ravens History)	•
<u>Rk.</u>	Player	Avg.
1.	Sam Koch	38.6
2.	Greg Montgomery	37.2

- 1. Sam Koch.....44.4 2. Greg Montgomery43.2
- 3. Kyle Richardson..... 35.4

Avg.

PINNING 'EM DEEP

P Sam Koch is the Ravens' all-time leader in punts inside the 20 (currently has 187 during his career). In 2010, he posted a career-high 39 boots inside the 20, which were the NFL's second most and tied for sixth best all time in league history.

	PUNTS INSIDE THE 20			PUNTS INSIDE THE 20	
	(Ravens History)			(2010 NFL Season)	
<u>Rk.</u>	<u>Player</u>	<u>In 20</u>	<u>Rk.</u>	<u>Player</u>	<u>In 20</u>
1.	Sam Koch	. 187	1.	Steve Weatherford	42
2.	Kyle Richardson	. 128	2.	Sam Koch	39
3.	Dave Zastudil	89	3.	Andy Lee	34

Koch Ouick Hits:

• This season. Koch has placed 17 boots inside the 20 (ranking 13th in the NFL) and owns a 47.2-yard gross average (also 13th).

• In 2010, Koch (39) tied (Kyle Richardson, 1999) for the most singleseason punts inside the 20 in Ravens history.

KOCH AMONG THE BEST

Since entering the NFL in 2006, P Sam Koch's 187 punts inside the 20 rank third in the league.

> **NFL PUNTS INSIDE THE 20** (Since 2006)

<u>Rk.</u>	Player	<u>In 20</u>
1.	Dustin Colquitt (KC)	205
2.	Andy Lee (SF)	193
3.	Sam Koch (Bal.)	187

CAREER DAY FOR KOCH

In Week 10's 55-20 win over Oakland, P Sam Koch scored his first-career touchdown on a fake FG in the third guarter. Koch scampered 7 yards for the score.

Additionally, Koch launched 4 punts for 210 yards to produce a 52.5yard gross and net average. Both averages rank as the best single-game marks in team history (min. 4 punts), while the net also stands No. 2 in the NFL this season (Atlanta's Matt Bosher, 52.8, on 10/14/12).

RAVENS GROSS AVERAGE	RAVENS NET AVERAGE
(Single-Game History)	(Single-Game History)
Player Avg. Game Sam Koch 52.5 11/11/12 vs. Oal Dave Zastudi 52.5 9/30/02 vs. Den.	Player Avg. Game Sam Koch 52.5 11/11/12 vs. Oak. Sam Koch 48.8 10/21/12 at Hou.

KICKER TUCK



Rookie free agent K Justin Tucker earned the starting kicking job after a training camp battle with veteran Billy Cundiff. A versatile performer who kicked in a variety of roles during his four seasons at Texas, he handled kickoffs in 52 games, punting duties in 41 contests and placekicking efforts in 25 games.

Tucker has connected on 19 of his 21 FGAs this season, hitting 4 50+ FGs, which rank as a Ravens' single-season record and tie for the second-most such kicks during the 2012 NFL campaign.

JUSTIN TUCKER FIELD GOALS (2012 NFL Season)

20-29 30-39 40-49 50+ <u>Year 1-19</u> <u>Total</u> <u>Pct.</u> <u>LG</u> PAT Pts 2012 0-0 4-4 5-5 6-8 4-4 19-21 90.5 56 28-28 85

	50+ FIELD GOALS MADE (2012 NFL Season)					
<u>Rk.</u>	<u>Rk. Player (Team) M A Pct.</u>					
1.	Phil Dawson (Cle.)	5	5	100.0		
	Blair Walsh (Min.)	5	5	100.0		
	Greg Zuerlein (STL)	5	8	62.5		
4.	Justin Tucker (Bal.)	4	4	100.0		
	Connor Barth (TB)	4	6	66.7		

TUCKER'S NFL NUMBERS

7

PATs made by K Justin Tucker in Week 10's 55-20 win over Oak., setting a single-game franchise record. He had 13 points on the day.

Field goals Tucker has kicked and connected on through 10 games this season, including Week 3's 27-yard game-winner as time expired vs. New England.

51, 51, 54, 56

FG longs by Tucker this season. He has posted two games where he's connected on dual 50+ FGs (Week 2 at Phi. & Week 7 at Hou.), making him one of eight players in NFL history (and the first rookie ever) to accomplish such a feat.

85

Points by Tucker in 2012, sixth most in the NFL.

KICK IT OFF

Rookie K Justin Tucker, signed by the Ravens as a free agent this past May, has been very strong with his kickoffs this season, producing the NFL's fifth most touchbacks (34) entering Week 12. Additionally, his 69.5 yards per kickoff rank No. 1 in the NFL.

NFL KICKOFF TOUCHBACKS (2012 Season)

<u>Rk.</u>	<u>Player</u>	<u>KO</u>	<u>TB</u>	Pct.	<u>Yds.</u>	<u>Avg.</u>	<u>Ret.</u>
1.	Michael Koenen	59	44	74.6	3,956	67.1	15
2.	Blair Walsh	55	41	74.5	3,771	68.6	14
3.	Matt Prater	57	40	70.2	3,635	63.8	17
4.	Stephen Gostkowski	72	37	51.4	4,711	65.4	35
5.	Justin Tucker	57	34	59.6	3,960	69.5	23

SPECIAL TEAMS PLAYER NOTES

JACOBY'S JAUNTS



WR/RS Jacoby Jones leads the NFL with a 37.4-yard KOR average entering Week 12. Jones, who has already posted 2 KOR-TDs this season (108 yards and 105 yards), is the only player with dual KOR-TDs in 2012 and the first Ravens player to ever have multiple KOR-TDs in a single season and a career.

NFL KICKOFF RETURN AVERAGE (2012 Season)

<u>Rk.</u> <u>Player</u>	KOR	<u>Yards</u>	Avg.	Long	TD	
1. Jacoby Jones	16		37.4	-	2	
2. Percy Harvin	16	574	35.9	105t	1	
3. Joe McKnight	21	628	29.9	100t	1	

NFL Record Note: Jones is the only player in NFL history to record dual KOR-TDs of at least 105 yards in a career.

PRIMARY PUNT RETURNER

Since entering the NFL in 2007, **WR/RS Jacoby Jones** has registered the NFL's second-most PR yards (2,001 on 194 returns). Jones has returned 4 punts for TDs during this time, including a 63-yarder in the Week 11 win at Pit. Jones also owns 8 punt returns of 50-ormore yards, including three 70-plus-yarders that produced TDs.

	NFL PUNT RETURN YARDS (Since 2007)								
<u>Rk.</u>	<u>Player</u>	<u>PR</u>	<u>Yards</u>	<u>Avg.</u>	Long	<u>TD</u>			
1.	Devin Hester	184	2,255	12.3	89t	9			
2.	Jacoby Jones	194	2,001	10.3	79t	4			
3.	Joshua Cribbs	175	1,971	11.3	84t	3			
4.	Leon Washington	139	1,442	10.4	84	0			
5.	Ted Ginn Jr.	121	1,351	11.2	87t	3			



In Week 6's victory vs. Dallas, **WR/RS Jacoby Jones** posted an NFL-record 108-yard KOR-TD, tying Ellis Hobbs and Randall Cobb for the longest in NFL history.

LONGEST KICKOFF RETURNS (NFL History)

<u>Rk.</u>	Player
1.	Jacoby Jones (Bal.)
	Randall Cobb (GB)
	Ellis Hobbs (NE)

 KOR Long
 Game/Date

 108t
 10/14/12 vs. Dal.

 108t
 9/8/11 vs. NO

 108t
 9/9/07 at NYJ

JONES LEADS THE NFL

WR/RS Jacoby Jones has been electrifying this season. Jones leads the NFL with a 37.4 KOR average and has posted three combined kick return TDs (2 KOR and 1 PR), all of which have come in the last five games. Not only is Jones the first Raven to ever tally 3 kick return TDs in a season, but he's just one of four NFL players since 2008 to score a PR, KOR and receiving TD in a single season.

KICKOFF RETURN AVG. (2012 Season)	CON
1. Jacoby Jones 37.4	1. Jaco
2. Percy Harvin 35.9	2. Trin
3. Joe McKnight 29.9	Leod
4. Marcus Thigpen 29.4	Mar

COMBINED KICK RETURN TDS (2012 Season)

 Jacoby Jones 3 (2 KOR, 1 PR)
 Trindon Holliday . . 2 (1 KOR, 1 PR) Leodis McKelvin 2 (both PR) Marcus Thigpen . . 2 (1 KOR, 1 PR)

PLAYERS W/ KOR, PR & REC. TOUCHDOWNS IN A SEASON (Since 2008)

	(/		
<u>Player</u>	<u>Season</u>	<u>KR-TD</u>	PR-TD	Rec. TD
Jacoby Jones (Bal.)	2012	2	1	1
Randall Cobb (GB)	2011	1	1	1
Devin Hester (Chi.)	2011	1	2	1
Josh Cribbs (Cle.)	2009	3	1	1

STRONG SPECIAL TEAMS PLAY

Much of Baltimore's success this season can be attributed to the strong performances of the special teams units. In addition to posting a league-best 3 kick return TDs (108- & 105-yard KORs and 63-yard PR by **WR/RS Jacoby Jones**), scoring a TD off a fake FG (7-yard run by **P Sam Koch**) and being nearly perfect on FG attempts (**K Justin Tucker** is 19-of-21), Baltimore's return blocking and coverage teams have excelled. The Ravens rank fourth in the NFL in opponent average starting position after a KO (20.3-yard line) and are third in average starting position after a KO (25.5-yard line). *Additionally, Baltimore's 29.4-yard KOR average ranks first in the NFL*.

	AVERAGE START		OSITION AF Season)	TER KICKO	FF	OPPONENT AVERAGE STARTING POSITION AFTER KICKOFF (2012 Season)									
<u>Rk.</u>	<u>Team</u>	<u>KOs</u>	<u>Adj. KOs</u>	<u>Returns</u>	Start Line	<u>Rk.</u>	<u>Team</u>	<u>KOs</u>	<u>Adj. KOs</u>	Returns	Start Line				
1.	Chicago Bears	41	37	28	26.2	1.	Chicago Bears	57	56	26	19.6				
2.	Minnesota Vikings	52	50	28	25.6	2.	Cleveland Browns	49	47	27	19.9				
	Baltimore Ravens		49	35	25.5	3.	New Orleans Saints	58	56	27	20.0				
4.	Miami Dolphins	50	49	27	24.5	4.	Baltimore Ravens	59	57	24	20.3				
5.	NY Jets	52	49	29	24.1	5.	Seattle Seahawks	47	45	23	20.4				

PRO BOWL SPECIAL TEAMERS

This offseason, the Ravens signed **CB Corey Graham**, who earned special teams Pro Bowl honors with Chicago during the 2011 campaign. In addition to Graham, the Ravens also boast another Pro Bowl special teamer in **LB Brendon Ayanbadejo**, who has made three trips to the NFL's All-Star game. Ayanbadejo (183) and Graham (110) have combined to post 293 special teams tackles during their careers.

Entering Week 12, Ayanbadejo has posted 10 special teams stops (tied for most on the team), Graham has totaled 6, and second-year **RB Anthony Allen** has registered a team-high 10 special teams tackles (tied with Ayanbadejo).

RAVENS IN OUR COMMUNITY

VA HOSPITAL VISIT

As part of the NFL's *Salute to Service* Military Appreciation initiative, several Ravens visited with local veterans at the Baltimore VA Medical Center on Tuesday (11/13). **S Sean Considine**, **LS Morgan Cox**, **G/C Gino Gradkowski** and **CB Cary Williams** visited the patients, distributed Ravens gear and signed autographs to show their appreciation while honoring the men and women who have served our country.







S Sean Considine

CB Cary Williams

Ravens Players at the VA Medical Center

MCCLAIN COAT DISTRIBUTION

On Tuesday (11/13), **LB Jameel McClain** held his inaugural coat drive, benefitting 300 children from Baltimore-area Boys and Girls Clubs at the Port Covington Walmart in Baltimore. McClain was joined by teammates **T Michael Oher**, **RB Bernard Pierce** and **WR LaQuan Williams**.

The children were given new coats, hats, gloves and scarves, compliments of McClain and Walmart. Believing that no one should be without winter attire, McClain said, "I know the importance of having something warm to wear and wanted to make sure these children were taken care of."





WR LaQuan Williams



LB Jameel McClain and T Michael Oher

COMMUNITY QUARTERBACK

The Ravens selected three outstanding community volunteers as their 2012 Community Quarterback Award recipients. Funded by NFL Charities and the Ravens All Community Team Foundation (RACTF), the Community Quarterback Award recognizes individuals who exhibit leadership, dedication and commitment to bettering their local communities.

The three honorees were recognized at M&T Bank Stadium prior to kickoff of the Ravens Nov. 11 game vs. Oakland. Each Community Quarterback received tickets for himself and a guest, Ravens memorabilia and a \$2,500 grant to their respective nonprofit organization. The 2012 Community Quarterbacks are Phil Bailey (Arundel House of Hope), Chris Small (Big Brothers, Big Sisters of the Greater Chesapeake) and Jim Wilson (Soccer without Borders).



Phil Bailey, Chris Small and Jim Wilson



HEAD COACH JOHN HARBAUGH MONDAY PRESS CONFERENCE

Opening statement: "Good to see everybody. Thanks for coming. A couple of things: First of all, I think you guys saw where Ed [Reed was suspended], the report on Ed. Have you seen that? Without really elaborating on that, because I don't have that in front of me, exactly what the details are or exactly how the rule reads, the most important thing from our perspective is that in the 2011-2012 season, there have only been two of those. Two of those happened back in 2010 in December. So, that stretches back over a two-year period. That's how they do it, over two calendar years. None of those hits were [intentional]. They were all inadvertent. None of those were with intent to injure or to harm in any way. When you look at the hits, that's pretty obvious. We all know Ed. Ed respects the game. He respects his fellow players. I saw after the New England one, where he and [Deion] Branch ... They knew right away, and they were hugging each other. They knew right away what it was about. He's a good person, and he's got a good heart. He's got tremendous respect for the game, and we stand behind him in that respect and as a team and as an organization.

"From an injury standpoint yesterday, we had a number of little things happen. You noticed Terrence Cody didn't play. He had tweaked his elbow in practice. We did not think it was going to be an issue. We thought he was going to be fine. The swelling just never came out of it. We went out in pre-game, and we thought he was going to be there. Then I got the bad news, right before we turned in the numbers, from [defensive line coach] Clarence Brooks that just he could not lock out like he needed to hold off the run game. So, that's why he didn't go. James Ihedigbo had a neck strain, should be fine. [Dannell] Ellerbe has had a couple of things with his thumb and things like that; he's been playing through it. Chris Johnson had his hamstring early. That's what happened during the game. He tweaked his hamstring on the punt return. He actually went home today to get his stuff from Dallas, because he's been here without any clothes or anything. So, he should be fine. Haloti [Ngata] got through it well. Jacoby Jones got through it well with his ankle. Dennis Pitta had some concussion [symptoms]. We held him out [because] he had some symptoms. But, by the end of the game – during the game – he was fine. At the end of the game, he showed no symptoms. He is feeling really good today, so he should be fine. But he will have to go through the protocol that we put our guys through. It's a very strict protocol. Ed Dickson had a little bit of an ankle [injury]. So, that's where we are at with the injuries, unless you guys can think of anything more that I haven't mentioned here."

When it comes to the defense, numerically, it's not what Ravens fans are used to seeing, but you are forever praising the effort of your defense. The way they came up big in that hostile environment, is this the first time all year that – at least numerically – it was living up to the Ravens' defenses of the past? (Joe Platania) "If you use that standard, then I don't know. I'm not sure how the numbers compare to the rest of the year, off the top of my head. But, it was a good numbers game, and we probably haven't had too many of those this year. Look at the points. I know we are in the top 10 in points now, and we're in the top 10 in offense in points scored. So, that's a pretty important stat. The rest of them are indicators of where you are at and what you're doing. We're right at the top in take-aways. We're right at the top of red zone [defense]. So, those are very important. Obviously, we did a better job against the run. You've talked about that and the passing numbers and those kinds of things. First downs were down – all those kinds of things are positive. But again, every week kind of stands on its own. The think I am most proud about is how hard they played, how physical they were and how they just kept stepping up in a tough game. It was a classic Pittsburgh game. It was a classic game where you had to go back and get another stop. And, any misstep by any team - be it a turnover or be it a big play or something like that - one score was going to make the difference in the game, and they just kept coming out and getting stops throughout the course of the game. Right to the very end, they did that. And, who's out there? We've got guys - now Cody is on the sideline. There are so many guys that weren't in the game playing, and yet, guys are stepping up. That is probably true for both sides of the ball and special teams. Guys like Corey Graham. Corey Graham stepping up and playing to the level he played at says so much. The young defensive linemen – Art Jones played extremely well. I said our young defensive linemen – 'Kemo' [Ma'ake Kemoeatu] played really well. I put him in the young category. I was just proud of the whole group. I thought they played really well."

When you see guys like Ma'ake Kemoeatu or Dannell Ellerbe or Art Jones, does that kind of really take to heart the "next man up" kind of mentality? (*Garrett Downing*) "That's what we are talking about. DeAngelo Tyson is another name. I won't mention names. Courtney Upshaw played well. Paul Kruger had a heck of a game. You can go right down the line and look at guys and how they played. Cary [Williams] played exceptionally well. Both of our safeties played great. Bernard Pollard was all over the field. Ed [Reed] was all over the field. It was a team effort. It was team defense."

Do you anticipate Ed Reed to appeal the suspension? And if he does appeal, does that allow him to play against San Diego pending the appeal? (Jason Butt) "I don't know the details of that. But, Ed has told us that he's going to appeal the suspension right away. So, we should know something very soon."



How shocking was it to hear about that? (Jeff Zrebiec) "I was very surprised. I didn't see that one coming. So, it was surprising."

Was it a calculated gamble with the appeal if they let him play in San Diego and then maybe the suspension being against Pittsburgh? Is there any gamble there? (*Mark Zinno*) "My understanding was that it's going to be heard very quickly just for that reason. So, we should have a decision by Wednesday when we start to prepare. That's what we were told. The league is aware of that."

Corey Graham was fantastic last night and really embodied that "next man up" philosophy. Talk about his performance. *(Mark Zinno)* "Corey came up with so many big plays. You talk about the interception and the broken-up passes, the knocking the ball loose in the last drive [and] the play in the corner of the end zone. But, there were also a number of tackles. He made some tackles in the run game stepping up from his nickel position and making plays. He played really well. He's a great guy. He wanted an opportunity to prove himself as a defensive back, and he got it, and he did it, and he's continuing to do it."

Didn't James Ihedigbo have a similar game, including on Jacoby Jones' punt return where he had a key block to spring him? *(J. Michael)* "Yes. James played really well. He was a physical force out there the whole game – on defense when he played and especially on special teams, every phase of special teams. He was a physical presence out there. We said something to him after the game, and his comment was, 'That's what you brought me here for.' He's got a lot of pride, and he fits right in."

Between the Sunday night game, Thanksgiving and the West coast trip and leaving Friday, can you talk about the challenges that this week presents in terms of scheduling and a short amount of preparation time? (*Jeff Zrebiec*) "Thanksgiving is in there. We have much to be thankful for, all of us. We'll have to work around all of that, and we've put a schedule together to account for that. We're treating this, in some ways, as a short week because of the time [change]. There will be a little bit of a time crunch there, because we're leaving early, because we'll have a shortened day on Thursday with Thanksgiving to give the guys a chance to be with their families. So, we're going to have to pack a little more work into a little less time, and then we're going to have to adjust for the time change. We've actually studied it throughout the offseason. Our doctors here have looked very heavily into the different studies on body clocks and things like that. So, we're going to move some of our practices back later on Wednesday and Friday and try to get our guys adjusted to West Coast time."

Paul Kruger with another sack last night. I think that's three in the last two games now. What have you seen from him in that span? (*Matt Zenitz*) "He's played great. Last night was the epitome of that. The pressure he got on the quarterback, the quarterback hits ... He's mad at himself that he didn't get a couple of more sacks. He could have gotten there a split-second sooner and probably had a couple of more sacks. We did a good job of pressuring Byron and getting to him and hitting him and things like that and throwing him off rhythm a little bit. That's what you have to do with any quarterback. He's a great quarterback. He is very capable – as we saw on the first drive – of hurting a defense. But, I thought the pressure was a big factor in that game."

Regardless of his individual production, how much have you seen of Terrell Suggs opening opportunities for other players the last couple of games? *(Matt Zenitz)* "That's probably true. They have to account for Terrell Suggs at all times. He's getting better. You can start seeing some of his explosiveness coming back, some of his burst coming back as a pass rusher, so that's only going to be more of a factor as we go forward."

I know you would never call a play if you didn't believe it was going to work. When you go back to that third-and-2 after the twominute warning in the fourth quarter, it just seems from the outside perspective that there are so many more things that can go wrong on a pass than with a run. There's so much more risk involved. It's almost just too easy to say, "Run the ball, kill the clock, punt it, and let's move on." (Mark Zinno) "To me, that's good. We had talked about that, and at one point in time that was the plan. That was exactly what we were going to do. They put a defense out there that made our guys think that we really weren't going to have a chance, any chance, to get the first down if we ran the ball there. So, the decision was made to put it in Joe's [Flacco] hands and basically say, 'If he is wide open, throw it to him. If he's not wide open, take the sack.' So, that'd be your point. There is nothing wrong with running the ball right there, taking your chance, try to block those guys. If you get the first down, you get the first down. [If not], you punt it because it was all about the clock. The first down would seal the game, so we wouldn't have put our defense back out there, but the more important thing was – because they had no timeouts – was to use the 40 seconds. That was the main issue. Running the ball secures that for you. Joe made a good decision and all that, but putting him in that kind of position with a pass rush coming at him was a little more risky, maybe, than we needed to do."

From a football standpoint, if you don't have Ed Reed, one of the more natural centerfielders, on Sunday at San Diego, what does that do in terms of the effect on the defense, even if it's just for one game? (*Aaron Wilson*) "It's like losing other guys. It's going to



be a factor. If we don't have Ed, that's a blow. That'll be something that will hurt us on defense. Once again, someone else is going to have to step up and play really well."

Also, the offensive linemen ... Kelechi Osemele said he felt pretty good about how he did against the outside linebackers, and what did you guys think of Jah Reid, including the Brett Keisel play where he didn't get the guy blocked? (*Aaron Wilson*) "The Keisel play was probably the low point of the game for Jah, and it was the first play, so it got better after that. It was a little bit of an eye-opener for him. Brett Keisel is a really good player. [Reid] played much better after that. I thought both the tackles played really well. 'K.O.' [Osemele] and Michael [Oher] both played really well. You are talking [about] two of the premier pass rushers in football, and they did a good job of keeping those guys at bay. The ball was out quick for the most part the whole game. That was part of the plan. I thought our offensive line, all in all, played pretty well. We would have liked to have gotten more out of our running game, but I give [offensive coordinator] Cam [Cameron] credit. We stuck with it, even though we weren't putting up a lot of yards and the yards were really tough to come by. Cam really stuck with it and kept their pass rush honest a little bit. The fact that we didn't have any turnovers, that was probably the key to the whole game. Use weren't real flashy on offense. We didn't put the numbers up that we'd all probably like to see, but that's a really good defense. I can tell you this: As good as they look on film, standing there on the sideline and watching them, they are even better. That's a great defense. They've got their ranking for a reason right now. So, I thought our offense did a good job of doing what they needed to do to win the game."

John, you mentioned the play of Corey [Graham] and James [Ihedigbo], but the depth of the secondary as a whole – how would you describe that as it's been tested throughout the season and maybe will be tested against San Diego? *(Evan Washburn)* "It's going to be tested against San Diego for sure. I would say it's being tested – exactly right. So far, I expect them to continue to hold up their end of it. They have done probably a better than expected job – better than you could probably expect any secondary to do under those circumstances. We have gone deep at corner more than anything. To go as deep as we've done at corner and to keep the level of play up that high is a good thing."

With that being said, Chris Johnson before he got hurt came up with a big play. At what point last week after you signed him did it become evident that he could play right away just after being here a few days? (*Garrett Downing*) "To me, it became evident the second we signed him, because I knew that he was going to have to play. But, it was the fact that he was in the kind of shape and the workout that we felt he was going to be able to do that. Then he practiced well, and he picked things up really quickly. We'll just have to see how the hamstring is Wednesday, Thursday, and see if he is ready to go this week."

John, you mentioned Terrance Cody had some issues in practice, but Pernell McPhee practiced the first couple of days last week, and then he sat out Friday. Did he have a setback or was it a case that it's just not right physically yet? *(Luke Jones)* "I never made any comment about Pernell McPhee, so anything that you hear otherwise, I certainly wouldn't take that very seriously. Basically, your question – which it's a fair question – is presupposing some things that were said by someone other than me. I really wouldn't have to answer that question. In my mind, he's been on the same course all the way through."

I believe he [Pernell McPhee] said he was 100 percent? (Aaron Wilson) "Right, but I didn't say he was 100 percent, so you're going to have to ask him about that."

Little gamesmanship from Pernell [McPhee]? (*Aaron Wilson*) "Perhaps. That would be a good question for him. I did ask him that question last week, but I'm not going to share the answer with you. He's a good guy, and he's working hard. There was no setback and he's on schedule – very soon. This week is a possibility. Last week – in all fairness – was not a possibility. [I] just want to make it clear who made the 100 percent statement and who didn't."

Last night a couple of times you guys seemed to struggle a little bit in third-and-short and short-yardage situations, and it kind of brought back some memories of the Philadelphia games and the struggles there. You ended up pulling this one out, but is Vonta Leach not in that discussion as far as a big guy like that on a third-and-short where you just give him a dive and letting him power his way through? (*Mark Zinno*) "He's done that at times this year; he's had that belly play and that dive play at times this year. Sure, he's in that discussion. [You] can't give him the ball every time, I guess."

Does it alarm you that sometimes ... I understand that the other team is playing defense, but those short-yardage situations seem like chances to extend drives ... (Mark Zinno) "We aren't as good on third-and-short as we should be, without question. That's a concern. Third down is a concern. If you look at the stats, we aren't as good on third down as we need to be. That's something that we really have to get better at. We've known that. That's something that we've been working really hard on. To get into the play calls and that kind of thing ... A dive play wouldn't have worked against the defense they ran. They were bringing everybody inside.

Ravens Transcripts



They're pretty good, and they stopped the lead play. The dive play – in all likelihood – would have gotten stopped there, too. Something running outside would have had a chance, but they were bringing safeties off the edges, too. You probably would have had to have thrown it there to have the kind of chance you really want to have to make a go. And probably, in that game, we probably weren't going to do that at that point. We need to get better at third down – no doubt – and third-and-short, absolutely."

The Steelers paid a lot of attention to Torrey Smith, and he ended up getting one catch on the day. Was that something that surprised you that they doubled him as much as they did? And, it looked like at times that Joe [Flacco] tried to force a couple passes his way. What kind of adjustments did you really have to make at that point? (*Kris Jones*) "They were doubling him in the sense that they were doubling both outside guys. So, they were playing a two-deep, man-under type of a scheme where they were doubling the outside receiver on both sides, which was Torrey [Smith] and Anquan [Boldin] usually. In three-wides it was Torrey and Jacoby [Jones]. They did a good job with that; it's a good coverage. Their corners played really well. There were also times when they were open, and maybe Joe felt a little something pushing out underneath it, and he threw it away or a little high and wide where he thought the only guy who would have a chance for it would be the receiver, and it just kind of ended up sailing a little bit too far out there. Other than that, there was no big coverage adjustment. They played that, and they played three-deep zone. Those were the two coverages they played."

ALPHABETICAL ROSTER

Updated Nov. 20, 2012

No.Name35Allen, Anthony51Ayanbadejo, Brendon86Bajema, Billy77Birk, Matt81Boldin, Anquan	Pos. RB LB TE C WR	Ht. 6-1 6-4 6-4 6-4	Wt. 223 225 259 310 220	Birthdate 8/6/88 9/7/76 10/31/82 7/23/76 10/3/80	Exp. 2 10 8 15 10	College Georgia Tech UCLA Oklahoma State Harvard Florida State	Hometown Tampa, FL Santa Cruz, CA Oklahoma City, OK St. Paul, MN Pahokee, FL
 Brown, Chykie Bynes, Josh Cody, Terrence Considine, Sean Cox, Morgan 	CB	5-11	190	12/26/86	2	Texas	Houston, TX
	LB	6-1	240	8/24/89	1	Auburn	Lauderdale Lakes, FL
	NT	6-4	341	6/28/88	3	Alabama	Fort Myers, FL
	S	6-0	212	12/17/82	8	Iowa	Byron, IL
	LS	6-4	241	4/26/86	3	Tennessee	Collierville, TN
 84 Dickson, Ed 17 Doss, Tandon 59 Ellerbe, Dannell 5 Flacco, Joe 66 Gradkowski, Gino 	TE	6-4	255	7/25/87	3	Oregon	Bellflower, CA
	WR	6-2	207	9/22/89	2	Indiana	Indianapolis, IN
	ILB	6-1	240	11/29/85	4	Georgia	Hamlet, NC
	QB	6-6	245	1/16/85	5	Delaware	Audubon, NJ
	G/C	6-3	300	11/5/88	R	Delaware	Pittsburgh, PA
 24 Graham, Corey 95 Hall, Bryan 70 Harewood, Ramon 32 Ihedigbo, James 25 Jackson, Asa 	CB	6-0	196	7/25/85	6	New Hampshire	Buffalo, NY
	DT	6-0	291	9/12/88	1	Arkansas State	Paducah, KY
	G/T	6-6	334	2/3/87	3	Morehouse	St. Michael, Barbados
	S	6-1	214	12/3/83	6	Massachusetts	Amherst, MA
	CB/RS	5-10	190	12/2/89	R	Cal Poly	Sacramento, CA
 Johnson, Chris Jones, Arthur Jones, Jacoby Kemoeatu, Ma'ake Koch, Sam 	CB	6-1	200	9/25/79	9	Louisville	Longview, TX
	DE	6-3	315	6/3/86	3	Syracuse	Endicott, NY
	WR/RS	6-2	220	7/11/84	6	Lane	New Orleans, LA
	NT	6-5	345	1/10/79	10	Utah	Tonga
	P	6-1	218	8/13/82	7	Nebraska	Seward, NE
 89 Kruger, Paul 44 Leach, Vonta 41 Levine, Anthony 53 McClain, Jameel 50 McClellan, Albert 	OLB	6-4	270	2/15/86	4	Utah	Orem, UT
	FB	6-0	260	11/6/81	9	East Carolina	Rowland, NC
	DB	5-11	203	3/27/87	1	Tennessee State	Winston Salem, NC
	ILB	6-1	245	7/25/85	5	Syracuse	Philadelphia, PA
	LB	6-2	245	6/4/86	2	Marshall	Lakeland, FL
 78 McKinnie, Bryant 90 McPhee, Pernell 92 Ngata, Haloti 74 Oher, Michael 72 Osemele, Kelechi 	T	6-8	354	9/23/79	11	Miami	Woodbury, NJ
	DE	6-3	280	12/17/88	2	Mississippi State	Pahokee, FL
	DT	6-4	340	1/21/84	7	Oregon	Salt Lake City, UT
	T	6-4	315	5/28/86	4	Mississippi	Memphis, TN
	G/T	6-5	335	6/24/89	R	Iowa State	Houston, TX
 30 Pierce, Bernard 88 Pitta, Dennis 31 Pollard, Bernard 20 Reed, Ed 76 Reid, Jah 	RB	6-0	218	5/10/90	R	Temple	Ardmore, PA
	TE	6-4	245	6/29/85	3	BYU	Moorpark, CA
	S	6-1	225	12/23/84	7	Purdue	Fort Wayne, IN
	S	5-11	205	9/11/78	11	Miami	St. Rose, LA
	G/T	6-7	340	7/21/88	2	Central Florida	Haines City, FL
 Rice, Ray Smith, Jimmy Smith, Torrey Suggs, Terrell Taylor, Tyrod 	RB	5-8	212	1/22/87	5	Rutgers	New Rochelle, NY
	CB	6-2	205	7/26/88	2	Colorado	Colton, CA
	WR	6-0	205	1/26/89	2	Maryland	Falmouth, VA
	OLB	6-3	260	10/11/82	10	Arizona State	Chandler, AZ
	QB	6-1	215	8/3/89	2	Virginia Tech	Hampton, VA
 83 Thompson, Deonte 9 Tucker, Justin 93 Tyson, DeAngelo 91 Upshaw, Courtney 63 Williams, Bobbie 	WR/RS K DE OLB G	6-0 6-0 6-2 6-2 6-4	203 180 310 272 345	2/14/89 11/21/89 4/12/89 12/13/89 9/25/76	R R R 13	Florida Texas Georgia Alabama Arkansas	Belle Glades, FL Austin, TX Statesboro, GA Eufaula, AL Jefferson, TX
29 Williams, Cary15 Williams, LaQuan73 Yanda, Marshal	CB	6-1	190	12/23/84	5	Washburn	Hollywood, FL
	WR	6-0	195	6/27/88	2	Maryland	Baltimore, MD
	G/T	6-3	315	9/15/84	6	Iowa	Anamosa, IA
Practice Squad38Brown, Omar42Carr, Nigel69Cornell, Jack10Dixon, Dennis54Hamilton, Adrian94Kindle, Sergio	S LB G/T QB LB OLB	5-11 6-2 6-6 6-3 6-3 6-3 6-3	195 247 320 209 251 250	6/6/88 1/22/90 6/4/89 1/11/85 11/29/87 9/20/87	R R 4 R 2	Marshall Alabama State Illinois Oregon Prairie View A&M Texas	Moncks Corner, SC Jacksonville, FL Quincy, IL San Leandro, CA Dallas, TX Dallas, TX
60 MCClain, Antoine 48 Silvestro, Alex Physically Unable to Perform (PUP)	G TE	6-5 6-3	336 260	12/6/89 11/15/88	R 1	Clemson Rutgers	Anniston, AL Gibbstown, NJ
16 Reed, David (knee)	WR/RS	6-0	190	3/22/87	3	Utah	New Britain, CT
Injured Reserve - Designated for Return 52 Lewis, Ray (triceps) Injured Reserve	ILB	6-1	240	5/15/75	17	Miami	Lakeland, FL
28 Berry, Damien (neck/shoulder)	RB	5-10	223	10/21/88	1	Miami	Belle Glade, FL
34 Rainey, Bobby (knee)47 Brown, Ricky (head)	RB	5-8	212	10/16/87	R	Western Kentucky	Griffin, GA
	LB	6-2	235	12/27/83	7	Boston College	Cincinnati, OH
26 Cook, Emanuel (leg)	S	5-10	200	1/20/88	3	South Carolina	Riviera Beach, FL
58 McAdoo, Michael (Achilles)98 McBean, Ryan (ankle)	OLB	6-7	245	7/9/90	2	North Carolina	Antioch, TN
	DT	6-5	305	4/23/84	5	Oklahoma State	Euless, TX
 Streeter, Tommy (foot) Thompson, Christian (knee) 	WR	6-5	220	10/7/89	R	Miami	Miami, FL
	S	6-0	211	6/14/90	R	South Carolina St.	North Lauderdale, FL
21 Webb, Lardarius (knee)	CB/RS	5-10	182	10/12/85	4	Nicholls State	Opelika, AL

NUMERICAL ROSTER

Updated Nov. 20, 2012

				/A \\ V/						2012	Games	
No. 2 4 5 9	Name Tyrod Taylor Sam Koch Joe Flacco Justin Tucker	Pos. QB P QB K	Ht. 6-1 6-6 6-0	Wt. 215 218 245 180	Birthdate 8/3/89 8/13/82 1/16/85 11/21/89	Exp. 2 7 5 R	College Virginia Tech Nebraska Delaware Texas	How Acq. D6 '11 D6a '06 D1 '08 FA '12	P 5 10 10 10	0 0 10 0	5 0 0 0	INA 0 0 0 0
12	Jacoby Jones	WR/RS	6-2	220	7/11/84	6	Lane	FA '12	10	2	0	0
15 17 20 22 23	LaQuan Williams Tandon Doss Ed Reed Jimmy Smith Chykie Brown	WR WR S CB CB	6-0 6-2 5-11 6-2 5-11	195 207 205 205 190	6/27/88 9/22/89 9/11/78 7/26/88 12/26/86	2 2 11 2 2	Maryland Indiana Miami Colorado Texas	FA '11 D4 '11 D1 '02 D1 '11 D5a '11	6 10 10 8 10	0 0 10 2 0	0 0 1 0	4 0 0 1 0
24 25 27 29 30	Corey Graham Asa Jackson Ray Rice Cary Williams Bernard Pierce	CB CB/RS RB CB RB	6-0 5-10 5-8 6-1 6-0	196 190 212 190 218	7/25/85 12/2/89 1/22/87 12/23/84 5/10/90	6 R 5 5 R	New Hampshire Cal Poly Rutgers Washburn Temple	UFA (CHI) '12 D5 '12 D2 '08 FA '09 D3 '12	10 0 10 10 10	2 0 10 10 0	0 0 0 0	0 10 0 0 0
31 32 35 37 39	Bernard Pollard James Ihedigbo Anthony Allen Sean Considine Chris Johnson	S S RB S CB	6-1 6-1 6-0 6-1	225 214 223 212 200	12/23/84 12/3/83 8/6/88 12/17/82 9/25/79	7 6 2 8 9	Purdue Massachusetts Georgia Tech Iowa Louisville	UFA (HOU) '11 FA '12 D7 '11 UFA (ARI) '12 FA '12	10 10 10 10 1	10 0 0 0	0 0 0 0	0 0 0 0
41 44 46 50 51	Anthony Levine Vonta Leach Morgan Cox Albert McClellan Brendon Ayanbadejo	DB FB LS LB LB	5-11 6-0 6-4 6-2 6-1	203 260 241 245 225	3/27/87 11/6/81 4/26/86 6/4/86 9/6/76	1 9 3 2 10	Tennessee State East Carolina Tennessee Marshall UCLA	FA '12 UFA (HOU) '11 FA '10 FA '10 UFA (CHI) '08	1 10 10 10 10	0 7 0 9 0	0 0 0 0	0 0 0 0
53 55 56 59 62	Jameel McClain Terrell Suggs Josh Bynes Dannell Ellerbe Terrence Cody	ILB OLB LB ILB NT	6-1 6-3 6-1 6-1 6-4	245 260 240 240 341	7/25/85 10/11/82 8/24/89 11/29/85 6/28/88	5 10 1 4 3	Syracuse Arizona State Auburn Georgia Alabama	FA '08 D1a '03 FA '11 FA '09 D2b '10	10 4 4 10 9	10 4 0 4 1	0 0 0 0	0 0 0 0 1
63 66 70 72 73	Bobbie Williams Gino Gradkowski Ramon Harewood Kelechi Osemele Marshal Yanda	G G/C G/T G/T G/T	6-4 6-3 6-6 6-5 6-3	345 300 334 335 315	9/25/76 11/5/88 2/3/87 6/24/89 9/15/84	13 R 3 R 6	Arkansas Delaware Morehouse Iowa State Iowa	FA '12 D4a '12 D6 '10 D2b '12 D3b '07	9 10 5 10 10	4 0 5 10 10	0 0 0 0	1 0 5 0 0
74 76 77 78 81	Michael Oher Jah Reid Matt Birk Bryant McKinnie Anquan Boldin	T G/T C T WR	6-4 6-7 6-4 6-8 6-1	315 340 310 354 220	5/28/86 7/21/88 7/23/76 9/23/79 10/3/80	4 2 15 11 10	Mississippi Central Florida Harvard Miami Florida State	D1 '09 D3 '11 UFA (MIN) '09 FA '11 TR (ARI) '10	10 3 10 10 10	10 1 10 0 10	0 0 0 0	0 7 0 0 0
82 83 84 86 88	Torrey Smith Deonte Thompson Ed Dickson Billy Bajema Dennis Pitta	WR WR/RS TE TE TE	6-0 6-0 6-4 6-4 6-4	205 203 255 259 245	1/26/89 2/14/89 7/25/87 10/31/82 6/29/85	2 R 3 8 3	Maryland Florida Oregon Oklahoma State BYU	D2 '11 FA '12 D3 '10 UFA (STL) '12 D4 '10	10 5 10 2 10	10 0 8 0 3	0 0 0 0	0 5 0 8 0
90 91 92 93 95	Pernell McPhee Courtney Upshaw Haloti Ngata DeAngelo Tyson Bryan Hall	DE OLB DT DE DT	6-3 6-2 6-4 6-2 6-0	280 272 340 310 291	12/17/88 12/13/89 1/21/84 4/12/89 9/12/88	2 R 7 R 1	Mississippi State Alabama Oregon Georgia Arkansas State	D5b '11 D2a '12 D1 '06 D7 '12 FA '11	7 10 9 4 3	6 5 9 1 0	0 0 1 0 0	3 0 0 6 7
96 97 99	Ma'ake Kemoeatu Arthur Jones Paul Kruger	NT DE OLB	6-5 6-3 6-4	345 315 270	1/10/79 6/3/86 2/15/86	10 3 4	Utah Syracuse Utah	FA '12 D5b '10 D2 '09	9 10 9	9 4 2	0 0 0	1 0 1
Pract 10 38 42 48 54 60 69 94	ice Squad Dennis Dixon Omar Brown Nigel Carr Alex Silvestro Adrian Hamilton Antoine McClain Jack Cornell Sergio Kindle	QB S LB TE LB G G/T OLB	6-3 5-11 6-2 6-3 6-3 6-5 6-6 6-3	209 195 247 260 251 336 320 250	1/11/85 6/6/88 1/22/90 11/15/88 11/29/87 12/6/89 6/4/89 9/20/87	4 R 1 R R 2	Oregon Marshall Alabama State Rutgers Prairie View A&M Clemson Illinois Texas	FA '12 FA '12 FA '12 FA '12 FA '12 FA '12 FA '12 FA '12 D2a '10	0 0 0 0 0 0 0 1	0 0 0 0 0 0 0	0 0 0 0 0 0 0	0 0 0 0 0 0 5
Physi	cally Unable to Perform (PUP)											
16 Injure 52	David Reed (knee) ed Reserve - Designated for Return Ray Lewis (triceps)	WR/RS	6-0 6-1	190 240	3/22/87 5/15/75	3 17	Utah Miami	D5a '10 D1b '96	0 6	0 6	0	0 0
Injura 11 26 28 33 34 47 58 98	d Reserve Tommy Streeter (foot) Lardarius Webb (knee) Emanuel Cook (leg) Damien Berry (neck/shoulder) Christian Thompson (knee) Bobby Rainey (knee) Ricky Brown (head) Michael McAdoo (Achilles) Ryan McBean (ankle)	WR CB/RS S RB S RB LB OLB DT	6-5 5-10 5-10 5-10 6-0 5-8 6-2 6-7 6-5	220 182 200 223 211 212 235 245 305	10/7/89 10/12/85 1/20/88 10/21/88 6/14/90 10/16/87 12/27/83 7/9/90 4/23/84	R 4 3 1 R 7 2 5	Miami Nicholls State South Carolina Miami South Carolina St. Western Kentucky Boston College North Carolina Oklahoma State	D6 '12 D3 '09 FA '11 FA '11 D4b '12 FA '12 FA '12 FA '12 FA '11 FA '12	0 6 0 7 0 0 0 0	0 6 0 0 0 0 0 0 0	0 0 0 0 0 0 0 0 0	0 0 0 2 3 0 0 0

POSITIONAL ROSTER

Updated Nov. 20, 2012

- -

.

QUARTERBACKS

2	lyrod laylor	·	·	•	·	·	•	•	·	•	·	•	•	·	·	·	•	·	•	·	•	•	·	·	QB
5	Joe Flacco																								QB

._ .

_

WIDE RECEIVERS

12	Jacoby Jones
15	LaQuan Williams WR
17	Tandon Doss
81	Anquan Boldin WR
82	Torrey Smith
83	Deonte Thompson WR/RS

RUNNING BACKS

27	Ray Rice RB
	Bernard Pierce RB
35	Anthony Allen
44	Vonta Leach

TIGHT ENDS

84	Ed DicksonTE
86	Billy Bajema TE
88	Dennis Pitta TE

OFFENSIVE LINE

63	Bobbie Williams
66	Gino Gradkowski G/C
70	Ramon Harewood G/T
72	Kelechi Osemele
73	Marshal Yanda G/T
74	Michael Oher T
76	Jah Reid
77	Matt Birk
78	Bryant McKinnie

SECONDARY

20	Ed Reed
22	Jimmy Smith
23	Chykie Brown CB
24	Corey Graham CB
25	Asa Jackson CB/RS
29	Cary Williams CB
31	Bernard PollardS
32	James IhedigboS
37	Sean Considine S
39	Chris Johnson CB
41	Anthony Levine DB

LINEBACKERS

51 Brendon Ayanbadejo	
53 Jameel McClain	ILB
55 Terrell Suggs	OLB
56 Josh Bynes	LB
59 Dannell Ellerbe	ILB
91 Courtney Upshaw	OLB
99 Paul Kruger	OLB

DEFENSIVE LINE

62	Terrence CodyN1
90	Pernell McPhee DE
92	Haloti Ngata DT
93	DeAngelo Tyson DE
95	Bryan Hall DT
96	Ma'ake KemoeatuNT
97	Arthur Jones DE

SPECIALISTS

4	Sam Koch	Ρ
9	Justin Tucker	Κ
16	Morgan Cox	LS

PRACTICE SQUAD

10	Dennis Dixon QB
38	Omar Brown
42	Nigel Carr LB
48	Alex Silvestro
54	Adrian Hamilton LB
60	Antoine McClain G
69	Jack Cornell
94	Sergio Kindle OLB

PHYSICALLY UNABLE TO PERFORM (PUP)

16 David Reed (knee) WR/RS

RESERVE/INJURED - DESIGNATED FOR RETURN

52 Ray Lewis (triceps) ILB

RESERVE/INJURED

- 11 Tommy Streeter (foot) WR
- 21 Lardarius Webb (knee)..... CB/RS
- 26 Emanuel Cook (leg) S
- 28 Damien Berry (neck/shoulder) RB
- 33 Christian Thompson (knee) S
- 34 Bobby Rainey (knee) RB
- 47 Ricky Brown (head) LB
- 58 Michael McAdoo (Achilles) OLB
- 98 Ryan McBean (ankle) DT

2012 COACHING STAFF

John Harbaugh Head Coach
Jerry Rosburg Assistant Head Coach/Special Teams Coordinator
Cam Cameron Offensive Coordinator
Dean Pees Defensive Coordinator
Teryl Austin
Juney BarnettAssistant Strength and Conditioning
Clarence Brooks Defensive Line
Jason Brooks Offensive Quality Control
Randy Brown
Jim CaldwellQuarterbacks
Wade Harman

Chris HewittAssistant Special Teams
Jim Hostler Wide Receivers
Don MartindaleInside Linebackers
Andy Moeller Offensive Line
Ted Monachino
Wilbert Montgomery Running Backs
Bob Rogucki Strength and Conditioning
Craig Ver Steeg Senior Offensive Assistant
Todd Washington Assistant Offensive Line
Matt Weiss Defensive Quality Control

DEPTH CHART

		Last updated Nov. 20 by Ravens PR staff.						
OFFE	NSE_							
WR	82	Torrey Smith (10/10)	12	Jacoby Jones (10/2)	<u>83</u>	Deonte Thompson (5/0)		
WR	81	Anquan Boldin (10/10)	17	Tandon Doss (10/0)	15	LaQuan Williams (6/0)		
LT	74	Michael Oher (10/10)	78	Bryant McKinnie (10/0)				
LG	63	Bobbie Williams (9/4)*	76	Jah Reid (3/1)	70	Ramon Harewood (5/5)		
С	77	Matt Birk (10/10)	<u>66</u>	<u>Gino Gradkowski (10/0)</u>				
RG	73	Marshal Yanda (10/10)	76	Jah Reid (3/1)				
RT	<u>72</u>	<u>Kelechi Osemele (10/10)</u>	76	Jah Reid (3/1)				
TE	84	Ed Dickson (10/8)	88	Dennis Pitta (10/3)	86	Billy Bajema (2/0)		
QB	5	Joe Flacco (10/10)	2	Tyrod Taylor (5/0)				
FB	44	Vonta Leach (10/7)						
RB	27	Ray Rice (10/10)	<u>30</u>	Bernard Pierce (10/0)	35	Anthony Allen (10/0)		

DEFENSE_

DT	92	Haloti Ngata (9/9)	<u>95</u>	<u>Bryan Hall (3/0)</u>		
NT	96	Ma'ake Kemoeatu (9/9)	62	Terrence Cody (9/1)*		
DE	90	Pernell McPhee (7/6)*	97	Arthur Jones (10/4)	<u>93</u>	DeAngelo Tyson (4/1)
Rush	55	Terrell Suggs (4/4)	<u>91</u>	Courtney Upshaw (10/5)		
Will	59	Dannell Ellerbe (10/4)	51	Brendon Ayanbadejo (10/0)		
Mike	53	Jameel McClain (10/10)	<u>56</u>	Josh Bynes (4/0)		
Sam	50	Albert McClellan (10/9)	99	Paul Kruger (9/2)		
LCB	24	Corey Graham (10/2)	39	Chris Johnson (1/0)	22	Jimmy Smith (8/2)*
SS	31	Bernard Pollard (10/10)	32	James Ihedigbo (10/0)		
FS	20	Ed Reed (10/10)	37	Sean Considine (10/0)	<u>41</u>	Anthony Levine (1/0)
RCB	29	Cary Williams (10/10)	23	Chykie Brown (10/0)	25	Asa Jackson (0/0)

SPECIAL TEAMS

Ρ	4	Sam Koch (10/0)						
К	<u>9</u>	Justin Tucker (10/0)						
н	4	Sam Koch (10/0)						
LS	46	Morgan Cox (10/0)						
KOR	12	Jacoby Jones (10/2)	<u>83</u>	Deonte Thompson (5/0)	<u>25</u>	Asa Jackson (0/0)	35	Anthony Allen (10/0)
PR	12	Jacoby Jones (10/2)	20	Ed Reed (10/10)	<u>25</u>	<u>Asa Jackson (0/0)</u>		

(2012 Games Played/Games Started)

Rookie and 1st-Year Players Underlined

* Injured

PRONUNCIATION GUIDE

Brendon Ayanbadejo (EYE-on-bah-day-joe); Billy Bajema (bah-juh-MUH); Chykie Brown (SHOCK-ee); Dannell Ellerbe (duh-NELL ELL-er-bee); James Ihedigbo (ee-HEAD-ee-bo); Asa Jackson (ACE-uh); Ma'ake Kemoeatu (mah-AH-kay key-moy-AH-too); Sam Koch (Cook); Vonta Leach (von-TAY); Michael McAdoo (MACK-ahdoo); Pernell McPhee (purr-NELL); Haloti Ngata (ha-LOW-tee NAH-tah); Michael Oher (Oar); Kelechi Osemele (kah-LETCH-ee oh-SEH-muh-lee); Dennis Pitta (PITuh); Deonte Thompson (dee-ON-tay); Lardarius Webb (lahr-DARE-ee-us); Marshal Yanda (YAWN-da) COACHES: Ted Monachino (mah-nah-KEY-no); Bob Rogucki (ruh-GUS-key); Craig Ver Steeg (ver-STEGG)

PARTICIPATION CHART

REGULAR SEASON TOTALS

b b<																6			RE	GULAR TOTA		N
Alleb, Arboly K <	Player	9/10 vs. Cin.	9/16 at Phi.	9/23 vs. NE	9/27 vs. Cle.	10/7 at KC	10/14 vs. Dal.	10/21 at Hou.	11/4 at Cle.	11/11 vs. Oak.	11/18 at Pit.	11/25 at SD	12/2 vs. Pit.	12/9 at Was.	12/16 vs. Den.	12/23 vs. NYG	12/30 at Cin.		GAMES PLAYED	GAMES STARTED	DID NOT PLAY	INACTIVE
Bayen, Daine Ne. Ne. Ne. Ne. <th< td=""><td>, ,</td><td></td><td>х</td><td>х</td><td></td><td></td><td></td><td>Х</td><td>Х</td><td></td><td></td><td></td><td></td><td></td><td></td><td></td><td></td><td></td><td>10</td><td>0</td><td>0</td><td></td></th<>	, ,		х	х				Х	Х										10	0	0	
Beiny, Damin B.									х													
Birk, Marcia C C C C C C C C C C D <thd< th=""> D <thd< th=""> <thd< td=""><td>•</td><td></td><td></td><td></td><td></td><td></td><td></td><td></td><td></td><td></td><td></td><td></td><td></td><td></td><td></td><td></td><td></td><td> </td><td></td><td>-</td><td></td><td></td></thd<></thd<></thd<>	•																	 		-		
Boldin Wale Wale Wale Wale <t< td=""><td></td><td>_</td><td></td><td></td><td></td><td></td><td></td><td></td><td></td><td></td><td></td><td></td><td></td><td></td><td></td><td></td><td></td><td></td><td>-</td><td>-</td><td></td><td></td></t<>		_																	-	-		
Beom Beom <th< td=""><td></td><td></td><td></td><td>-</td><td></td><td></td><td></td><td>-</td><td></td><td></td><td></td><td></td><td></td><td></td><td></td><td></td><td></td><td></td><td></td><td></td><td></td><td></td></th<>				-				-														
Brown, Ricky M M M M N <t< td=""><td>Brown, Chykie</td><td>Х</td><td></td><td>х</td><td>х</td><td>Х</td><td></td><td>Х</td><td>х</td><td></td><td></td><td></td><td></td><td></td><td></td><td></td><td></td><td></td><td>10</td><td>0</td><td>0</td><td>0</td></t<>	Brown, Chykie	Х		х	х	Х		Х	х										10	0	0	0
Byner, John PS PS PS PS N K																		 				
Curr, Nagel Nue Nue Nue Nue																		 				
Cody, Terrere X <																						
Cook, Franzel R <		Х																	-			
Connell, Jack PS	Considine, Sean	<u> </u>																				
Cox, Morgan X X X <thx< td=""><td></td><td>_</td><td></td><td></td><td></td><td></td><td></td><td></td><td></td><td></td><td></td><td></td><td></td><td></td><td></td><td></td><td></td><td></td><td></td><td></td><td></td><td></td></thx<>		_																				
Dickon, fer N <th< td=""><td></td><td></td><td></td><td></td><td></td><td></td><td></td><td></td><td></td><td></td><td></td><td></td><td></td><td></td><td></td><td></td><td></td><td> </td><td></td><td></td><td></td><td></td></th<>																		 				
Doton, Dennis PS	-																					
Elerbe, Dannell X <thx< th=""> X X</thx<>		PS																				
Ifacco, low GB	Doss, Tandon	Х	Х	х	х	Х	Х	Х	х	Х	Х								10	0	0	
Gradewick, Cino X <thx< th=""> X X</thx<>	,	-			Х								-			-	-	 			-	
Graham, Correy X <thx< th=""> X X <</thx<>	,								QB V													
Holl, Bryan NA NA NA NA NA X NA X NA X NA X NA NA NA NA <th< td=""><td></td><td></td><td></td><td></td><td></td><td></td><td></td><td></td><td>X</td><td></td><td></td><td></td><td></td><td></td><td></td><td></td><td></td><td> </td><td></td><td></td><td></td><td></td></th<>									X									 				
Harewood, Ramon LG LG LG LG M NA NA <td></td> <td></td> <td></td> <td></td> <td>INA</td> <td></td>					INA																	
IndedBo,James X <			PS	PS		PS	PS	PS	PS	PS	PS								0	0	0	
jackon, Asa MA NA		LG							INA													
Johnson, Chris NOR	-												-			-	-					
jones, Jachy K X X X N DE X <																						
Jones, Jocky WR WR X																				-		
Kindle, Sergio NA		WR	WR	х	х	х	х	х	х										10	2	0	
Koch, Sam ² X X <t< td=""><td></td><td></td><td></td><td></td><td></td><td></td><td></td><td></td><td></td><td></td><td></td><td></td><td>-</td><td></td><td></td><td></td><td>-</td><td></td><td></td><td></td><td></td><td></td></t<>													-				-					
Kruger, Paul RUSH INA X	-																	 		-		
Leach, Yonta X X FB																						
Lewine, Anthony PS PS PS PS PS PS PS N	-	X																				
Mabin, Jordan NOR <		PS	PS		PS															0	0	
McAdoo, Michael IR IR </td <td></td>																						
McBean, Ryan IR																		 				
McClain, Antoine PS PS<																						
McClain, Jameel WILL X		_																				
McKinne, Bryant X					WILL	WILL			MIKE	MIKE									10	10	0	
McPhee, Pernell DT DE DE </td <td></td> <td>SAM</td> <td>SAM</td> <td></td> <td>SAM</td> <td></td> <td></td> <td>SAM</td> <td>х</td> <td></td> <td>SAM</td> <td></td>		SAM	SAM		SAM			SAM	х		SAM											
Ngata, Haloti DT					X				х													
Oher, Michael LT LT <td></td> <td>6</td> <td>0</td> <td>3</td>																				6	0	3
Osemele, Kelechi RT																				10	0	0
Pitta, Dennis TE TE X TE X					RT				RT													
Pollard, Bernard SS		_																				
Rainey, Bobby PS PS PS PS PS PS PS PS PS PN INA INA INA IR INA IR INA INA IR INA INA INA IR INA INA </td <td></td> <td> </td> <td></td> <td></td> <td></td> <td></td>																		 				
Reed, David PUP																						
Reed, Ed FS																					-	
Rice, Ray RB	Reed, Ed	FS	FS	FS	FS	FS	FS	FS	FS	FS	FS								10	10	0	
Silvestro, Alex NOR																						
Smith, Jimmy X <t< td=""><td></td><td></td><td></td><td></td><td></td><td></td><td></td><td></td><td></td><td></td><td></td><td></td><td>-</td><td></td><td></td><td>-</td><td>-</td><td></td><td></td><td></td><td></td><td></td></t<>													-			-	-					
Smith, Torrey WR																						
Suggs, Terrell PUP																						
Taylor, Tyrod X DNP DNP X X DNP NX X DNP X X Z DNP Z <td>Streeter, Tommy</td> <td>IR</td> <td></td> <td></td> <td></td> <td></td> <td></td> <td></td> <td></td> <td>0</td> <td>0</td> <td>0</td> <td>0</td>	Streeter, Tommy	IR	IR	IR	IR	IR	IR	IR	IR	IR	IR								0	0	0	0
X X		PUP							RUSH				-				-					
X X		X							X													
X X									X													
Tyson, DeAngelo INA																						
Webb, Lardarius LCB LCB LCB LCB LCB LCB LCB LCB IR		-																				6
Williams, Bobbie X X X X X LG LG LG INA INA INA INA INA INA INA INA INA X X X LG LG LG INA X																						
Williams, Cary RCB					LCB																	
Williams, LaQuan INA INA INA X X X X X X X X A A A A A A A A A A A					X RCP																	
									Х													
		_							RG													

X=substituted; IR=injured reserve; PUP=physically unable to perform; NOR=not on roster; PS=practice squad; PSIL=Practice Squad Injured List; SUS=suspended

						OFFENSE	ISE						
GAME		WR	5	LG	ပ	BG	RT	ΞE	WR	QB	BB	8	OTHER
09/10/12	09/10/12 Cincinnati	Boldin	Oher	Harewood	Birk	Yanda	Osemele	Pitta	Smith	Flacco	Rice	n/a	J. Jones -WR
09/16/12	at Philadelphia	Boldin	Oher	Harewood	Birk	Yanda	Osemele	Pitta	Smith	Flacco	Rice	n/a	J. Jones -WR
09/23/12	New England	Boldin	Oher	Harewood	Birk	Yanda	Osemele	Dickson	Smith	Flacco	Rice	Leach r	n/a
09/27/12	Cleveland	Boldin	Oher	Harewood	Birk	Yanda	Osemele	Pitta	Smith	Flacco	Rice	n/a	Dickson -TE
10/07/12	at Kansas City	Boldin	Oher	Harewood	Birk	Yanda	Osemele	Dickson	Smith	Flacco	Rice	Leach n/a	n/a
10/14/12	Dallas	Boldin	Oher	B. Williams	Birk	Yanda	Osemele	Dickson	Smith	Flacco	Rice	Leach	n/a
10/21/12	at Houston	Boldin	Oher	B. Williams	Birk	Yanda	Osemele	Dickson	Smith	Flacco	Rice	Leach	n/a
11/04/12	at Cleveland	Boldin	Oher	B. Williams	Birk	Yanda	Osemele	Dickson	Smith	Flacco	Rice	Leach	n/a
11/11/12	Oakland	Boldin	Oher	B. Williams	Birk	Yanda	Osemele	Dickson	Smith	Flacco	Rice	Leach	n/a
11/18/12	at Pittsburgh	Boldin	Oher	Reid	Birk	Yanda	Osemele	Dickson	Smith	Flacco	Rice	Leach	n/a
11/25/12	at San Diego												
12/02/12	Pittsburgh												
12/09/12	at Washington												
12/16/12	Denver												
12/23/12	NY Giants												
12/30/12	at Cincinnati												

						DEFENSE	ш						
GAME		DT	DE	NT	SAM	MIKE	WILL	RUSH	RCB	LCB	SS	FS	OTHER
09/10/12	Cincinnati	Ngata	McPhee	Kemoeatu	McClellan	Lewis	McClain	Kruger	C. Williams	Webb	Pollard	Reed	n/a
09/16/12	at Philadelphia	Ngata	McPhee	Kemoeatu	McClellan	Lewis	McClain	Upshaw	C. Williams	Webb	Pollard	Reed	n/a
09/23/12	New England	Ngata	McPhee	Kemoeatu	McClellan	Lewis	McClain	Upshaw	C. Williams	Webb	Pollard	Reed	n/a
09/27/12	Cleveland	Ngata	McPhee	Kemoeatu	McClellan	Lewis	McClain	Upshaw	C. Williams	Webb	Pollard	Reed	n/a
10/07/12	at Kansas City	Ngata	McPhee	Kemoeatu	McClellan	Lewis	McClain	Upshaw	C. Williams	Webb	Pollard	Reed	n/a
10/14/12	Dallas	Ngata	McPhee	Kemoeatu	McClellan	Lewis	McClain	Upshaw	C. Williams	Webb	Pollard	Reed	n/a
10/21/12	at Houston	Ngata	A. Jones	Cody	McClellan	McClain	Ellerbe	Suggs	C. Williams	J. Smith	Pollard	Reed	n/a
11/04/12	at Cleveland	Ngata	A. Jones	Kemoeatu	Kruger	McClain	Ellerbe	Suggs	C. Williams	J. Smith	Pollard	Reed	n/a
11/11/12	Oakland	Tyson	A. Jones	Kemoeatu	McClellan	McClain	Ellerbe	Suggs	C. Williams	Graham Pollard	Pollard	Reed	n/a
11/18/12	at Pittsburgh	Ngata	A. Jones	Kemoeatu	McClellan	McClain	Ellerbe	Suggs	C. Williams	Graham Pollard	Pollard	Reed	n/a
11/25/12	at San Diego												
12/02/12	Pittsburgh												
12/09/12	12/09/12 at Washington												
12/16/12	Denver												
12/23/12	12/23/12 NY Giants												
12/30/12	at Cincinnati												

Bold denotes first NFL start

GAME-BY-GAME STARTERS

2012 TRANSACTIONS

- Jan. 23: Signed RB Damien Berry, WR Rodney Bradley, TE Davon Drew, DT Bryan Hall, WR/RS Phillip Livas, C Cecil Newton and WR Patrick Williams to Reserve/Future contracts.
- Jan. 26: Signed G Howard Barbieri and ILB Cody Glenn to Reserve/ Future contracts.
- March 2: Designated RB Ray Rice as the team's franchise player; Terminated the contracts of CB Chris Carr and WR Lee Evans; Placed RB Ricky Williams on the Reserve/Retired list.
- March 5: Terminated the contract of CB Domonique Foxworth.
- March 15: Signed OLB Chavis Williams.
- March 16: Re-signed unrestricted free agent C Matt Birk.
- March 23: Re-signed unrestricted free agents LB Brendon Ayanbadejo and LB Jameel McClain; Signed unrestricted free agents S Sean Considine and CB Corey Graham.
- April 6: Signed restricted free agent CB Lardarius Webb to a six-year contract.
- April 16: Signed exclusive free agents G/C Justin Boren, LB Josh Bynes, LS Morgan Cox, DB Danny Gorrer and OLB Sergio Kindle.
- April 17: Signed restricted free agent LB Dannell Ellerbe.
- April 20: Signed QB Curtis Painter.
- April 30: Signed LS Patrick Scales.
- May 2: Signed NT Maake Kemoeatu.
- May 7: Signed DT Ryan McBean; Signed restricted free agent CB Cary Williams.
- May 11: Signed rookie free agents FB Jamison Berryhill, QB John Brantley, CB Charles Brown, S Omar Brown, G/T Jack Cornell, FB Chad Diehl, LB Eltoro Freeman, WR Devin Goda, WR Dorian Graham, DE/DT Elliott Henigan, NT Nicholas Jean-Baptiste, NT Ishmaa'ily Kitchen, G Antoine McClain, DE Terrence Moore, RB Brandon Pendergrass, TE Nick Provo, S Cyhl Quarles, RB Bobby Rainey and WR Deonte Thompson
- May 12: Signed rookie free agent OL Addison Lawrence.
- May 15: Waived FB Jamison Berryhill, CB Charles Brown, LB Eltoro Freeman and TE Nick Provo; Signed rookie free agents TE Matt Balasavage, LB Nigel Carr, TE Bruce Figgins, CB Jordan Maybin and QB Chester Stewart.
- May 16: Waived FB Chad Diehl.
- May 17: Waived FB Jamison Berryhill.
- May 29: Waived WR Phillip Livas; Signed rookie free agent K Justin Tucker.
- May 31: Waived RB Brandon Pendergrass.
- June 11: Signed free agent G Bobbie Williams.
- June 12: Waived DE/DT Elliott Henigan; Signed free agent C/G Tony Wragge.
- June 13: Waived WR Rodney Bradley and LB Cody Glenn.
- July 16: Signed franchise player RB Ray Rice to a five-year contract.
- July 23: Waived G Howard Barbieri.
- July 25: Signed free agents LB Darryl Blackstock, LB Ricky Brown and T Cord Howard.
- July 26: Waived FB Jamison Berryhill; Signed free agent WR Logan Payne.
- Aug. 1: Waived QB John Brantley; Signed free agent TE Billy Bajema.

- Aug. 3: Waived G/T Paul Madsen.
- Aug. 4: Signed free agent LB Stevie Baggs.
- Aug. 26: Terminated the contract of vested veteran K Billy Cundiff; Waived TE Davon Drew, WR Devin Goda, OL Addison Lawrence, CB Jordan Mabin, C Cecil Newton, LS Patrick Scales, QB Chester Stewart and WR Patrick Williams.
- Aug. 27: Placed LB Stevie Baggs (leg), LB Darryl Blackstock (leg), S Emanuel Cook (leg) and DT Ryan McBean (ankle) on Injured Reserve; Placed WR/RS David Reed (knee) and OLB Terrell Suggs (Achilles) on Physically Unable to Perform list.
- Aug. 31: Waived RB Anthony Allen, S Omar Brown, LB Josh Bynes, LB Nigel Carr, G/T Jack Cornell, WR Dorian Graham, G/T Cord Howard, NT Nicolas Jean-Baptiste, NT Ishmaa'ily Kitchen, G Antoine McClain, DE Terrence Moore, QB Curtis Painter, WR Logan Payne, S Cyhl Quarles and OLB Chavis Williams; Terminated the contract of vested veteran G Tony Wragge; Placed TE Matt Balasavage (ankle), RB Damien Berry (neck/shoulder), G/C Justin Boren (foot), LB Ricky Brown (head), TE Bruce Figgins (shoulder) and WR Tommy Streeter (foot) on Injured Reserve.
- Sept. 1: Signed RB Anthony Allen, S Omar Brown, LB Josh Bynes, G/T Jack Cornell and G Antoine McClain to the practice squad.
- Sept. 3: Waived DB Danny Gorrer; Signed free agent S James Ihedigbo to the 53-man roster; Signed QB Dennis Dixon, LB Adrian Hamilton and DB Anthony Levine to the practice squad.
- Sept. 4: Waived (injury settlements) LB Stevie Baggs and TE Matt Balasavage.
- Sept. 6: Waived (injury settlement) TE Bruce Figgins.
- Sept. 7: Waived (injury settlements) LB Darryl Blackstock and G/C Justin Boren.
- Sept. 10: Waived RB Bobby Rainey and signed RB Anthony Allen from the practice squad to the 53-man roster.
- Sept. 12: Signed RB Bobby Rainey to the practice squad.
- Oct. 16: Placed CB/RS Lardarius Webb (knee) on Injured Reserve; Signed RB Bobby Rainey from the practice squad to the 53-man roster.
- Oct. 17: Placed LB Ray Lewis (triceps) on Injured Reserve Designated for Return; Signed LB Josh Bynes from the practice squad to the 53man roster; Signed LB Nigel Carr and CB Jordan Mabin to the practice squad.
- Oct. 20: Waived OLB Sergio Kindle; Activated OLB Terrell Suggs from the Physically Unable to Perform list to the 53-man roster.
- Oct. 23: Waived CB Jordan Mabin from the practice squad; Signed OLB Sergio Kindle to the practice squad.
- Nov. 7: Waived QB Dennis Dixon from the practice squad; Signed TE Alex Silvestro to the practice squad.
- Nov. 14: Placed RB Bobby Rainey (knee) on Injured Reserve; Signed free agent CB Chris Johnson to the 53-man roster; Waived S Omar Brown from the practice squad and re-signed QB Dennis Dixon to the practice squad.
- Nov. 17: Placed S Christian Thompson (knee) on Injured Reserve; Signed DB Anthony Levine from the practice squad to the 53-man roster; Re-signed S Omar Brown to the practice squad.

(Bold denotes first time player has joined the Ravens.)

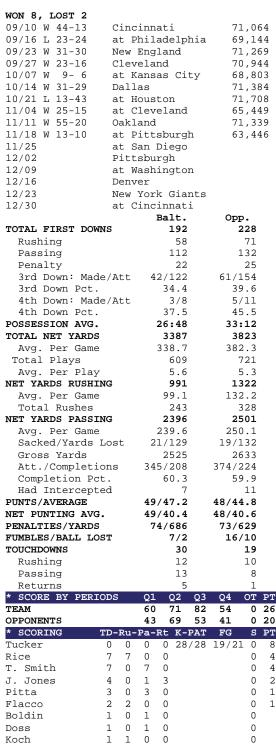
HOW THE RAVENS ARE BUILT

HOW ACQUIRED

RAVENS BY DRAFT ROUND

	HOW ACQUIRED		RAVENSE	BY DRAFT ROU	ND
YEAR	PLAYER	ACQ.	1st ROUND (8)	TEAM	YEAR
1996	LB Ray Lewis [IR - DFR]	D1b	LB Ray Lewis [IR - DFR]	Baltimore	1996 (26th)
2002	S Ed Reed	D1	T Bryant McKinnie	Minnesota	2002 (7th)
2003		D1a	S Ed Reed OLB Terrell Suggs	Baltimore Baltimore	2002 (24th) 2003 (10th)
	OLB Terrell Suggs		DT Haloti Ngata	Baltimore	2005 (10th) 2006 (12th)
2006	P Sam Koch	D6a	QB Joe Flacco	Baltimore	2008 (18th)
	DT Haloti Ngata	D1	T Michael Oher	Baltimore	2009 (23rd)
2007	G/T Marshal Yanda	D3b	CB Jimmy Smith	Baltimore	2010 (27th)
2008	LB Brendon Ayanbadejo	UFA (Chi.)	2nd ROUND (9)		2000
	QB Joe Flacco	D1	G Bobbie Williams WR Anguan Boldin	Philadelphia Arizona	2000 2003
	LB Jameel McClain	RFA	S Bernard Pollard	Kansas City	2005
	RB Ray Rice	D2	RB Ray Rice	Baltimore	2008
2009	C Matt Birk	UFA (Min.)	OLB Paul Kruger	Baltimore	2009
	LB Dannell Ellerbe	RFA	NT Terrence Cody	Baltimore	2010
	OLB Paul Kruger	D2	WR Torrey Smith OLB Courtney Upshaw	Baltimore Baltimore	2011 2012
	T Michael Oher	D1	G/T Kelechi Osemele	Baltimore	2012
	CB/RS Lardarius Webb [IR]	D3	3rd ROUND (6)		
	CB Cary Williams	FA	WR/RS Jacoby Jones	Houston	2007
2010	WR Anquan Boldin	TR (Ari.)	G/T Marshal Yanda	Baltimore	2007
	NT Terrence Cody	D2b	CB/RS Lardarius Webb [IR]	Baltimore	2009
	LS Morgan Cox	RFA	TE Ed Dickson	Baltimore	2010
	TE Ed Dickson T Ramon Harewood	D3 D6	T Jah Reid RB Bernard Pierce	Baltimore Baltimore	2011 2012
	DE Arthur Jones	D5b		Baltimore	2012
	LB Albert McClellan	RFA	4th ROUND (6) S Sean Considine	Philadelphia	2005
	TE Dennis Pitta	D4	DT Ryan McBean [IR]	Pittsburgh	2003
	WR/RS David Reed [PUP]	D5a	TE Dennis Pitta	Baltimore	2010
2011	RB Damien Berry [IR]	RFA	WR Tandon Doss	Baltimore	2011
2011	LB Josh Bynes	RFA	G/C Gino Gradkowski	Baltimore	2012
	CB Chykie Brown	D5a	S Christian Thompson [IR]	Baltimore	2012
	S Emanuel Cook [IR]	FA	5th ROUND (6)	Chieses	2007
	WR Tandon Doss	D4	CB Corey Graham WR/RS David Reed [PUP]	Chicago Baltimore	2007 2010
	FB Vonta Leach	UFA (Hou.)	DE Arthur Jones	Baltimore	2010
	DT Bryan Hall	RFA	CB Chykie Brown	Baltimore	2011
	OLB Michael McAdoo [IR]	RFA	DE Pernell McPhee	Baltimore	2011
	T Bryant McKinnie DE Pernell McPhee	FA D5b	CB/RS Asa Jackson	Baltimore	2012
	S Bernard Pollard	UFA (Hou.)	6th ROUND (5)		
	T Jah Reid	D3	C Matt Birk P Sam Koch	Minnesota Baltimore	1998 2006
	CB Jimmy Smith	D1	T Ramon Harewood	Baltimore	2000
	WR Torrey Smith	D2	QB Tyrod Taylor	Baltimore	2011
	QB Tyrod Taylor	D6	WR Tommy Streeter [IR]	Baltimore	2012
	RB Anthony Allen	D7	7th ROUND (5)		
	WR LaQuan Williams	RFA	CB Chris Johnson	Green Bay	2003
2012	TE Billy Bajema	UFA (STL)	TE Billy Bajema	San Francisco	2005
	LB Ricky Brown [IR]	FA	CB Cary Williams RB Anthony Allen	Tennessee Georgia Tech	2008 2011
	S Sean Considine	UFA (Ari.)	DE DeAngelo Tyson	Baltimore	2012
	G/C Gino Gradkowski	D4a	UNDRAFTED (19)		
	CB Corey Graham	UFA (Chi.)	LB Brendon Ayanbadejo	Atlanta	1999
	S James Ihedigbo CB/RS Asa Jackson	FA D5	NT Ma'ake Kemoeatu	Baltimore	2002
	CB Chris Johnson	FA	FB Vonta Leach	Green Bay	2004
	WR/RS Jacoby Jones	FA	LB Ricky Brown [IR]	Oakland	2006
	NT Ma'ake Kemoeatu	FA	S James Ihedigbo LB Jameel McClain	New York Jets Baltimore	2007 2008
	DB Anthony Levine	FA	S Emanuel Cook [IR]	New York Jets	2009
	DT Ryan McBean [IR]	FA	LB Dannell Ellerbe	Baltimore	2009
	G/T Kelechi Osemele	D2b	LS Morgan Cox	Baltimore	2010
	RB Bernard Pierce	D3	DB Anthony Levine LB Albert McClellan	Green Bay Baltimore	2010 2010
	RB Bobby Rainey [IR] WR Tommy Stractor [IR]	RFA	RB Damien Berry [IR]	Baltimore	2010
	WR Tommy Streeter [IR] S Christian Thompson [IR]	D6 D4b	LB Josh Bynes	Baltimore	2011
	WR Deonte Thompson	RFA	DT Bryan Hall	Baltimore	2011
	K Justin Tucker	RFA	OLB Michael McAdoo [IR]	Baltimore	2011
	DE DeAngelo Tyson	D7	WR LaQuan Williams RB Bobby Rainey [IR]	Baltimore Baltimore	2011 2012
	OLB Courtney Upshaw	D2a	WR Deonte Thompson	Baltimore	2012
	G Bobbie Williams	FA	K Justin Tucker	Baltimore	2012

2012 RAVENS STATISTICS



Leach

TEAM

Pierce

E. Reed

OPPONENTS

Ca. Williams

1 1 0 0

1 0 0

1 1

1 0 0

0 0

1

1

30 12 13 5 28/28 19/21 0 267

19 10 8 1 18/18 24/25 1 206

	* RUSHING			No	р. Y	ds	Δ	va	Long	TD
	Rice		•	164		97		1.3	43	7
	Pierce			42		.79		.3	21	1
	Flacco			17		30		8	16	2
	Leach			- 7		29		1.1	6	1
	Allen			5		13		2.6	7	0
	T. Smith			2		13		5.5	13	0
	Taylor			2		11		5.5	7	0
	Koch			1		7		·.0	, 7t	1
	J. Jones			1		6		5.0	6	0
	Boldin			1		3		3.0	3	0
	Considine			1		3		5.0	3	0
	TEAM			243		91			43	12
	OPPONENTS				, , ; 13			.0	45 31t	
	* RECEIVING				о 13 р. У				Long	
	Boldin			48		27		.1	43	1
	Rice			40		37		9.1 8.4	43	0
	Pitta			38		81).0	43 27	3
	T. Smith			32		555		'.3	52	5 7
	J. Jones			17		157		.1	47	1
	Dickson			14 11		.52		.9	40	0
	Leach					78		'.1	18	0
	Doss			4		86		. 5	39	1
	Pierce					27		0.0	11	0
	D. Thompson			1 208		25 25		5.0 2.1	25	0
	TEAM OPPONENTS				23			8	52 59	13 8
					⊧ ∠o Yo					-
	* INTERCEPTIONS			хо. 4				_	Long	TD
	Ca. Williams			4 3		0 4	22.		63t	1 1
	E. Reed						14. 20.		34t	
	Graham			1	2	20			20	0
	Webb			1		8	8.		8	0
	Kruger			1		0	0.		0	0
	Pollard			1		0	0.		0	0
	TEAM		-	11	16		14.		63t	2
	OPPONENTS		** 3	7		.7	16.		52t	1
	* PUNTING		Yd:						In Lo	
	Koch	49	231		17.2			6	17 58	
	TEAM		231		17.2			6	17 58 17 62	
	OPPONENTS * PUNT RETURNS	48	215 Rei		14.8 C	Yd:		0 vg	Long	
	J. Jones				1	18			_	
			1!					.2.		
	Doss E. Reed			2	0		B 1	4.0		0
				1	1		1	1.0		0
	Webb			1	5		9	9.0		0
	TEAM		19		.7	199		.0.!		
	OPPONENTS		3		7	21:		7.		0
	* KICKOFF RETURNS				Yd			<u> </u>	Long	TD
ma	J. Jones			16	59		37.		108t	2
TS	D. Thompson			15	38		25.		49	0
67 06	Allen			2	3	6	18.		18	0
06	Pitta			1		0	0.		0	0
TS	L. Williams			1	1.0-	5	5.		5	0
85	TEAM			35	102		29.		108t	2
42	OPPONENTS			24	54		22.		41	0
42	* FIELD GOALS		L-19							50+
24	Tucker		0/0		1/4		5/5			4/4
18	TEAM		0/0		4/4		5/5			4/4
12	OPPONENTS		L/1		5/6		9/9			3/4
8	Tucker: (46G, 40G, 3									
6	(28G,26G,39G)(38G)	(510	3,540	3)(430	;)(4	18G,	340	G)(260	З,
6	41N,39G)									
6	OPP: (34G,19G)(23G									
6	(30G,31G)(42G,43G,)(3	3G,	290	3)(3	2G	,28G,2	29G,
6	33G,41G)(32G,47G)(22G))							
6 67										
n /										

2-Pt Conv: Boldin, TEAM 1-2, OPPONENTS 0-1 SACKS: Kruger 4.5, Ngata 4, Ellerbe 3.5, Pollard 2, Ihedigbo 1, Lewis 1, Suggs 1, Ca. Williams 1, McPhee 0.5, Upshaw 0.5, TEAM 19, OPPONENTS 21 FUM/LOST: Flacco 4/1, J. Jones 1/0, Rice 1/0, D. Thompson 1/1

0

0

0

0

* PASSING	Att	Cmp	Yds	Cmp%	Yds/Att	TD	TD%	Int	Int%	Long	Sack/Lost	Rating
Flacco	341	206	2495	60.4	7.32	13	3.8	7	2.1	52	21/ 129	87.1
Taylor	4	2	30	50.0	7.50	0	0.0	0	0.0	25	0/ 0	75.0
TEAM	345	208	2525	60.3	7.32	13	3.8	7	2.0	52	21/ 129	86.9
OPPONENTS	374	224	2633	59.9	7.04	8	2.1	11	2.9	59	19/ 132	76.2

2012 RAVENS DEFENSIVE STATS

			fro	m Press Bo	ox Stats					
Name	Total	Solo	Assists	Sacks	Yds.	INT	Yds.	PD	FF	FR
Pollard, Bernard	74	53	21	2	14	1	0	5	0	0
Ellerbe, Dannell	72	53	19	3.5	21.5	0	0	2	0	0
McClain, Jameel	59	43	16	0	0	0	0	3	0	0
Lewis, Ray	57	44	13	1	0	0	0	1	1	1
Williams, Cary	49	46	3	1	9	4	90	9	0	0
Reed, Ed	40	35	5	0	0	3	44	10	0	2
Upshaw, Courtney	39	24	15	0.5	6	0	0	1	0	2
Ngata, Haloti	37	26	11	4	35	0	0	1	0	0
McClellan, Albert	28	20	8	0	0	0	0	2	0	2
Kruger, Paul	27	21	6	4.5	25.5	1	0	5	1	0
Smith, Jimmy	27	23	4	0	0	0	0	3	0	0
Jones, Arthur	25	12	13	0	0	0	0	0	1	0
Webb, Lardarius	25	24	1	0	0	1	8	6	1	1
Graham, Corey	19	12	7	0	0	1	20	3	0	0
Cody, Terrence	16	9	7	0	0	0	0	0	0	0
McPhee, Pernell	16	14	2	0.5	6	0	0	0	0	0
Kemoeatu, Ma'ake	14	7	7	0	0	0	0	1	0	0
Suggs, Terrell	13	8	5	1	8	0	0	3	0	0
Ihedigbo, James	8	5	3	1	7	0	0	0	0	0
Tyson, DeAngelo	6	2	4	0	0	0	0	2	0	0
Brown, Chykie	3	3	0	0	0	0	0	2	0	0
Hall, Brian	3	1	2	0	0	0	0	0	0	0
Ayanbadejo, Brendon	1	1	0	0	0	0	0	0	0	0
Bynes, Josh	1	1	0	0	0	0	0	0	0	0
Johnson, Chris	1	1	0	0	0	0	0	0	1	0
Kindle, Sergio	1	1	0	0	0	0	0	0	0	0
Totals	661	489	172	19	132	11	162	59	5	8

2012 RAVENS SPECIAL TEAMS STATS

from Press Box Stats

Name	Total	Solo	Assists	FF	FR	Blocked Kicks
Allen, Anthony	10	9	1	0	0	0
Ayanbadejo, Brendon	10	9	1	0	1	0
Brown, Chykie	8	7	1	0	0	0
Graham, Corey	6	6	0	1	0	0
Considine, Sean	5	4	1	0	0	0
McCellan, Albert	5	5	0	0	0	0
Ellerbe, Dannell	3	3	0	1	0	0
Ihedigbo, James	3	3	0	0	0	0
Williams, LaQuan	3	3	0	0	0	0
Bynes, Josh	2	0	2	0	0	0
Dickson, Ed	1	1	0	0	0	0
Koch, Sam	1	1	0	0	0	0
Smith, Jimmy	1	1	0	0	0	0
Tucker, Justin	1	1	0	0	0	0
McClain, Jameel	0	0	0	0	1	0
Totals	59	53	6	2	2	0

Sacks:2by Paul Kruger vs. Oak. (11/11)Fackles For Loss:3by Paul Kruger at KC (10/7)nterceptions:1by six different playersPasses Defensed:3by Corey Graham at Pit. (11/18), Ed Reed at Cle. (11/4) atForced Fumbles:1by five different players		20	12	SINGLE-GAME BESTS
Fackles For Loss:3by Paul Kruger at KC (10/7)Interceptions:1by six different playersPasses Defensed:3by Corey Graham at Pit. (11/18), Ed Reed at Cle. (11/4) atForced Fumbles:1by five different players	Tackles:		14	by Ray Lewis vs. Dal. (10/14) and vs. Cin. (9/10)
nterceptions:1by six different playersPasses Defensed:3by Corey Graham at Pit. (11/18), Ed Reed at Cle. (11/4) atForced Fumbles:1by five different players	Sacks:		2	by Paul Kruger vs. Oak. (11/11)
Passes Defensed:3by Corey Graham at Pit. (11/18), Ed Reed at Cle. (11/4) atForced Fumbles:1by five different players	Tackles For Loss:	Loss:	3	by Paul Kruger at KC (10/7)
Forced Fumbles: 1 by five different players	Interceptions:	IS:	1	by six different players
	Passes Defensed:	nsed:	3	by Corey Graham at Pit. (11/18), Ed Reed at Cle. (11/4) a
	Forced Fumbles:	bles:	1	by five different players
Fumble Recoveries: 1 by five different players	Fumble Recoveries:	overies:	1	by five different players
Special Teams Tackles: 3 by Anthony Allen vs. Oak. (11/11), Corey Graham at Hou	Special Teams Tackl	ns Tackles:	3	by Anthony Allen vs. Oak. (11/11), Corey Graham at Hou